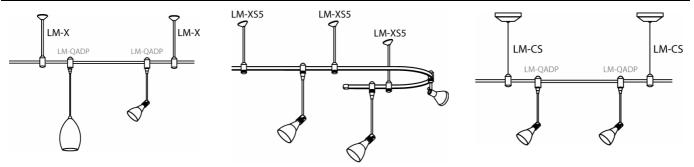


615 South Street Garden City, NY 11530 Tel:516-515-5000 Fax:516-515-5050 www.waclighting.com

CATALOG NUMBER	<u>TYPE</u>
PROJECT	

SOLORAIL™ - COMPONENTS

SUSPENSIONS



Ordering Matrix							
Model	Part Number			Finish			
LM	X (length)	XS (length)	TB (length)	CS (length)	DB	СН	BN

Ordering Example (model number - part number - finish): LM-CS48-CH

Track Suspension Connectors ⊣1%″**⊢** Standard Ceiling Standoff **T-Bar Ceiling Standoff** LM-X3-color LM-TB3-color LM-X4-color XX LM-TB4-color LM-X5-color LM-TB5-color **--** %″ Description Description Rigid suspension support for Solorail™ system. Compatible with Rigid suspension support for Solorail™ system. Used on T-Bar ceiling

plaster, panel, and wood type ceilings. Use two per 4' section of rail and three per 8' section. More supports should be used on installations with complex or frequent curves.

Available in 3", 4 1/2", and 5 3/4" lengths. Two LM-X's can be combined to make a longer drop with the addition of an LM-RI coupler.

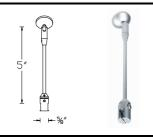
Available in Dark Bronze (DB), Chrome (CH), and Brushed Nickel (BN).

installations where the mounting point will be on the T-Grid itself. Use two per 4' section of rail and three per 8' section. More supports should be used on installations with complex or frequent curves. Available in 3", 4 1/2", and 5 3/4" lengths. Two LM-TB's can be combined to make a longer drop with the addition of the LM-RI coupler.

Available in Dark Bronze (DB), Chrome (CH), and Brushed Nickel (BN).

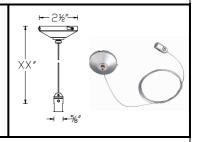
Sloped Ceiling Standoff

LM-XS5-color



Aircraft Cable Standoff

I M-CS48-color LM-CS96-color



Description

Rigid suspension support for Solorail™ system. Used on sloped ceilings. Compatible with plaster, panel, and wood type ceilings. Use two per 4' section of rail and three per 8' section. More supports should be used on installations with complex or frequent curves. Available in a 5 3/4" length. Two LM-XS5's can be combined to make a longer drop with the addition of the LM-RI coupler.

Available in Dark Bronze (DB), Chrome (CH), and Brushed Nickel (BN).

Description

Flexible suspension support for Solorail™ system. Compatible with plaster, panel, and wood type ceilings. Can be used on sloped ceilings. Use two per 4' section of rail and three per 8' section. More supports should be used on installations with complex or frequent curves. Available in 48" and 96" lengths. Can be field shortened without the need for any additional parts.

Available in Dark Bronze (DB), Chrome (CH), and Brushed Nickel (BN).