

The most adjustable power track & lighting system available



iMAGine power track and lighting system.

iMAGine's polished-chrome magnetic power track features a sleek, low profile. With multiple fixture options available, you'll find the adjustable iMAGine system to be the perfect solution for lighting displays, cabinets and more.

Benefits

Magnetic connections allow you to move fixtures as often as you like. And you'll never need to pierce wires to add an LED fixture — so there's no risk of shock, no unsightly pierce markings.



iMAGine®

The most adjustable power track and lighting system available



PRODUCT FEATURES

- Five fixture options
- 1W-3W LED bulbs
- Field-cuttable track 3' + 6' pieces
- Linkable track via back-to-back connector or by linking cords
- Do-it-yourself system plug-and-play type
- 12V DC operation
- Easy adjustability
- Vertical or horizontal mounting
- Great for retrofitting existing shelving systems

APPLICATIONS

- Displays
- Cabinets
- Showcases
- Shelving
- Kiosks
- Above soffit





BENEFITS

Magnetic connections allow you to move fixtures as often as you like. Electric current passes through plates to provide power to fixtures.

Competitors Are No Match! Unlike competing brands, there is never a need to pierce wires when adding LED fixtures.



Other systems require you to pierce the wires. This is difficult to do, poses a threat of shock and leaves unsightly pierce markings.















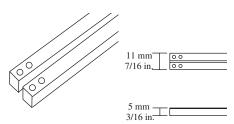




iMAGine® Power Track System

Required Items

Track/Magnetic Power Strip

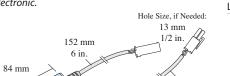


Part No.	Description	Suggested List
L-MAG-TR-1M-CH-1	1m (39") Chrome Track w/12" Power Feed, End Cap	\$64.80
L-MAG-TR-2M-CH-1	2m (72") Chrome Track w/12" Power Feed, End Cap	\$87.60

Straight Power Feed and End Cap are included with each Track/Power Strip.

DC Power Supply - 60W

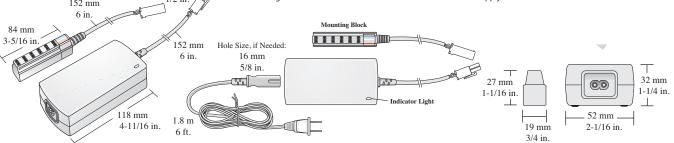
Electronic.



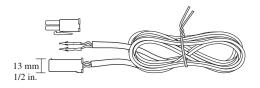
Part#	Description	Suggested List	
L-DC-ELT60-CON-1	60W 12VDC Power Supply w/6 Snap Mounting Block	\$73.80	

Dimmable on trailing edge (12V side).

Mounting Block and Power Cord are included with each Power Supply.



Starter Cord



Part #	Description	Suggested List
L-LED-LINKD-15-1	15cm (6") 12VDC Starter/Link/Extension Cord	\$4.05
L-LED-LINKD-25-1	25cm (10") 12VDC Starter/Link/Extension Cord	\$5.95
L-LED-LINKD-60-1	60cm (24") 12VDC Starter/Link/Extension Cord	\$6.65
L-LED-LINKD-120-1	120cm (48") 12VDC Starter/Link/Extension Cord	\$8.25
L-LED-LINKD-180-1	180cm (72") 12VDC Starter/Link/Extension Cord	\$10.00

13 mm (1/2 in.) Hole Required

Used as a Starter Cord between Track and Power Supply, or connects Magnet Adaptor to Light Strips.

Straight Power Feed w/End Cap

Part #	Description	Suggested List
L-MAG-ECP-PWR-1	12" Straight Track Power Feed, Includes End Cap	\$15.65

Straight Power Feed and End Cap are included with each Track/Power Strip.
Purchase additional Power Feeds and End Caps for each cut of track that is separately powered.



90° Power Feed w/Adjustable End Cap

Part #	Description	Suggested List
L-MAG-ECP-90PWR-1	90 Degree Track Power Feed (for vertical glass cases)	\$20.45

90° Power Feed w/ Adjustable End Cap is required for 5-sided glass case mountings. Purchased separately.



All product dimensions and specifications are subject to change without prior notice.

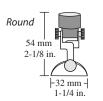


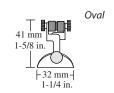
iMAGine® Power Track System



Optional Items

MR Socket Assemblies - LED

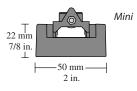




Part #	Description	Suggested List
L-MAG-MRMINI-BL-1	Black Mini MR Socket Fixture, (no bulb)	\$25.50
L-MAG-MROVL-CH-1	Chrome Oval MR Magnet Socket Fixture, (no bulb)	\$25.50
L-MAG-MRRND-CH-1	Chrome Round MR Magnet Socket Fixture, (no bulb)	\$25.50
L-MAG-MRSQ-CH-1	Chrome Square MR Magnet Socket Fixture, (no bulb)	\$25.50

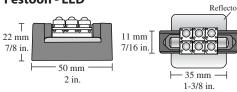
3W LEDMR16 and 1.5W LEDMR11 purchased separately.





restoon - LED	
T magain	_

LED

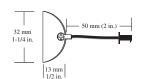


Part #	Description S	Suggested List
L-MAG-FST-CBL-1	1W LED 12VDC Festoon Fixture, 4800K, Bulb Included	\$29.85
L-MAG-FST-WBL-1	1W LED 12VDC Festoon Fixture, 2700K, Bulb Included	\$29.85

25,000 End of Life Hours

Reflector can be removed by sliding out of unit. 1W Festoon is dimmable. 1W Festoon LED bulb included.

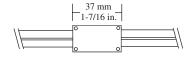
Magnet Adaptor



Part #	Description	Suggested List
L-MAG-ADPAMP-CH-1	Magnet Adapter (for adjustable shelving applications)	\$18.15

Required for adjustable lighted shelving applications (one per Light Fixture). ${\it Must purchase Starter Cord to link Magnet Adaptor to Light Fixture}.$

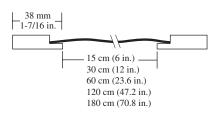
Back-to-Back Track Connector



Part #	Description	Suggested List
L-MAG-BTB-1	Track Back-To-Back Link Connector, Black	\$14.80

Track to Track Link

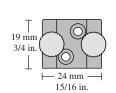
Link to jump from Track to Track

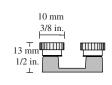


Description	Suggested List
15cm (6") Track Link	\$12.20
25cm (10") Track Link	\$12.45
60cm (24") Track Link	\$13.35
120cm (48") Track Link	\$17.55
180cm (72") Track Link	\$20.30
	15cm (6") Track Link 25cm (10") Track Link 60cm (24") Track Link 120cm (48") Track Link

19 mm (3/4 in.) Hole Required

Center Track Support





Part #	Description	Suggested List
L-MAG-CPPST-1	Track Center Support, Black	\$3.05

Required for Track Power Strips longer than 1 m (39 in.) when mounted in horizontal position to help prevent bowing. Use as many as necessary.







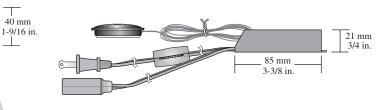
iMAGine® Power Track System

Optional Items

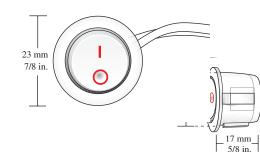
Touch On/Off Switch 54 mm 40 mm 356 mm Female receptacle can accept up to (3) Power Supply plugs (120V ea.)

Part #	Description	Suggested List	
L-TS2-72-1	Touch On/Off w/Cord And Touch Pad. Black.	\$48.45	

On/Off Switch touch pad attaches to surface with adhesive backing. Power Supply plugs into On/Off Switch.



Round Switch - 12V



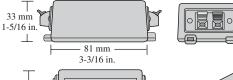
Part #	Description	Suggested List
L-RDSW-1M-BL-1	Black Rocker Switch w/1m (39") Lead, 12VAC/DC	\$16.40
L-RDSW-1M-WH-1	White Rocker Switch w/1m (39") Lead, 12VAC/DC	\$16.40
L-RDSW-2M-BL-1	Black Rocker Switch w/2m (79") Lead, 12VAC/DC	\$18.40
L-RDSW-2M-WH-1	White Rocker Switch w/2m (79") Lead, 12VAC/DC	\$18.40

152 mm Hole Diam. 19 mm 1 m (39 in.) 3/4 in. 2 m (79 in.)

Remote Control LED Dimmer - 12V

w/2 Remote Controls

54 mm 2-1/8 in.

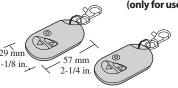


	Part #	Description	Suggested List
	L-LED-DIMRMT-12V8A-1	LED Dedicated Remote Control Dimmer, 12VDC 96V	V \$80.05
_	L-LED-DIMRMT-12V8A-U-1	LED Universal Remote Control Dimmer, 12VDC 96W	\$80.05

Both models of the Remote Control LED Dimmer provide on/off power and dim lights from 1%–100%. The standard Remote Control independently controls one specific Dimmer in a room with other Dimmers. The Universal Remote Control (U) controls multiple Dimmers in a room.

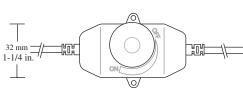
(only for use with festoons)

19mm (¾") Hole Required



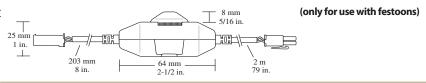
All product dimensions and specifications are subject to change without prior notice.

Manual Rotary Dimmer

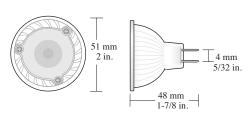


Part #	Description	Suggested List
L-LED-DIMCON-BL-1	LED Black Inline Rotarty Dimmer, 12VDC 48W	\$50.05
L-LED-DIMCON-WH-1	LED White Inline Rotary Dimmer, 12VDC 48W	\$50.05

The Manual Rotary Dimmer provides on/off power and dims lights from 1%-100%.



Replacement Bulb, MR-16 LED - 3W



Part #	Description	Suggested List
L-LB-LEDMR16-3W-CBL-1	3W 4800K MR16, 12VDC, Black	\$51.90
L-LB-LEDMR16-3W-CCH-1	3W 4800K MR16, 12VDC, Chrome	\$51.90
L-LB-LEDMR16-3W-CNI-1	3W 4800K MR16, 12VDC, Nickel	\$51.90
L-LB-LEDMR16-3W-CWH-1	3W 4800K MR16, 12VDC, White	\$51.90
L-LB-LEDMR16-3W-WBL-1	3W 2700K MR16, 12VDC, Black	\$51.90
L-LB-LEDMR16-3W-WCH-1	3W 2700K MR16, 12VDC, Chrome	\$51.90
L-LB-LEDMR16-3W-WNI-1	3W 2700K MR16, 12VDC, Nickel	\$51.90
L-LB-LEDMR16-3W-WWH-1	3W 2700K MR16, 12VDC, White	\$51.90

MR-16 is not dimmable. 30,000 End of Life Hours





Optional Items

Replacement Bulb, MR-11 LED - 1.5W

Part #	Description	Suggested List
L-LB-LEDMR11-1W-W-1	1W 2700K MR11, 12VDC	\$42.80
L-LB-LEDMR11-1W-C-1	1W 4800K MR11, 12VDC	\$42.80

MR-11 is not dimmable.

G4 Base. 30,000 End of Life Hours

