# TOTO®

## TEL3GS/TEL5GS Standard EcoPower® Faucet

To be specified:

- Sensor Faucet
  - Discharge: On-demand; Up to 10 seconds while activated.
    Single Supply TEL3GS10#CP
    - □ Thermal Mixing TEL5GS10#CP
  - Discharge: On-demand; Up to 60 seconds while activated.
    Single Supply TEL3GS60#CP
    - □ Thermal Mixing TEL5GS60#CP

Optional Accessories:

- □ 1.0Gpm Laminar flow nozzle
- □ 4" cc Cover Plate TN71V100S
- □ 8" cc Cover Plate 71244T8CC

Meets the American Disability Act Guidelines and ANSI A117.1 requirements for people with disabilities, and ANSI A112.18.1M as metering / self-closing faucets.

#### NOTE:


Following the Federal mandate for water efficiency outlined in the Environmental Protection Act of 1992, Electronic Faucets can be rated for water consumption based on two standards: flow rate and water consumption

With the "Water Consumption" standard, a faucet must not use more than 0.25 gallons of water per cycle.

The TOTO<sup>®</sup> faucet with a 10 second cycle uses 0.17 gallons of water. This is a 32% below the base line of 0.25 gallons per cycle.

TOTO uses water consumption because it is the most accurate method of measuring water use. This method of measurement can be

incorporated into water usage calculations for various efficiency programs. For more information, please consult www.totousa.com



#### **AUTOMATIC FAUCETS- ECOPOWER® SYSTEM**



Designed for new and retrofit installations, TOTO's new technology of EcoPower generation sensor faucets offer easy installation without the cost and downtime required to install power supplies and wiring for each faucet. A contemporary styled spout provides a cascading flow of water over the users' hands, utilizing less than 0.17 gallons per cycle, while a hydro-powered turbine charges the power supply during usage eliminating the need for battery replacement or consumption of external electrical power for up to 10 years.

### **DURABLE AND SAFE**

In today's facilities, durability and safety are essential. That's why TOTO faucets incorporate several integral features: an anti-scald thermal mixing chamber, waterproof electronic components, vandal proof assembly, a removable strainer to prevent clogging and make cleaning easier, and no touch operation. Mounting brackets with integral strainers and a self-cleaning solenoid valve allow for virtually uninterrupted use in high debris areas.

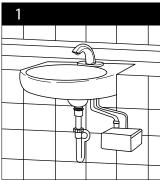
#### THERMOSTATIC MIXER

Unlike a standard mixing tee, TOTO's true thermostatic mixing valve provides an <u>anti-scald feature</u> using a state of the art shape memory alloy (SMA) controller. This mechanism reacts instantaneously to water reaching excessively high temperatures and automatically turns the water off preventing any discharge. Temperature stability is maintained to within  $+/-3^\circ$  F regardless of pressure and temperature fluctuations in the supply lines. Check valves are integrated into the mixer to prevent cross flow of water. The temperature of the water can also be adjusted with an external control knob.

#### **"SMART SENSOR"**

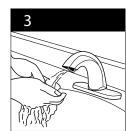
A <u>self-adjusting sensor</u> facilitates installation by preventing the need to make additional manual adjustments to the detection range, depending on the size of the basin the faucet is installed upon. The faucet will also <u>automatically shut off</u> in cases where false detection may occur, preventing water from continuously running.

#### **OPERATING PROCEDURE**





By placing your hands under the faucet, a sensor beam path is broken, causing the water to turn on.



Water flows for as long as you need it while your hands are under the faucet.



After pulling your hands away, the water turns off immediately, saving water.



**SPECIFICATION SHEET** 

## TEL3GS/TEL5GS Standard EcoPower® Faucet

#### **SPECIFICATIONS**

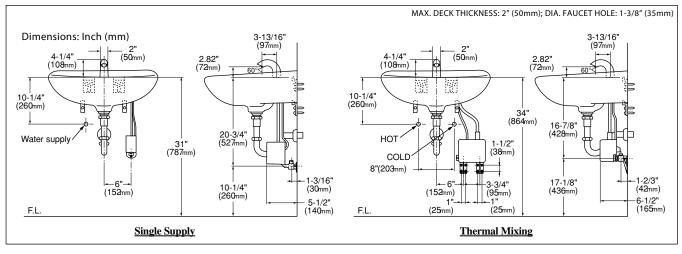
51 ECH IC/(IIOI15	
Product	TEL3GS10#CP - Single Supply, Single Hole - Discharge: On-demand; Up to 10 seconds while activated. TEL5GS10#CP - Thermal Mixing, Single Hole - Discharge: On-demand; Up to 10 seconds while activate TEL3GS60#CP - Single Supply, Single Hole - Discharge: On-demand; Up to 60 seconds while activated. TEL5GS60#CP - Thermal Mixing, Single Hole - Discharge: On-demand; Up to 60 seconds while activated Optional Parts: TN71V100S - 4" cc Cover Plate for 2002 Model; 71244T8CC - 8" cc Cover Plate
Power supply	<b>Hydro-Power Charge.</b> 10 year based on using the faucet 11 times a day for 5 seconds or more ( <i>Backup battery: 4 years at 4,000 cycles per month w/o recharging</i>
Hot/Cold-water supply	Minimum required water pressure: 20PSI Maximum water pressure: 125PSI
Water supply connection	1/2" NPSM
Water consumption	10 Second Faucet: 0.17 gallons (max); 60 Second Faucet: 1.06 gallons (max)
Water saving function	Automatically turns OFF when user removes hands. Maximum continuous run time is 10 or 60 seconds.
Detection time	ON feature: Immediate OFF feature: 1 second delay
Detection range	Factory set from 2 1/4". The faucet automatically sets the detection range according to the size of the basin.
Discharge water temperature control range	Thermal Mixing Faucet: Cold water - 104°F (Max) (When used under standard conditions)
Anti-scald safety feature	Provides the user protection against exposure to excessive water or outlet temperature (Thermal mixing faucet, only) fluctuation resulting from normal variation in inlet water pressure.
Warranty	Limited three (3) years warranty on all component parts. Details available upon request.
Listings	Complies with and exceeds California AB 1953 Vermont S. 152
U.S. Patent No. 4742583, 5758688,	6076550 U.S. Patent Pending No. PCT/JP01/04079, PCT/JP01/04068, 2002-269745, 2002-269746, 2002-264784

### SUGGESTED ENGINEERING SPECIFICATION:

TOTO Model No. \_\_\_\_\_\_Automatic <u>infrared sensor</u> activated faucet. <u>Anti-scald</u>, <u>thermal mixing chamber</u> (thermal faucets only). <u>Automatic sensor adjustment on installation</u>. Maximum discharge 0.17 gallons per 10 second cycle.

<u>Electrical components separated</u> from spout assembly and <u>sealed in</u> <u>waterproof compartments</u>. Single hole faucet with optional 4" cc and 8" cc cover plates. Through the use of TOTO's EcoPower system, using the faucet 11 times a day for 5 seconds or more will fully recharge the faucet.

#### **DIAGRAM:**



TOTO U.S.A., INC. • 1155 Southern Road, Morrow, GA 30260 Tel. (888) 295-8134 • Fax. (800) 699-4889 • www.totousa.com Printed in U.S.A. © TOTO LTD.

TOT

SPECIFICATION SHEET