Carrollton® Close Coupled Toilet, 1.6GPF

FEATURES

- G-Max® flushing system, low consumption (1.6GPF/6.0LPF)
- Traditional close coupled skirted design
- Elongated front bowl and tank set
- Color matched and chrome trip lever
- 12" Unifit rough-in, less supply (included)

MODELS

CST774S

COMPONENTS

- CT774S Elongated Front Bowl
- ST774S Tank and Cover only
- SS154 SoftClose® seat (sold separately)
- SS114 SoftClose® seat (sold separately)
- TSU01W.10 10" Unifit rough-in (sold separately)
- TSU01W.14 14" Unifit rough-in (sold separately)

COLORS/FINISHES

Standard #01 Cotton #03 Bone #11 Colonial White #12 Sedona Beige #51 Ebony





PRODUCT SPECIFICATION

The two-piece G-Max flushing system toilet shall be 1.6GPF/6.0LPF. Toilet shall have high-profile tank, elongated front bowl and color matched/chrome trip lever. Toilet shall be TOTO Model CST774S____.

CODES/STANDARDS

- Meets and exceeds ASME A112.19.2/CSA B45.1
- Certifications: IAPMO(cUPC), State of Massachusetts, City of Los Angeles, and others
- Code compliance: UPC, IPC, NSPC, NPC Canada, and others



Carrollton® Close Coupled Toilet, 1.6GPF

SPECIFICATIONS

Water Use
Flush System
Min. Water Pressure
Water Surface
1.6 GPF/6.0LPF
G-Max®
8 psi (static)
10-3/8" x 8-3/8"

Trap Diameter 2-1/8"

• Rough-in 12" (10" & 14" available)

• Trap Seal 2-1/16"

• Warranty One Year Limited Warranty

Material Vitreous china

CT774S - 84lbs ST774S - 40lbs

Shipping Dimensions CT774S

Shipping Weight

31-1/8"L x 17-1/8"W

x 22-5/8"H

ST774S

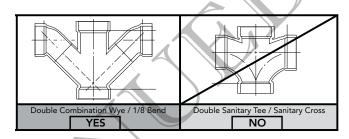
23-5/8"L x 8-7/8"W

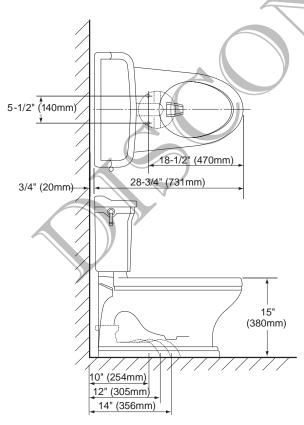
x 16-7/8"H

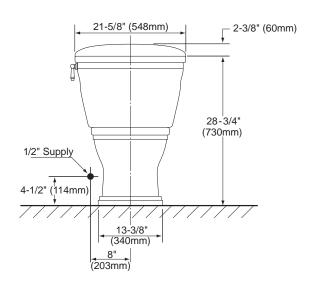
INSTALLATION NOTES

Back-to-Back Toilet Installations:

TOTO recommends the use of a nationally listed, double sanitary tee-wye only, in vertical waste stacks, in accordance with the stipulations noted in the majority of nationally recognized plumbing codes.







TOTO_®

These dimensions and specifications are subject to change without notice