CST423EF(G)

Eco Promenade® Close Coupled Toilet, 1.28GPF

FEATURES

- E-Max® flushing system, low consumption (1.28GPF/4.8LPF)
- Universal Height
- Round bowl
- Optional SanaGloss® ceramic glaze SanaGloss glaze prevents debris, and mold from sticking to ceramic surfaces, leading to fewer chemicals and less water in cleaning.
- Decorative two-piece design with high-profile tank
- Chrome trip lever

MODELS

- CST423EFG
 With SanaGloss ceramic glaze
- CST423EF Less SanaGloss

COMPONENTS

- C423EFG Round bowl with SanaGloss
- C423EF Round bowl less SanaGloss
- ST424E Tank and cover only
- SS113 SoftClose® seat (sold separately)
- SS303 SoftClose® maple seat (sold separately)

COLORS/FINISHES

- Standard
 - #01 Cotton
 - #03 Bone
 - #11 Colonial White
 - #12 Sedona Beige
 - #51 Ebony (not available with SanaGloss)

PRODUCT SPECIFICATION

The two-piece low consumption E-Max flushing system toilet shall be 1.28GPF/4.8LPF. Toilet shall have high-profile tank, round front bowl and chrome trip lever. Toilet model CST423EFG shall have SanaGloss ceramic glaze. Toilet shall be TOTO Model CST423EF______.



SanaGloss



CODES/STANDARDS

- Meets and exceeds ASME A112.19.2/CSA B45.1
- Certifications: IAPMO(cUPC), EPA Watersense, State of Massachusetts, City of Los Angeles, and others
- Code compliance: UPC, IPC, NSPC, NPC Canada, and others
- Legislative compliance: California AB715, California Green Building Code, City of Los Angeles Water Efficiency Ordinance



Eco Promenade® Close Coupled Toilet, 1.28GPF

SPECIFICATIONS

Water Use
 1.28 GPF/4.8LPF

Flush System E-Max
Min. Water Pressure 8 psi (static)
Water Surface 8-7/8" x 6-3/8"

Trap Diameter 2-1/8"
 Rough-in 12"
 Trap Seal 2-1/4"

Warranty
 One Year Limited Warranty

 Material Vitreous china
 Shipping Weight C423EF - 54lbs ST424E - 41.5lbs

Shipping Dimensions C423EF(G)

28"L x 10"W1 x 16-1/4"W2

x 17-1/4"H

ST424E

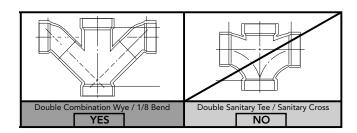
20-1/2"L x 9-1/2"W

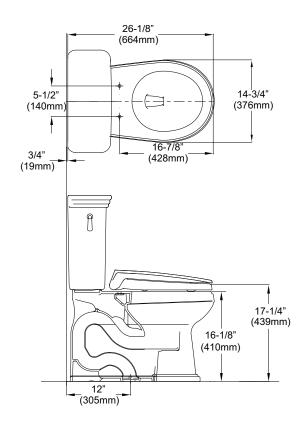
x 21-3/4"H

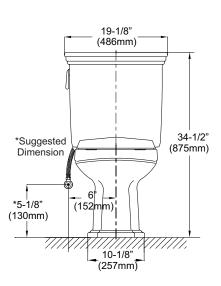
INSTALLATION NOTES

Back-to-Back Toilet Installations:

TOTO recommends the use of a nationally listed, double sanitary tee-wye only, in vertical waste stacks, in accordance with the stipulations noted in the majority of nationally recognized plumbing codes.







TOTO:

These dimensions and specifications are subject to change without notice