TOTO®

ABR782

Clayton[®] 60" x 32" Air Bath[™] Tile-in

FEATURES

- 60" x 32" x 24-7/8"
- 3-sided molded integral flange tub standard
- Luxuriously deep bathing well
- Cast-acrylic construction provides high durability
- Slip-resistant surface
- 1hp ultra-quiet blower
- 300 watt heated air injection system
- Final purge/drying cycle to clean each air jet
- Optional solid brass grab bar with various finishes
- LED lighting
- Multi-functional remote Normal Mode: Fully adjustable massage level for just the right amount of comfort Pulsating Mode: Powerful, penetrating massage Oscillation Mode: Wave-like, soothing massage
- Molded integral flange options available through special order: 0, 1, or 2 flange

MODELS

- ABR782L____3 Acrylic bathtub. Slip-resistant surface. left drain/3 flange
- ABR782R____3 Acrylic bathtub. Slip-resistant surface. right drain/3 flange

COLORS/FINISHES

- Shell Color #01 Cotton #12 Sedona Beige
- Grab Bar #CP Polished Chrome #BN Brushed Nickel #PN Polished Nickel
- Jet Trim Color matched caps

• Flange Three Flanges (Standard) Two Flanges

One Flange No Flange



PRODUCT SPECIFICATION

The TOTO® Clayton® Air Bath[™] Tile-in shall have a 3-sided molded integral flange tub standard and a luxuriously deep bathing well. The Air Bath Tile-in shall have a cast-acrylic construction that provides high durability with a slip-resistant surface. The Air Bath Tile-in shall have a 1hp ultra-quiet blower, a 300 watt heated air injection system and a final purge/ drying cycle to clean each air jet. The Air Bath Tile-in shall have an optional solid brass grab bar with various finishes, LED lighting and a multi-functional remote. Air Bath Tile-in shall be **TOTO Model ABR782____3.**

CODES/STANDARDS

- Meets and exceeds ASME A112.19.7M, CSA B45.10, UL 1795, CSA C22.2 #218.2
- Certifications: IAPMO(cUSPC), Intertek/ETL, State of Massachusetts, City of Los Angeles and others
- Code Compliance: USPC, IPC, NSPC, NPC Canada, and others



Clayton[®] 60" x 32" Air Bath[™] Tile-in

SPECIFICATIONS

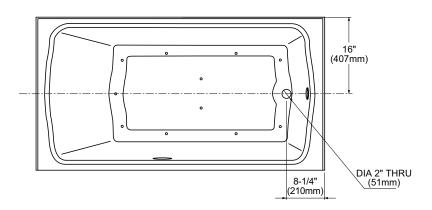
- 60"L x 32"W Size .
 - 20-1/4" Depth 14.1"
- Water Depth

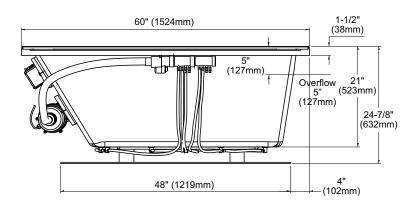
 - Warranty 1 Year Limited Warranty on acrylic tub
 - 1 Year Limited Warranty on
 - components and parts
 - Lucite Cast Acrylic
- Material Electrical Requirements 10 AMP; 120V w/ GFCI
- Shipping Weight 116 lbs.
- 68"L x 39"W x 27"H Shipping Dimensions
- 74 to overflow
- Gallons

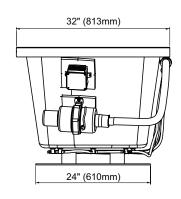
INSTALLATION NOTES

Floor support under bath must provide a minimum of 75 lbs/square foot (366 kg/square meter) loading.

DIMENSIONS







TOTO_®

These dimensions and specifications are subject to change without notice