Lexington (Compact Fluorescent)

1.0

700WSLEX -CF



WALL COLLECTION


GENERAL PRODUCT INFORMATION:



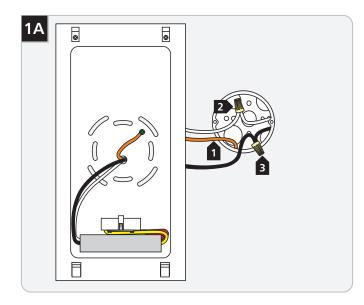
This product is suitable for damp locations.

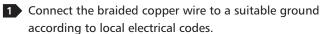
This product can mount to either a 4" square electrical box with round plaster ring or an octagon electrical box.

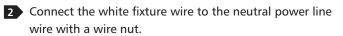
This product is designed to be mounted vertically, as shown.



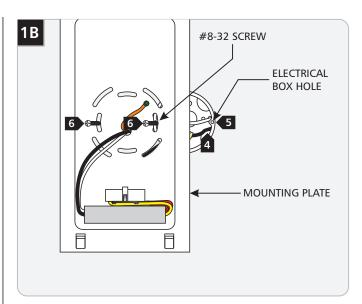
Mount the Sconce





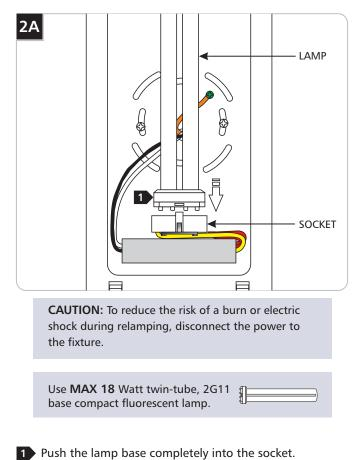


Connect the black fixture wire to the hot power line wire with a wire nut.

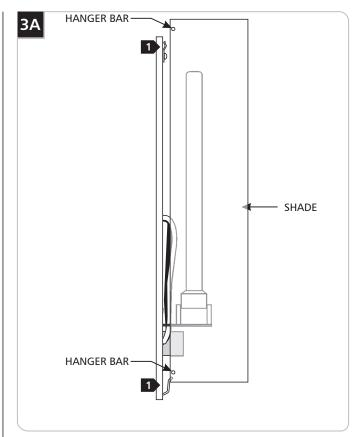


- Properly place all wires and wire nut connections into the electrical box.
- **5** Line up two mounting plate slots with the two electrical box holes.
- 6 Level the mounting plate vertically and secure it to the electrical box with the two #8-32 screws.

Install the Lamp



Install the Fabric Shade



Slide the shade hanger bars onto the clips on the mounting plate.

SAVE THESE INSTRUCTIONS!



© 2008 Tech Lighting, L.L.C. All rights reserved. The "Tech Lighting" graphic is a registered trademark of Tech Lighting, L.L.C. Tech Lighting reserves the right to change specifications for product improvements without notification. A Generation Brands Company