

# Sensor Activated

# Electronic Pedestal Faucet

# SF-2100 SF-2150

# Description

Sensor Activated, Electronic, Pedestal Hand Washing Faucet for tempered or hot/cold water operation.

#### Models

□ SF-2100 Series 6 VDC Plug-in Transformer Powered with Battery Backup □ SF-2150 Series Battery Powered

# Flow Rate

□ 0.5 gpm/1.9 Lpm Max Flow Aerator

# Specifications

ADA Compliant, Sensor Activated, 6 VDC, Chrome Plated Brass, Pedestal Hand Washing Faucet with the following features:

- Splash-proof Circuit Control Module
- Infrared Sensor
- 36" (914 mm) Long Sensor Cable
- 24" (610 mm) Long Flex Hose
- · Filtered Solenoid Valve with serviceable Strainer Filter
- 6 VDC Plug-in Transformer (Model SF-2100 only)
- Aerator Spray Head
- Includes Four (4) AA-size Batteries
- Includes appropriate Mounting Hardware
- Trim Plate Kit for 4" (102 mm) Centerset Sink

# Variations (add suffix to Model Number for inclusion with Faucet)

• Trim Plate (specify one)

□ -4	4" Trim Plate for 4" Centerset Sink
□ -8	8" Trim Plate for 8" Centerset Sink
□ -WS	Without Trim Plate

# • Temperature Mixing Valves

□ BDM	MIX-60-A Below Deck Mechanical Mixing Valve
□СТ	ETF-617-A Bak-Chek® Tee Fitting for Hot/Cold Mix

# Accessories (specify separately)

- Standard Outlet
  - ☐ SFP-A22M 2.2 gpm/8.3 Lpm Aerator
- Vandal Resistant Outlet
  - □ SFP-A05MVR 0.5 gpm/1.9 Lpm Aerator
  - SFP-A22MVR 2.2 gpm/8.3 Lpm Aerator



# ▶ ADA Compliant

# Automatic

The Sloan SF-2100 and SF-2150 Electronic Pedestal Hand Washing Faucets operate by means of an infrared sensor. When the user enters the sensor's effective range, the Solenoid activates the water flow. Tempered water flows from the Faucet until the user steps away. The Faucet then automatically shuts off.

#### Hygienic

The ultimate in sanitary protection — there are no handles to turn or buttons to push. Helps to control the spread of infectious diseases.

# Economical

Automatic operation provides water usage savings over other faucet devices. Reduces maintenance and operation costs.

# Warranty

1 year (limited)



This space for Architect/Engineer approval			
Job Name	Date		
Model Specified	Quantity		
Variations Specified			
Customer/Wholesaler			
Contractor			
Architect			

# SF-2100 SF-2150

# Description

Sensor Activated, Electronic, Pedestal Hand Washing Faucet for tempered or hot/cold water operation.

### Models

6 VDC Plug-in Transformer Powered with Battery ☐ SF-2100 Series

Backup

☐ SF-2150 Series **Battery Powered** 

# Flow Rate

□ 0.5 gpm/1.9 Lpm Max Flow Aerator

# **ELECTRICAL SPECIFICATIONS**

# **Control Circuit** 6 VDC Input/Output

Transformer 6 VDC Plug-in (Model 2100

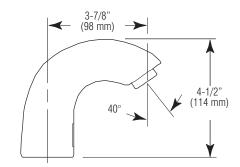
#### Solenoid Valve 6 VDC.

Serviceable Strainer, 3/8" Compression Inlet, 1/2" NPSM Outlet

# Sensor Range

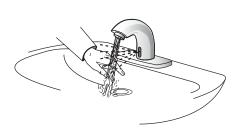
Nominal:

4" - 7" (102 mm - 178 mm)

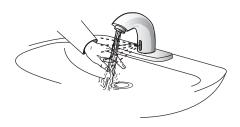


# **OPERATION**

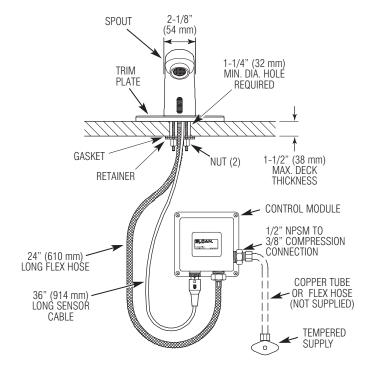
1. When a user's hands enter the sensing range, water flows from the spout.



2. When hands are removed, the water flow stops.

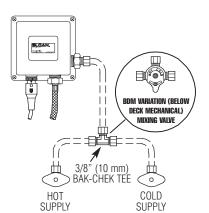


#### **ROUGH-IN DIMENSIONS**



# HOT AND COLD WATER **SUPPLY APPLICATIONS**

(SPECIFY IN MODEL VARIATION)



# SLOAN VALVE COMPANY • 10500 SEYMOUR AVENUE • FRANKLIN PARK, IL 60131

Phone: 1-800-9-VALVE-9 or 1-847-671-4300 • Fax: 1-800-447-8329 or 1-847-671-4380 • www.sloanvalve.com