### LEXIA WALL-MOUNT BATHROOM FAUCET

SKU: 953764

Code: SHWSCLE207, SH488893



ASME A112.18.1/CSA B125.1 NSF/ANSI 372 NSF/ANSI 61 NSF/ANSI/CAN 61 CEC Listed CALGreen WaterSense by IAPMO Massachusetts Accepted LISTED ID: SHWSCLE808\*







#### **FEATURES**

Installation Type: Wall Mount

Design: Modern Material: Metal Width: 9" Height: 6-1/4"

Assembly Required: Yes Faucet Centers: 4" Overflow Hole: Yes

Fits Drain Hole Size: 1-1/2"

Drain Included: Yes Faucet Material: Metal Handle Type: Lever Handle Length: 3-3/4"

Flow Rate: 1.2 gpm (4.5L/min) @ 60 psi

Spout Reach: 8-1/2"
Handle Height: 2-1/4"
Ceramic Disc Cartridges: Yes
Hot and Cold Indicators: No
Handle Material: Metal

REVISED 1/22/2024

## LEXIA WALL-MOUNT BATHROOM FAUCET

SKU: 953764

Code: SHWSCLE207, SH488893

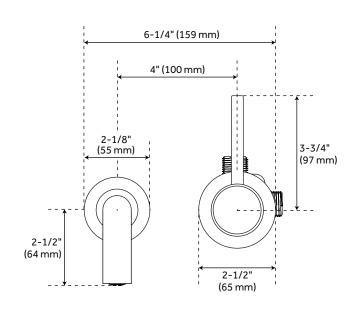


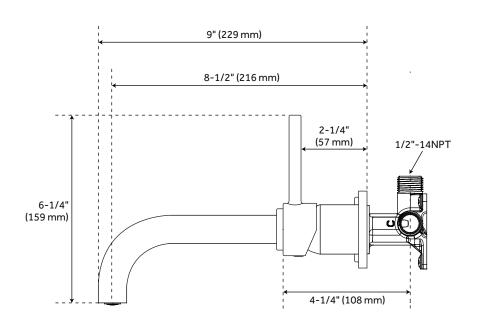
#### **ADDITIONAL FEATURES**

- For above-counter and wall-mount bathroom installations.
- Maximum wall thickness: 2-5/8".
- Push-activated brass pop-up over flow drain assembly included.

REVISED 1/22/2024

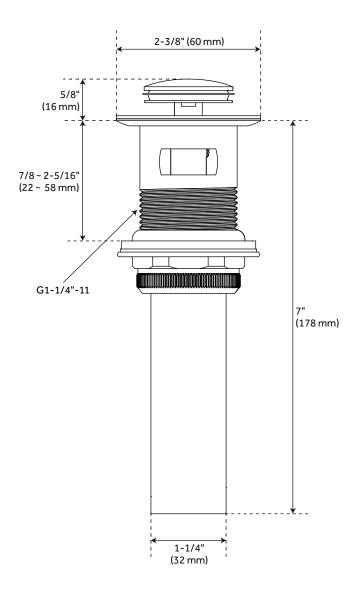
## LEXIA WALL-MOUNT BATHROOM FAUCET





All dimensions and specifications are nominal and may vary. Use actual products for accuracy in critical situations.

# LEXIA WALL-MOUNT BATHROOM FAUCET POP-UP DRAIN



All dimensions and specifications are nominal and may vary. Use actual products for accuracy in critical situations.