KEY WEST

TWO-PIECE ELONGATED TOILET - ADA COMPLIANT - WHITE SKU: 948433

FEATURES

Visible trapway.

- Toilet with a standard seat meets ADA requirements when installed according to ADA guidelines.
- High efficiency toilet uses 20% less water than standard toilets.
- Optional bidet seat details:
- Bidet seat adds 1" to bowl height.
- Side knob allows for adjustment of angle, water volume, and cleaning type.
- Spray nozzle features multiple holes for a softer cleanse and water saving operation.
- Spray nozzle is self-cleaning, antibacterial, and removable for further cleaning.
- Bidet seat has a glossy finish with protective bumpers and self-closing seat/lid.
- Includes polished chrome metal flush lever.

SIGNATURE HARDWARE Lifetime Warranty

See website for detailed warranty information.

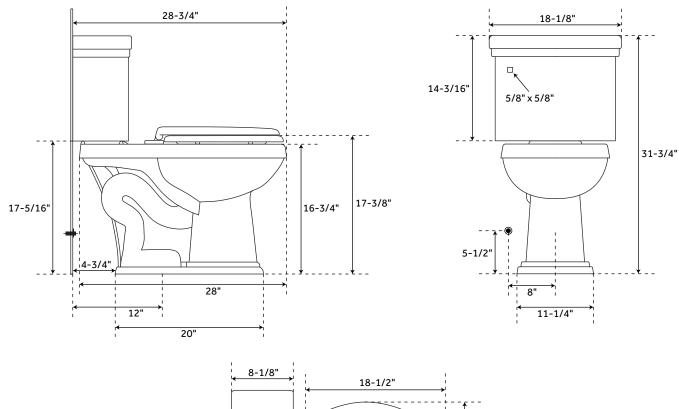
CONTENTS TOILET PAGE 2

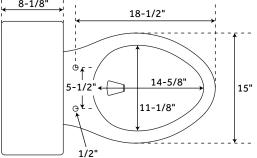
REVISED 01/17/2020

KEY WEST

TWO-PIECE ELONGATED TOILET - ADA COMPLIANT - WHITE

SKU: 948433





FEATURES

Product Finish: White Material: Porcelain Bowl Shape: Elongated Rough In: 12" Features: ADA Compliant Length: 18-1/8" Width: 28-3/4" Width: 28-3/4" Bowl Height: 16-3/4" Gallons Per Flush: 1.28 (4.8 Lpf) Hardware Finish: Chrome Seat Included; Yes

CODES/STANDARDS

cUPC

ASME A112.19.2/CSA B45.1 ICC/ANSI A117.1 (when installed according to ADA standards) WaterSense CEC Listed Massachusetts Accepted SIGNATURE HARDWARE LIFETIME WARRANTY See website for warranty information





All dimensions and specifications are nominal and may vary. Use actual products for accuracy in critical situations.

PAGE 2 CODE: SHKW240WH/SHKW200WH



BROOKDALE

MANUAL BIDET SEAT - WHITE SKU: 459739



FEATURES

Side Knob Allows for Adjustment of Water Volume and Cleaning Type Spray Nozzle Features Multiple Holes for a Softer Cleanse and Water Saving Operation Spray Nozzle is Self-Cleaning, and Removable for Further Cleaning Bidet Seat has a Glossy Finish With Protective Bumpers Soft-Closing Seat and Lid Installs Easily With Quick-Release System Designed for One- and Two-Piece Toilets

CONTENTS

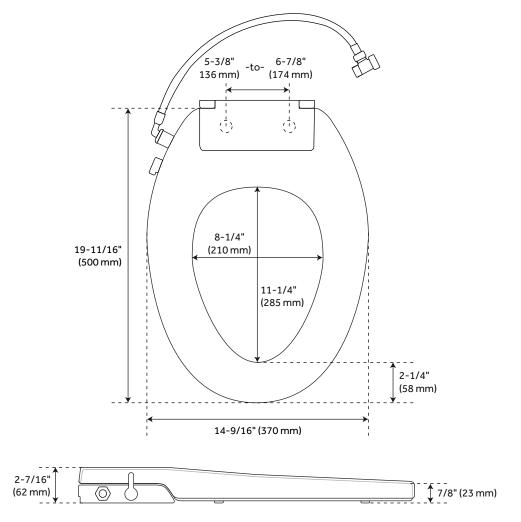
BIDET SEAT PAGE 2

REVISED 03/05/2021

(ISI) SIGNATURE HARDWARE

BROOKDALE

MANUAL BIDET SEAT - WHITE SKU: 459739



FEATURES

Length: 19-11/16" Width: 14-9/16" Height: 2-7/16" Fits Most Standard Elongated Bowl Toilets With Adjustable Hinge for Side-to-side Adjustment of 5-3/8" to 6-7/8" Centers

CODES/STANDARDS

cUPC ASME A112.4.2/CSA B45.16 Massachusetts Accepted

PRODUCT IMAGE





All dimensions and specifications are nominal and may vary. Use actual products for accuracy in critical situations.

PAGE 2 Code: SHBDS300WH

(ISI) SIGNATURE HARDWARE

See Website For Warranty Information www.signaturehardware.com/warranty

www.signaturehardware.com