BOYCE

ACRYLIC FREESTANDING TUB

SKU: 925340



CONTENTS

-	
56" TUB	 PAGE 2
61" TUB	 PAGE 3
65" TUB	 PAGE 4
70" TUB	 PAGE 5
AIR TUB	 PAGE 6
56" AIR TUB	 PAGE 7
61" AIR TUB	 PAGE 8
65" AIR TUB	 PAGE 9
70" AIR TUB	 PAGE 10

FEATURES

Design: Modern Product Finish: White

Features: Integral Drain & Overflow

Overflow Hole: Yes

Integral Drain & Overflow: Yes

Shape: Oval Material: Acrylic Tap Deck: Yes Drain Included: Yes Drain Placement: Offset Faucet Included: No Faucet Drillings: No Drillings

Built-in Adjusters: Yes

Trim Kit Includes: Pop-Up Drain with Matching Drain Cover and Overflow Plate in your Choice of

Formed of Two Acrylic Sheets, the Air Between Acting as Thermal Insulator

Air Tub Option: Features 12 Air Jets That Massage and Relax. Remote Control Works Within 15-foot Radius and is Designed to Float. Tub and Air System Come Fully Assembled

Insulation Option: Increases Heat Retention and Prevents Condensation Due to Water and Air Temperature Fluctuations

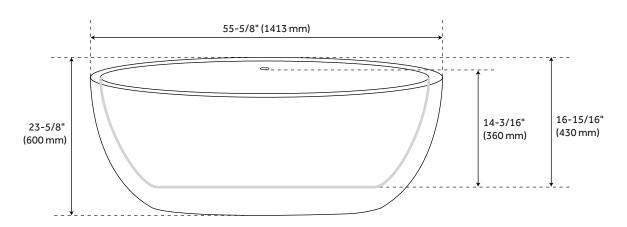
Back of tub has a removable magnetic panel for easy access when installing deck-mount faucet

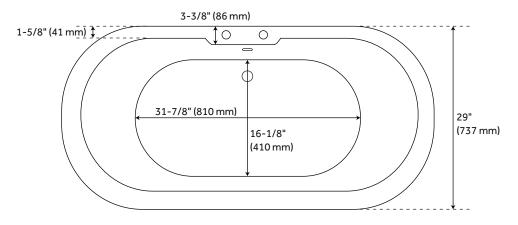
REVISED 03/04/2021

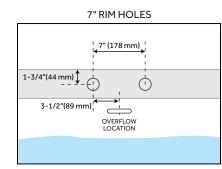
56"BOYCE

ACRYLIC FREESTANDING TUB

SKU: 925340







FEATURES

Length: 55-5/8" Width: 29" Height: 23-5/8"

Tub Interior Length: 31-7/8"
Tub Interior Width: 16-1/8"
Water Depth To Overflow: 14-3/16"
Water Depth To Rim: 16-15/16"

Water Capacity (Gallons) With Overflow: 54 Water Capacity (Gallons) Without Overflow: 62

Weight uncrated (Lbs): 95 Weight crated: (Lbs): 185

PRODUCT IMAGE



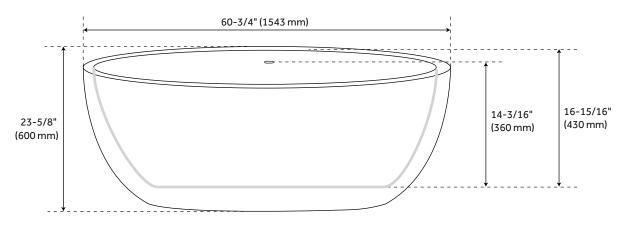
 $All\ dimensions\ and\ specifications\ are\ nominal\ and\ may\ vary.\ Use\ actual\ products\ for\ accuracy\ in\ critical\ situations.$

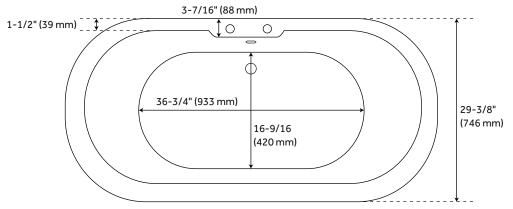


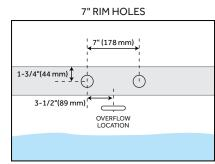
61" BOYCE

ACRYLIC FREESTANDING TUB

SKU: 925340







FEATURES

Length: 60-3/4" Width: 29-3/8" Height: 23-5/8"

Tub Interior Length: 36-3/4"
Tub Interior Width: 16-9/16
Water Depth To Overflow: 14-3/16"
Water Depth To Rim: 16-15/16"
Water Capacity (Gallons) With Overflo

Water Capacity (Gallons) With Overflow: 62 Water Capacity (Gallons) Without Overflow: 70

Tub Weight Uncrated (lbs): 93 Tub Weight Crated (lbs): 183

PRODUCT IMAGE



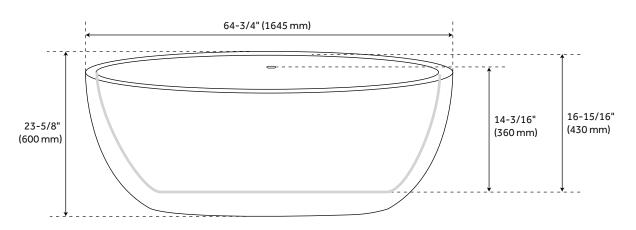
 $All\ dimensions\ and\ specifications\ are\ nominal\ and\ may\ vary.\ Use\ actual\ products\ for\ accuracy\ in\ critical\ situations.$

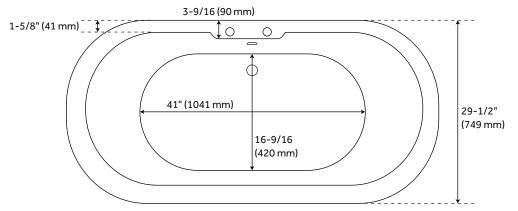


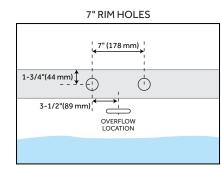
65" BOYCE

ACRYLIC FREESTANDING TUB

SKU: 925340







FEATURES

Length: 64-3/4"
Width: 29-1/2"
Height: 23-5/8"
Tub Interior Length: 41"
Tub Interior Width: 16-9/16
Water Depth To Overflow: 14-3/16"
Water Depth To Rim: 16-15/16"
Water Capacity (Gallons) With Overflow: 66
Water Capacity (Gallons) Without Overflow: 74
Tub Weight Uncrated (lbs): 102
Tub Weight Crated (lbs): 192

PRODUCT IMAGE



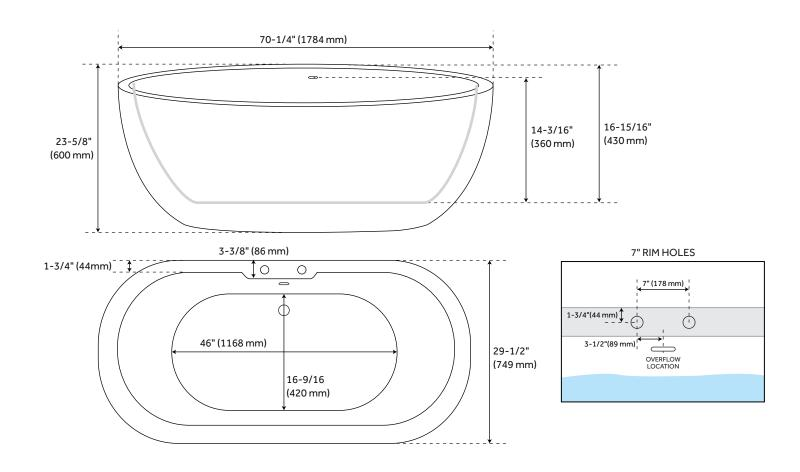
 $All \ dimensions \ and \ specifications \ are \ nominal \ and \ may \ vary. \ Use \ actual \ products \ for \ accuracy \ in \ critical \ situations.$



70" BOYCE

ACRYLIC FREESTANDING TUB

SKU: 925340



FEATURES

Length: 70-1/4"
Width: 29-1/2"
Height: 23-5/8"
Tub Interior Length: 46"
Tub Interior Width: 16-9/16
Water Depth To Overflow: 14-3/16"
Water Depth To Rim: 16-15/16"
Water Capacity (Gallons) With Overflow: 74
Water Capacity (Gallons) Without Overflow: 82
Tub Weight Uncrated (lbs): 109
Tub Weight Crated (lbs): 199

PRODUCT IMAGE



 $All \ dimensions \ and \ specifications \ are \ nominal \ and \ may \ vary. \ Use \ actual \ products \ for \ accuracy \ in \ critical \ situations.$



ACRYLIC FREESTANDING TUB

SKU: 925340

COMPONENTS LIST

- BM-TWP BALL CHECK VALVE JETS
- MANI-SD-A SECURITY DEVICE
- MAN-A-4-AC MANIFOLD
- SILVER SLS+ VARIABLE SPEED BLOWER

INSTALLATION

Install blower behind a wall (with an access panel) or in a closet. Blower can also be installed under floor. Ensure the security device, MANI-DS-A, is at least:

• 2" Above the tub rim

Security device and hose can be mounted in wall

REMOTE CONTROL

- CG+/RTC-SENSOR-WP
- 12-15 YEAR BATTERY LIFE

INSIDE OF BATH

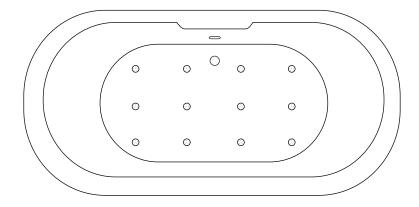
• (12) MAXI AIR JETS WITH 24 OPENINGS

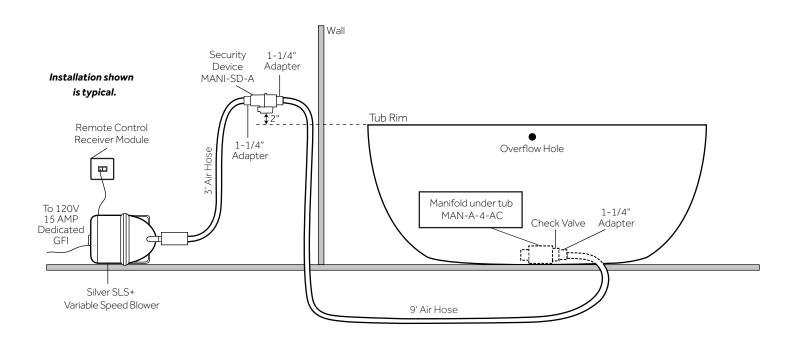




ELBOWS FOR AIR JETS

TEES FOR AIR JETS



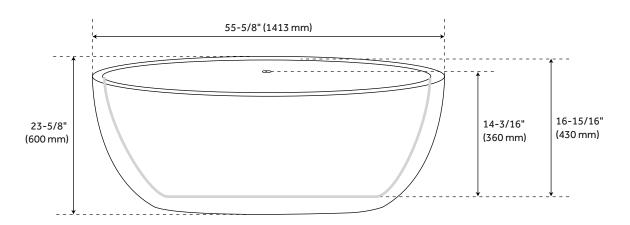


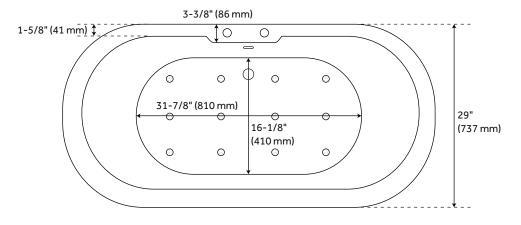
All dimensions and specifications are nominal and may vary. Use actual products for accuracy in critical situations.

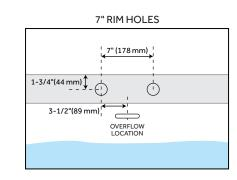


ACRYLIC FREESTANDING TUB

SKU: 925340







FEATURES

Length: 55-5/8" Width: 29" Height: 23-5/8"

Tub Interior Length: 31-7/8"
Tub Interior Width: 16-1/8"
Water Depth To Overflow: 14-3/16"
Water Depth To Rim: 16-15/16"

Water Capacity (Gallons) With Overflow: 54 Water Capacity (Gallons) Without Overflow: 62

Weight uncrated (Lbs): 147 Weight crated: (Lbs): 237

PRODUCT IMAGE

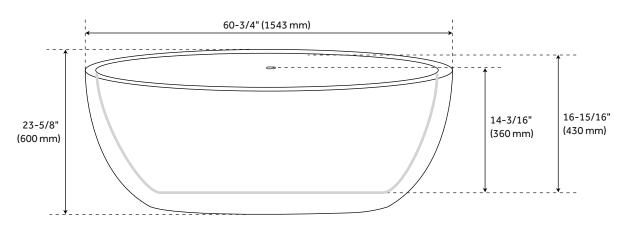


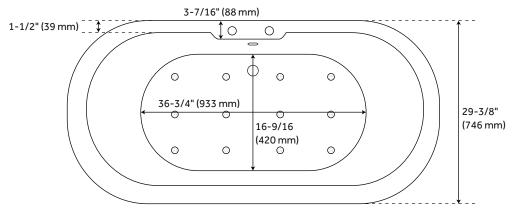
 $All\ dimensions\ and\ specifications\ are\ nominal\ and\ may\ vary.\ Use\ actual\ products\ for\ accuracy\ in\ critical\ situations.$

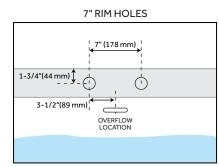


ACRYLIC FREESTANDING TUB

SKU: 925340







FEATURES

Length: 60-3/4" Width: 29-3/8" Height: 23-5/8"

Tub Interior Length: 36-3/4"
Tub Interior Width: 16-9/16
Water Depth To Overflow: 14-3/16"
Water Depth To Rim: 16-15/16"
Water Capacity (Gallons) With Overflow

Water Capacity (Gallons) With Overflow: 62 Water Capacity (Gallons) Without Overflow: 70

Tub Weight Uncrated (lbs): 155 Tub Weight Crated (lbs): 245

PRODUCT IMAGE

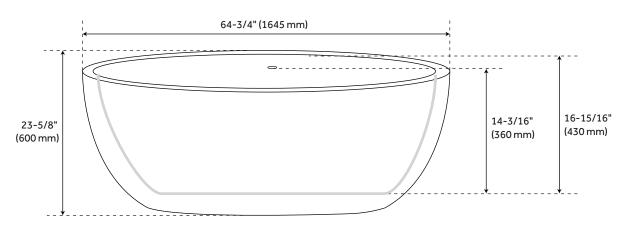


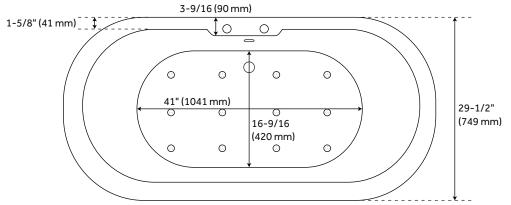
 $All \ dimensions \ and \ specifications \ are \ nominal \ and \ may \ vary. \ Use \ actual \ products \ for \ accuracy \ in \ critical \ situations.$

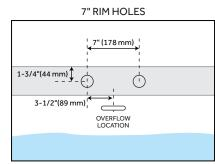


ACRYLIC FREESTANDING TUB

SKU: 925340







FEATURES

Length: 64-3/4"
Width: 29-1/2"
Height: 23-5/8"
Tub Interior Length: 41"
Tub Interior Width: 16-9/16
Water Depth To Overflow: 14-3/16"
Water Depth To Rim: 16-15/16"
Water Capacity (Gallons) With Overflow: 66
Water Capacity (Gallons) Without Overflow: 74
Tub Weight Uncrated (lbs): 142
Tub Weight Crated (lbs): 232

PRODUCT IMAGE

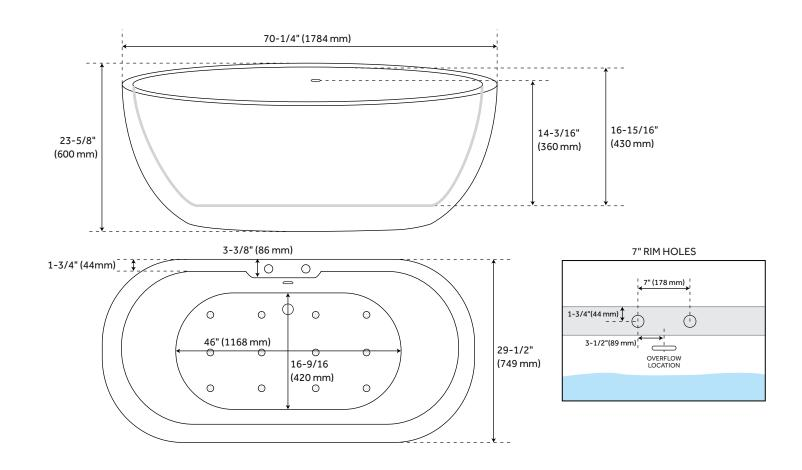


All dimensions and specifications are nominal and may vary. Use actual products for accuracy in critical situations.



ACRYLIC FREESTANDING TUB

SKU: 925340



FEATURES

Length: 70-1/4"
Width: 29-1/2"
Height: 23-5/8"
Tub Interior Length: 46"
Tub Interior Width: 16-9/16
Water Depth To Overflow: 14-3/16"
Water Depth To Rim: 16-15/16"
Water Capacity (Gallons) With Overflow: 74
Water Capacity (Gallons) Without Overflow: 82
Tub Weight Uncrated (lbs): 149
Tub Weight Crated (lbs): 239

PRODUCT IMAGE



 $All \ dimensions \ and \ specifications \ are \ nominal \ and \ may \ vary. \ Use \ actual \ products \ for \ accuracy \ in \ critical \ situations.$

