MASELLA

SOLID BRASS CABINET PULL SKU: 949476



FEATURES

- Sold Individually.
- 4" Center overall dimensions: 5-1/8" W x 5/8" H x 1-5/8" D.
- 6" Center overall dimensions: 7-1/8" W x 5/8" H x -1-1/4" D.
- 6" Center overall dimensions: 7-1/8" W x 5/8" H x -1-1/4" D.

CONTENTS

4" CABINET PULL	 PAGE 2
6" CABINET PULL	 PAGE 3
8" CABINET PULL	 PAGE 4


REVISED 03/05/2020


(ISI) SIGNATURE HARDWARE

See Website For Warranty Information www.signaturehardware.com/warranty



4" SOLID BRASS CABINET PULL SKU: 453329, 453330, 453331





FEATURES

Material: Brass Design: Modern Height: 5/8" Depth: 1-5/8" Mounting Hardware Included: Yes Mounting Hardware Concealed: Yes Mounts From: Back

PRODUCT IMAGE



All dimensions and specifications are nominal and may vary. Use actual products for accuracy in critical situations.


PAGE 2 PID or Code: 5221059/521060/521061


ISI) SIGNATURE HARDWARE

See Website For Warranty Information www.signaturehardware.com/warranty



6" SOLID BRASS CABINET PULL SKU: 453332, 453333, 453334





FEATURES

Material: Brass Design: Modern Height: 5/8" Depth: 1-5/8" Mounting Hardware Included: Yes Mounting Hardware Concealed: Yes Mounts From: Back

PRODUCT IMAGE



All dimensions and specifications are nominal and may vary. Use actual products for accuracy in critical situations.


PAGE 3 PID or Code: 521062/521063/521064


ISI) SIGNATURE HARDWARE

See Website For Warranty Information www.signaturehardware.com/warranty



8" SOLID BRASS CABINET PULL SKU: 453335, 453336, 453337





FEATURES

Material: Brass Design: Modern Height: 5/8" Depth: 1-5/8" Mounting Hardware Included: Yes Mounting Hardware Concealed: Yes Mounts From: Back

PRODUCT IMAGE



All dimensions and specifications are nominal and may vary. Use actual products for accuracy in critical situations.

PAGE 4 PID or Code: 521065/521066/521067



See Website For Warranty Information www.signaturehardware.com/warranty