SAMSUNG

6000 Series Laundry

WF45T6000AW - Washer **DVE45T6000W - Electric Dryer** DVG45T6000W - Gas Dryer

Available in White

Product Guide





Table of Contents

WF45T6000AW - Front Load Washer

Product Overview		
Product Overview	4	
Carousel Image Order and Assets	5	
Product Messaging		
Core Messaging	7	
Features and Benefits	8	
Product Specs		
Related Products	12	
Spec Sheet	13	
Energy Guide and User Manual	14	
Teature Icons		

DVE45T6000W - Front Load Electric Dryer DVG45T6000W - Front Load Gas Dryer

Product Overview	
Product Overview	18
Carousel Image Order and Assets	19
Product Messaging	
Core Messaging	21
Features and Benefits	22
Product Specs	
Related Products	26
Spec Sheets	27
User Manual	28
Feature Icons	30



WF45T6000AW - 4.5 cu. ft. Front Load Washer with Vibration Reduction Technology+



Product Overview

Product Title

4.5 cu. ft. Front Load Washer with Vibration Reduction Technology+

Product Short Description


Samsung's Front Load washer offers Vibration Reduction Technology+ and Self Clean+ to eliminate 99% of bacteria from the drum.¹

Product Long Description

Samsung's Energy Star[®] Certified Front Load washer has 4.5 cu. ft. capacity to fit more in every load and cut down on laundry time. It is equipped with Vibration Reduction Technology+ to reduce noise for quiet washing and features Self Clean+ to eliminate 99% of bacteria that can form in the drum.¹

¹Based on testing by Intertek of the Self Clean+ cycle on the WF6000R.

Available Color



White WF45T6000AW





Carousel Image Order



Easy Ads links

http://www.samsungeasyads.com/mm/nicePath/easyads?nav=pr658559408

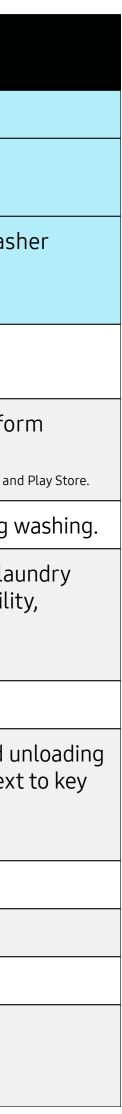


WF45T6000AW - 4.5 cu. ft. Front Load Washer with Vibration Reduction Technology+



Core Messaging

Priority	Feature	Short Copy (< 65 Characters)	Long Copy (< 300 Characters)
1	Large 4.5 cu. ft. Capacity	Fewer loads, less time in the laundry room.	Fewer loads, less time in the laundry room, and more time doing the things you love.
ature 5	Vibration Reduction Technology+	Reduces noise and vibration.	Do your laundry without disturbing anyone at any time and in any place. Innovative Vibration Reduction Technology+ reduces noise and vibration for quiet washing.
Signat	Self Clean+	Eliminates 99% of bacteria [*] in the drum. *Based on testing by Intertek of the Self Clean+ cycle on the WF6000R.	Keep your washer fresh and clean with Self Clean+ technology, which eliminates 99% of bacteria [*] that can form in any wash drum. Self Clean+ will notify you every 40 wash cycles when it is time for a cleaning. *Based on testing by Intertek of the Self Clean+ cycle on the WF6000R.
4	ENERGY STAR [®] Certified*	Eco-friendly and energy-efficient. *Visit www.energystar.gov for more information on ENERGY STAR® guidelines.	ENERGY STAR ^{®*} certified, so you can save money by using less energy without sacrificing performance or functionality. *Visit www.energystar.gov for more information on ENERGY STAR [®] guidelines.
5	Smart Care	Easy troubleshooting from the convenience of your smartphone.* *Requires Samsung Smart Washer/Dryer App. The Samsung Smart Washer/Dryer App supports Android OS 2.3.6 or later and iOS 3 or later for iPhone models. Smart Washer/Dryer App available in App Store and Play Store.	Easy troubleshooting from the convenience of your smartphone. [*] Smart Care interacts with your washer and dryer to perform an immediate diagnosis and offer quick solutions. *Requires Samsung Smart Washer/Dryer App. The Samsung Smart Washer/Dryer App supports Android OS 2.3.6 or later and iOS 3 or later for iPhone models. Smart Washer/Dryer App available in App Store and
6	Swirl+ Drum Interior	Improved drum pattern extracts more water more quickly.	Improved drum pattern extracts more water more quickly during the rinsing cycle and prevents fabrics from snagging during w
Features	Closet-Depth Fit*	Space-saving design for flexible installation in any space. *Designed to fit a 40" installation depth.	Give your home a sleek, modern look with a seamless design. This washer has a shallow depth, so it fits within your existing laus space without sacrificing any capacity, thanks to our new, wider drum. Also, a new control panel design provides better visibility so it is easy to use when stacked. *Designed to fit a 40" installation depth.
	UL Certified	Wash and spin action tested independently to 3000 cycles.	N/A
Secondary	Accessibility (ADA Compliant, AUI, Braille)	Designed for easy use for everyone.	With a Samsung Riser, [*] your washer or dryer is compliant with the Americans with Disabilities Act (ADA), making loading and un easier. Also aiding the visually and hearing impaired, audio assistance plays a different sound for each option and braille is next control panel buttons. *ADA Compliant when using 27" wide riser. (Riser model codes: WE272NV, WE272NW, WE272NC)
10	10 Preset Washing Cycles	More cycles to best suit your washing needs.	N/A
11	6 Additional Washing Options	Further options to provide optimal care for all fabric types.	N/A
12	5 Temperature Levels	Ideal temperatures to wash your clothes gently and thoroughly.	N/A
13	Matching Accessories	Matching Dryer: DVE45T6000W & DVG45T6000W Matching Pedestal: WE402NW Matching Riser: WE272NW	N/A



Samsung proprietary and confidential

7

Features and Benefits



Fit More for Fewer Loads

Large 4.5 cu.ft. Capacity

Our large capacity, 4.5 cubic foot drum means you can wash more items in a single load and spend more time doing the things you love.



Quiet Washing Anytime, Any Place Vibration Reduction Technology+ Do your laundry without disturbing anyone at any time and in any place. Innovative VRT Plus[™] technology reduces noise and vibration for quiet washing.

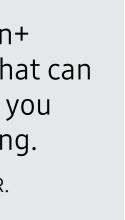


Keep Your Washer Fresh and Clean Self Clean+

Keep your washer fresh and clean with Self Clean+ technology, which eliminates 99% of bacteria* that can form in any washer drum. Self Clean+ will notify you every 40 wash cycles when it is time for a cleaning.

*Based on testing by Intertek of the Self Clean+ cycle on the WF6000R.
















Features and Benefits (continued)



ENERGY STAR®* & UL Certified

Eco-friendly & energy-efficient. UL Certification wash and spin action tested independently to 3000 cycles.

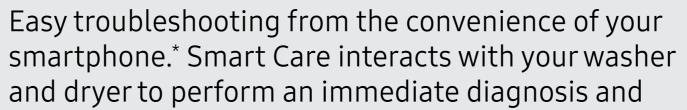
*Visit www.energystar.gov for more information on ENERGY STAR[®] guidelines.



Easy to Troubleshoot Smart Care

offer quick solutions.

*Requires Samsung Smart Washer/Dryer App. The Samsung Smart Washer/ Dryer App supports Android OS 2.3.6 or later and iOS 3 or later for iPhone models. Smart Washer/Dryer App available in App Store and Play Store.






Swirl+ Drum Interior

Improved drum pattern extracts more water more quickly during the rinsing cycle and prevents fabrics from snagging during washing.

http://www.samsungeasyads.com/mm/nicePath/easyads?nav=pr658559386



9


Features and Benefits (continued)



Space-Saving Design Closet-Depth Fit*

Give your home a sleek, modern look with a seamless design. This washer has a shallow depth, so it fits within your existing laundry space without sacrificing any capacity, thanks to our new, wider drum. Also, a new control panel design provides better visibility, so it is easy to use even when stacked.

*Designed to fit a 40" installation depth.



Easier Use, for Everyone

With a Samsung Riser,* your washer or dryer is compliant with the Americans with Disabilities Act (ADA), making loading and unloading much easier. Also aiding the visually and hearing impaired, audio assistance plays a different sound for each option and braille is next to key control panel buttons.

*ADA Compliant when using 27" wide riser. (Riser model codes: WE272NV, WE272NW, WE272NC)

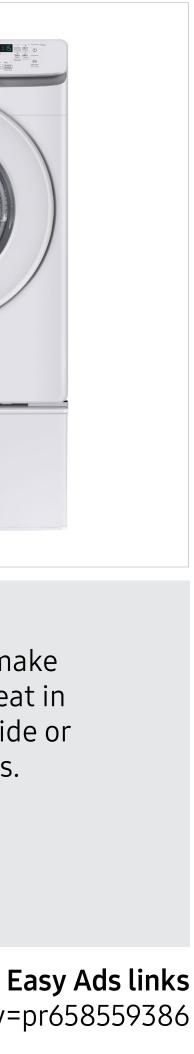


Perfect Pair

Samsung Washers and Dryers team up to make light work of laundry day, while looking great in your laundry room. Position them side by side or stack them for a perfect fit in tighter spaces.

http://www.samsungeasyads.com/mm/nicePath/easyads?nav=pr658559386







WF45T6000AW - 4.5 cu. ft. Front Load Washer with Vibration Reduction Technology+

Related Products

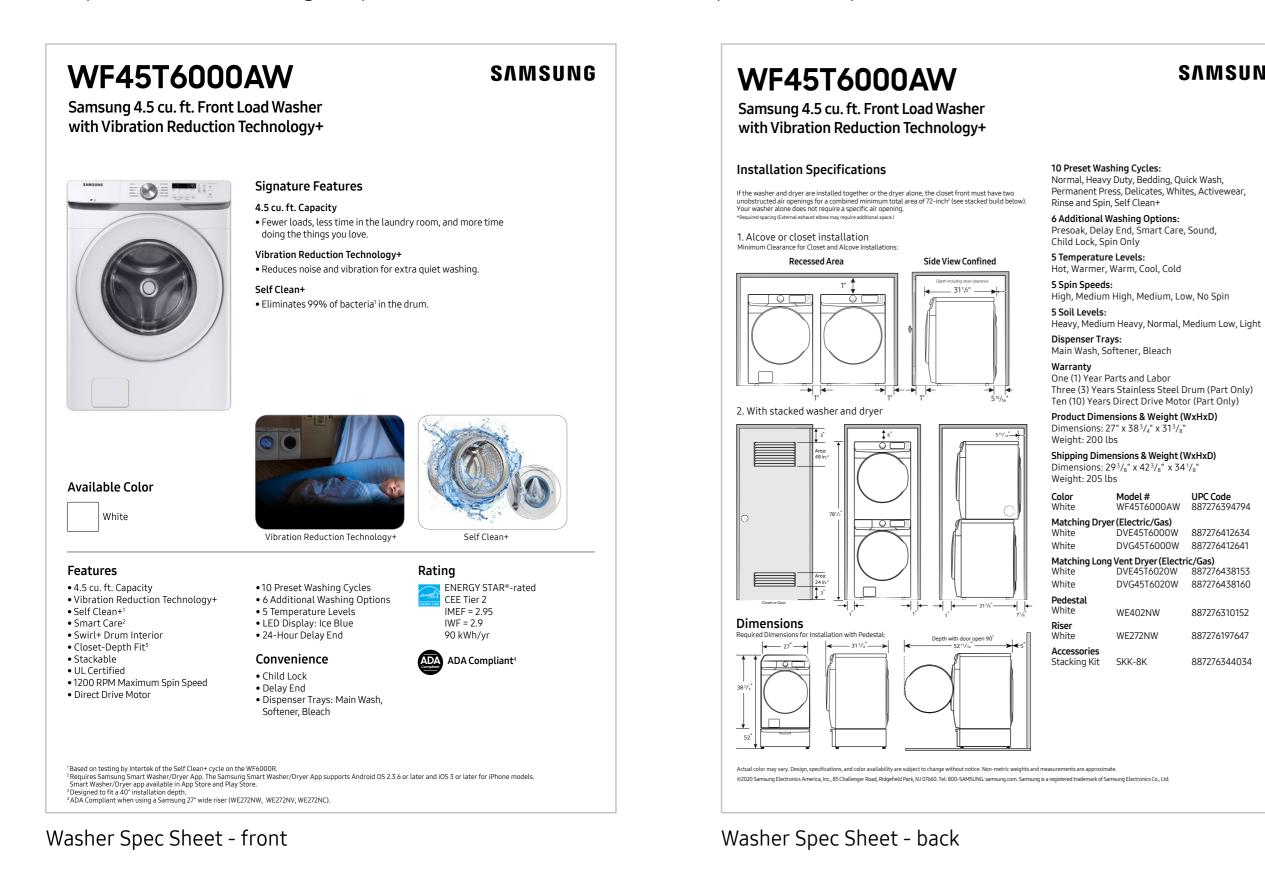
Pedestal	Stacking Kit	Dryer Series	Riser
WE402NW	SKK-8K	DVE45T6000W DVG45T6000W	WE272NW



Spec Sheet

Easy Ads link

http://www.samsungeasyads.com/mm/nicePath/easyads?nav=pr658559288



SAMSUNG

Model # UPC Code WF45T6000AW 887276394794

DVE45T6000W 887276412634 DVG45T6000W 887276412641 DVE45T6020W 887276438153 DVG45T6020W 887276438160

> 887276310152 887276197647

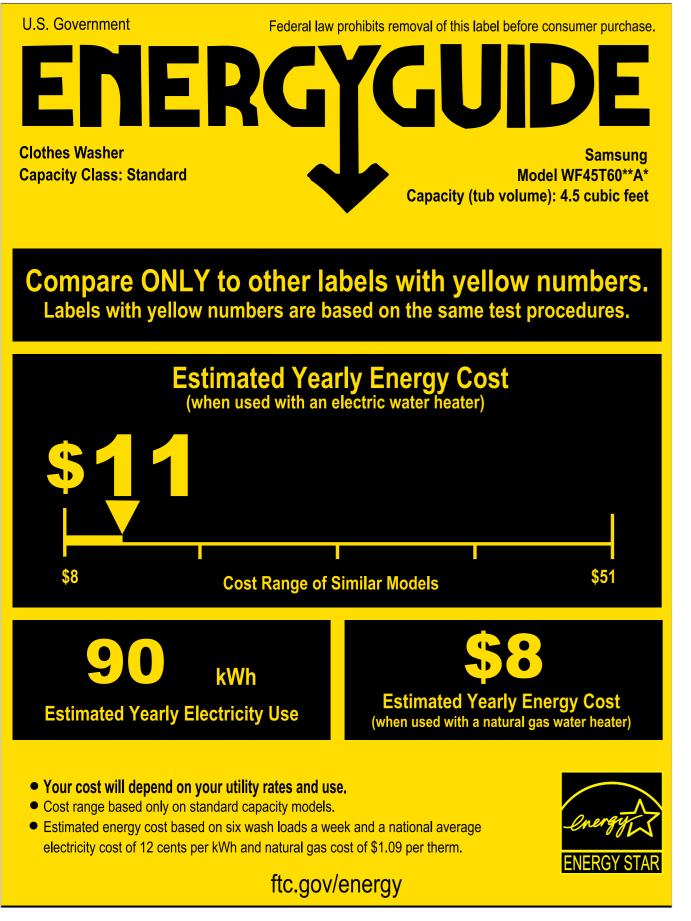
887276344034




Energy Guide and Manual


Easy Ads link


http://www.samsungeasyads.com/mm/nicePath/easyads?nav=pr658559288



Energy Guide





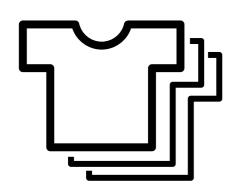


User Manual



WF45T6000AW - 4.5 cu. ft. Front Load Washer with Vibration Reduction Technology+


Feature Icons



Large 4.5 cu. ft. Capacity



VRT Plus™ Technology



Self Clean+



ENERGY STAR® Certified



Smart Care

16

DVE45T6000W & DVG45T6000W - 7.5 cu. ft. Front Load Dryer with Sensor Dry



Product Overview

Product Title

7.5 cu. ft. Front Load Dryer with Sensor Dry

Product Short Description

Samsung's 7.5 cu. ft. capacity dryers feature Sensor Dry and 10 preset drying cycles, so you can do fewer loads in less time.

Product Long Description

Samsung's new dryers have advanced features like Sensor Dry, which optimizes cycle time and temperature to thoroughly dry without damaging your clothes. Also, with 7.5 cu. ft. capacity and 10 preset drying cycles, you can do fewer loads in less time and fulfill almost every drying need.

Available Color



White DVE45T6000W DVG45T6000W





Carousel Image Order



Easy Ads links m/nicePath/easyads?nav=pr658559838

http://www.samsungeasyads.com/mm/nicePath/easyads?nav=pr658559838

19



DVE45T6000W & DVG45T6000W - 7.5 cu. ft. Front Load Dryer with Sensor Dry



Core Messaging

Priority		Feature	Short Copy (< 65 Characters)	
Signature	1	Sensor Dry	Helps prevent overdrying for optimal fabric care.	Auto while
	2	Large 7.5 cu. ft. Capacity	Fewer loads, less time in the laundry room.	Fewe
	3	10 Preset Drying Cycles	More cycles to best suit your drying needs.	More
Secondary Features	4	Smart Care	Easy troubleshooting from the convenience of your smartphone.	Easy an in *Requir or late
	5	Interior Drum Light	Put an end to stray socks or small items that are hard to spot.	Put a and t
	6	Reversible Dryer Door	Choose the direction of the dryer door to suit your home's layout.	Choo
	7	Lint Filter Indicator	Provides a helpful reminder when it's time to clean the filter.	Stop will p
	8	Accessibility (ADA Compliant, AUI, Braille)	Designed for easy use for everyone. *ADA Compliant when using Samsung 27" wide riser (Riser model code: WE272NW).	With unloa and t *ADA C
	9	9 Additional Drying Options	Further options to provide optimal care for all fabric types.	N/A
	10	5 Temperature Levels	Ideal temperatures to treat your clothes gently and thoroughly.	N/A
	11	Matching Accessories	Matching Washer: WF45T6000AW Matching Pedestal: WE402NW Matching Riser: WE272NW	N/A

Long Copy (< 300 Characters)

comatically optimizes the time and temperature of your drying cycle to protect your clothes from heat damage, le avoiding excess energy use.

ver loads, less time in the laundry room, and more time doing the things you love.

re cycles to cover almost every drying need for your active family.

y troubleshooting from the convenience of your smartphone.* Smart Care interacts with your washer and dryer to perform mmediate diagnosis and offer quick solutions.

uires Samsung Smart Washer/Dryer App. The Samsung Smart Washer/Dryer App supports Android OS 2.3.6 or later and iOS 3 ater for iPhone models. Smart Washer/Dryer App available in App Store and Play Store.

an end to stray socks or smaller laundry items that are hard to spot! An internal drum light brightly illuminates your laundry I the rest of the interior so you can quickly and safely check your dryer's contents.


pose the direction your dryer door opens to better suit your laundry room layout.

p worrying about lint or fluff building up and blocking your dryer's air intake. The Filter Check Indicator light on the control panel provide you with a helpful reminder when it is time to clean the filter, so your dryer maintains optimal performance.

h a Samsung Riser,* your washer or dryer is compliant with the Americans with Disabilities Act (ADA), making loading and oading much easier. Also aiding the visually and hearing impaired, audio assistance plays a different sound for each option braille is next to key control panel buttons.

Compliant when using Samsung 27" wide riser. (Riser model code: WE272NW)





Features and Benefits



Worry-Free Drying Sensor Dry


Ensure your clothes are properly dried without constantly checking. Sensor Dry automatically optimizes the time and temperature of your drying cycle to protect your clothes from heat damage, while avoiding excess energy use.

Fit More for Fewer Loads Large 7.5 cu. ft. Capacity

Our large capacity, 7.5 cubic foot drum means you can dry more items in a single load and spend more time doing the things you love.

GIF Available

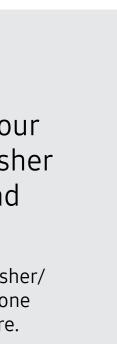





Easy to Troubleshoot Smart Care

Easy troubleshooting from the convenience of your smartphone.* Smart Care interacts with your washer and dryer to perform an immediate diagnosis and offer quick solutions.

*Requires Samsung Smart Washer/Dryer App. The Samsung Smart Washer/ Dryer App supports Android OS 2.3.6 or later and iOS 3 or later for iPhone models. Smart Washer/Dryer App available in App Store and Play Store.



Features and Benefits (continued)



Interior Drum Light

Put an end to stray socks or smaller laundry items that are hard to spot! An internal drum light brightly illuminates your laundry and the rest of the interior so you can quickly and safely check your dryer's contents.



Flexible Opening Reversible Door to better suit your laundry room layout.

Choose the direction your dryer door opens




Stop the Fluff Lint Filter Indicator

Stop worrying about lint or fluff building up and blocking your dryer's air intake. The Filter Check Indicator light on the control panel will provide you with a helpful reminder when it is time to clean the filter, so your dryer maintains optimal performance.


GIF Available







Features and Benefits (continued)



Easier Use, for Everyone

With a Samsung Riser,* your washer or dryer is compliant with the Americans with Disabilities Act (ADA), making loading and unloading much easier. Also aiding the visually and hearing impaired, audio assistance plays a different sound for each option and braille is next to key control panel buttons.

*ADA Compliant when using Samsung 27" wide riser. (Riser model code: WE272NW)



Perfect Pair

Samsung Washers and Dryers team up to make light work of laundry day, while looking great in your laundry room. Position them side by side or stack them for a perfect fit in tighter spaces.



24



DVE45T6000W & DVG45T6000W - 7.5 cu. ft. Front Load Dryer with Sensor Dry

Related Products

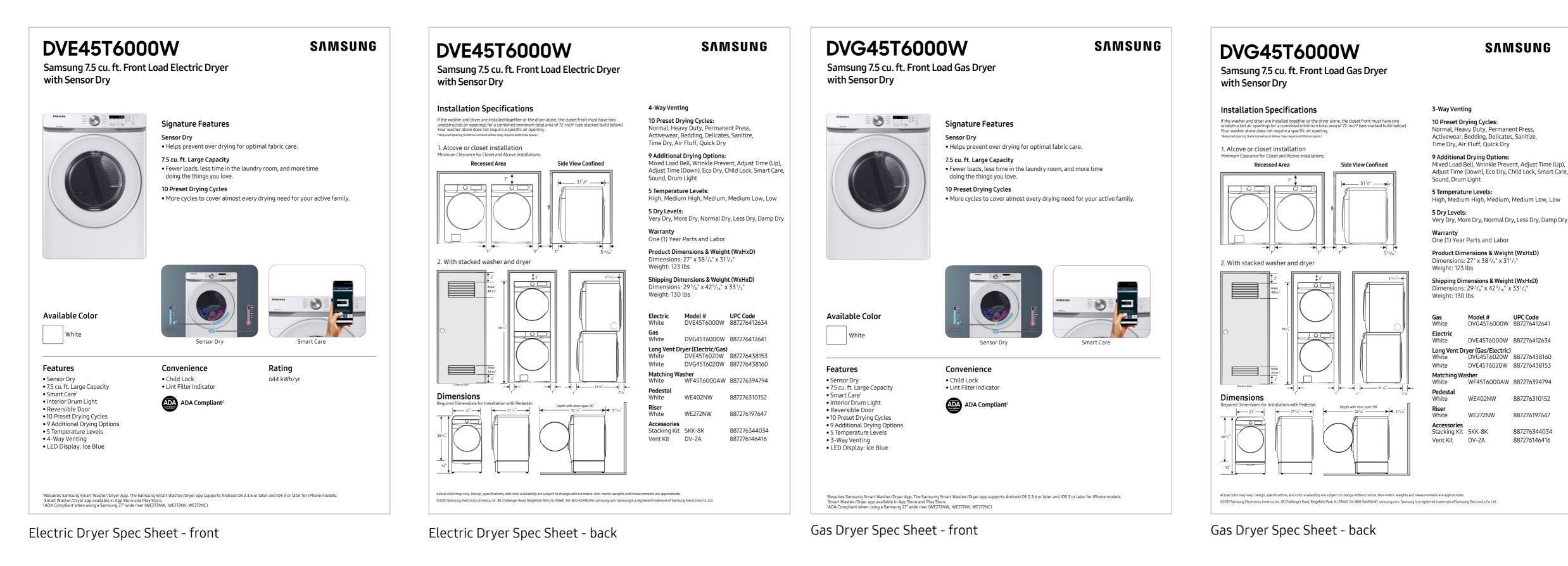
Pedestal	Stacking Kit	Washer Series	Riser
WE402NW	SKK-8K	WF45T6000AW	WE272NW



Spec Sheets

Easy Ads link

http://www.samsungeasyads.com/mm/nicePath/easyads?nav=pr658558406



Easy Ads link

http://www.samsungeasyads.com/mm/nicePath/easyads?nav=pr658558475



SAMSUNG

887276197647 887276344034


887276310152

887276146416

User Manual

Easy Ads link

http://www.samsungeasyads.com/mm/nicePath/easyads?nav=pr658558406

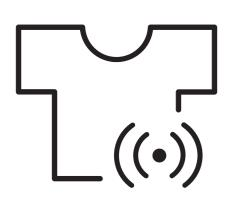


User Manual

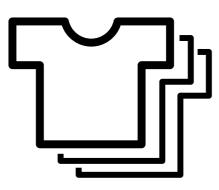


DVE45T6000W & DVG45T6000W - 7.5 cu. ft. Front Load Dryer with **Sensor Dry**


Feature Icons



Sensor Dry



Large 7.5 cu. ft. Capacity



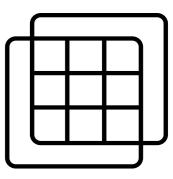
10 Preset Drying Cycles



Smart Care



Interior Drum Light



Lint Filter Indicator



SAMSUNG