# WW22K6800AW

# SAMSUNG

# Samsung 24" Front-Load Washer

2.2 cu. ft. Capacity DOE



## Signature Features

#### Steam Wash

• Uses the power of steam to remove stains without pretreatment.

### Super Speed

• Wash a full load in as little as 40 minutes\* – 30% faster, without sacrificing cleaning performance.

### VRT™ (Vibration Reduction Technology)

• Reduces vibration for quiet washing.

### **Available Color**





Steam Wash



Super Speed

### **Features**

- Steam Wash
- Super Speed
- VRT<sup>™</sup>
- Smart Care
- Self Clean
- Diamond Drum Design
- DIT Motor
- 1400 RPM Maximum Spin Speed
- Internal Water Heater
- 12 Preset Wash Cycles
- 8 Options
- Garment+

### Convenience

- Child Lock
- Door Lock
- Dispenser Trays: Main Wash, Softener, Bleach

### Rating



ENERGY STAR®-rated CEE Tier 1

IMEF = 2.25 IWF = 4.0 90 kWh/yr

<sup>\*</sup>Normal 58 minutes wash can now be completed in 40 minutes on the WW22K6800AW.

# WW22K6800AW

# **SAMSUNG**

# Samsung 24" Front-Load Washer

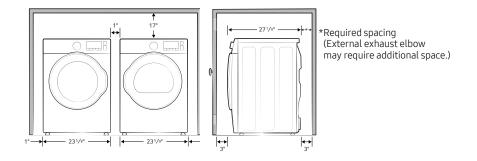
# 2.2 cu. ft. Capacity DOE

## **Installation Specifications**

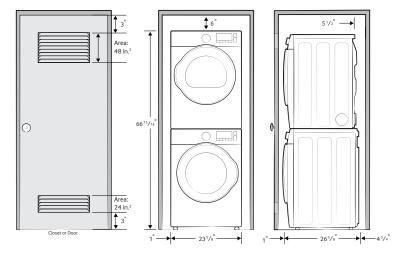
If the washer and dryer are installed together or the dryer alone, the closet front must have two unobstructed air openings for a combined minimum total area of 72-inch² (see stacked build below). Your washer alone does not require a specific air opening.

#### 1. Alcove or closet installation

Minimum Clearance for Closet and Alcove Installations:

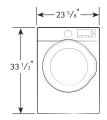


### 2. With stacked washer and dryer

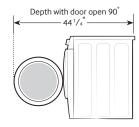


### **Dimensions**

Required Dimensions for Installation with Pedestal:







### 12 Preset Wash Cycles:

Normal, Heavy Duty, Permanent Press, Sanitize, Allergen, Self Clean, Deep Steam, Active Wear, Delicates, Wool, Quick Wash, Rinse and Spin

#### 8 Options:

Super Speed, Delay End, My Cycle, Extra Rinse, Spin Only, Sound, Child Lock, Smart Care

### 5 Temperature Settings:

Extra Hot, Hot, Warm, Cold, Tap Cold

#### 5 Spin Settings:

Extra High, High, Medium, Low, No Spin

### 5 Soil Settings:

Heavy, Heavy Medium, Normal, Low Medium, Light

### **Dispenser Trays:**

Main Wash, Softener, Bleach

#### Warranty

One (1) Year Parts and Labor Three (3) Years Stainless Steel Drum (Part Only) Ten (10) Years DIT Motor (Part Only)

### Product Dimensions & Weight (WxHxD)

Dimensions:  $23^{5}/_{8}$ " x  $33^{1}/_{2}$ " x  $26^{5}/_{8}$ "

Weight: 157 lbs

### Shipping Dimensions & Weight (WxHxD)

Dimensions:  $26^{1}/_{4}$ " x  $35^{1}/_{16}$ " x  $27^{7}/_{16}$ "

Weight: 161 lbs

ColorModel #UPC CodeWhiteWW22K6800AW887276126876

Matching Dryer (Electric)

White DV22K6800EW 887276124537

**Optional Stacking Kit** 

Sold separately SK-DH 887276151052