# WF42H5200AP

# Samsung Front-Load Washer

# 4.2 cu. ft. Capacity DOE

#### **Features**

- Steam Washing
- Smart Care
- Self Clean+
- VRT™
- Diamond Drum Design
- Direct Drive Motor
- 1200 rpm Maximum Spin Speed
- Internal Water Heater
- 9 Preset Wash Cycles
- 10 Options
- Garment+

# Convenience

- Child Lock
- Door Lock
- Dispenser Trays: Main Wash, Softener, Bleach



ENERGY STAR® rated: CEE Tier 3 MEF=3.20 WCF=2.90 95 kWh/yr





**Smart Care** 



Self Clean+

### **Available Colors:**



Platinum



# **Signature Features**

## STEAM WASHING

- Powerful steam removes stains.
- No pre-treatment needed.

#### **SMART CARE**

- Troubleshoot with your smartphone.
- Perform a quick diagnosis of your washer and dryer right from your smartphone.\*
- \*Available for iPhone 4/4S/5/SS and Galaxy S1/S2/S3/S4 NOTE/NOTE2.

## SELF CLEAN+

- New self-cleaning technology.
- Keeps your front load washer fresh without the use of harsh chemicals.
- Reminds you to run Self Clean+ every 40 cycles.
- Additional cleaning of the gasket.



Satisfaction with Clothes Washers" by J.D. Power and Associates. (5 Consecutive Years)

Ranked "Highest in Customer

# WF42H5200AP

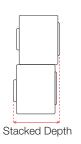
# Samsung Front-Load Washer

# **Installing Options**









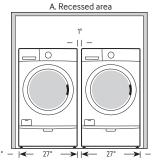
# **Installing Your Washer**

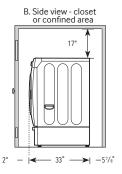
#### 1. Alcove or closet installation

MINIMUM CLEARANCES FOR CLOSET AND ALCOVE INSTALLATIONS:

Sides -1" Rear  $-5^{7}/8$ " Top -17" Closet Front -2"

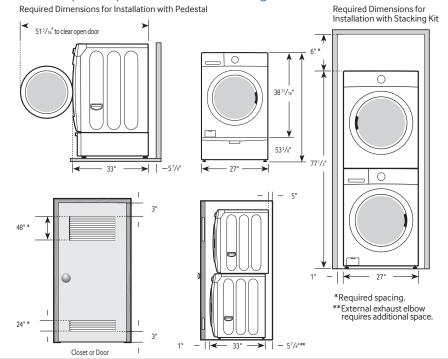
If the washer and dryer are installed together, the closet front must have at least a 72" unobstructed air opening. Your washer alone does not require a specific air opening.





# **Dimensions**

#### 2. With optional pedestal base or stacking kit



# 4.2 cu. ft. Capacity DOE

# 9 Preset Wash Cycles:

Normal, Heavy Duty, Permanent Press, Sanitize, Allergen, Bedding, Delicates, Quick Wash, Rinse and Spin

## 10 Options:

Steam, Self Clean+, Delay End, My Cycle, Extra Rinse, Extra Spin, Sound, Spin Only, Child Lock, Smart Care

## 4 Temperature Settings:

Hot, Warm, Eco Warm, Cold

# 4 Spin Settings:

High, Medium, Low, No Spin

## 3 Soil Settings:

Heavy, Normal, Light

### Dispenser Trays:

Main Wash, Softener, Bleach

#### Warranty

One (1) Year Parts and Labor Two (2) Years Control Board Three (3) Years Stainless Steel Drum Ten (10) Years Direct Drive Motor

#### Product Dimensions & Weight (WxHxD)

Dimensions:  $27" \times 38^{11}/_{16}" \times 33"$ 

Weight: 194 lbs

#### Shipping Dimensions & Weight (WxHxD)

Dimensions:  $29^{1}/_{4}$ " x  $41^{11}/_{16}$ " x  $34^{5}/_{8}$ "

Weight: 203 lbs

| Color    | Model#      | UPC Code     |
|----------|-------------|--------------|
| Platinum | WF42H5200AP | 887276963082 |
| White    | WF42H5200AW | 887276962993 |

## Matching Dryer (Electric/Gas)

| Platinum<br>White |   | 887276963204<br>887276963211 |
|-------------------|---|------------------------------|
| Platinum<br>White | 2 | 887276963235<br>887276963242 |

Actual color may vary. Design, specifications, and color availability are subject to change without notice. Non-metric weights and measurements are approximate.