



Wall Mounted Built-in Lavatory mixer

Rohl Modern Collection

BA351X (Cross Handles) **BA351L** (Lever Handles)

FEATURES

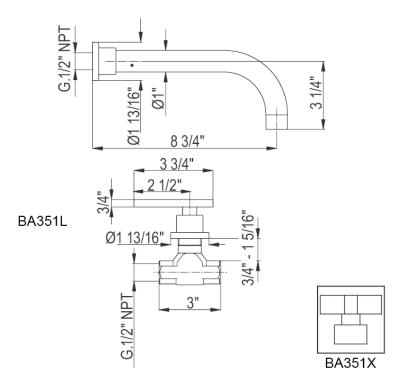
- Three hole wall mounted lav valves and spout
- No pop-up
- 3 x 1 3/8" hole cutouts
- 8 3/4" spout reach
- 2 x 1/4-turn ceramic disc valves
- Fixed spout
- Valve and spout made from solid brass
- Min. install depth: 3/4"
- Max. install depth: 1 3/8"
- Please note: assembly requires special fitting included with spout
- 1.2 GPM

COLORS/FINISHES

- Polished Chrome
- Polished Nickel
- Satin Nickel

WARRANTY

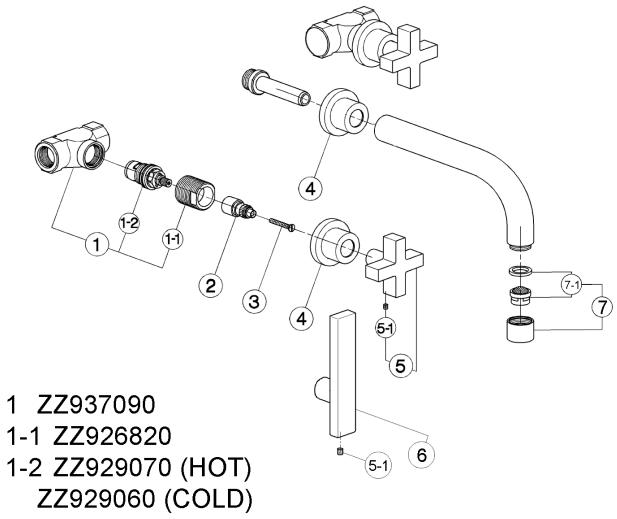
• Limited lifetime







BA351 Spare Parts

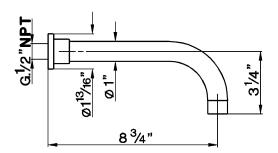


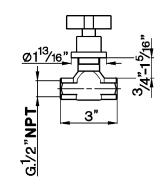
- 2 ZZ933320
- 3 ZZ933340
- 4 ZZ933330
- 5 ZZ937080
- 5-1 ZZ933280
- 6 ZZ942630
- 7 ZZ943610
- 7-1 ZZ503240

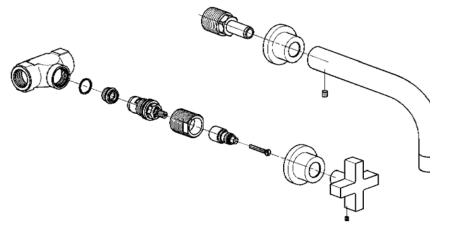


Installation Instructions

ASSEMBLING INSTRUCTION FOR ART. BA10351







COD. 0100410000 Ed.1.0

ROHL.

Authentic Luxury for Kitchen and Bath'

ROHL LLC 3 PARKER IRVINE, CA 92618-1605 USA TEL: 714-557-1933 FAX: 714-557-8635



Rubinetteria CISAL S.p.A.
28010 Pella frazione Alzo (Novara) – ITALY –
Via P.Durio, 160
Telefono 0322/918111 – Telefax 0322/969518 –
E-mail: cisal@cisal.it - www.cisal.it



Installation Instructions

Care and use for finishes

Country Bath Products are all authentic finishes that have not been coated with any product.

After each use, pat the fixture down to remove any excess water. This will prevent any water spotting or mineral build—up. Use only soft liquid soap and water to clean the surface. Use a soft brush to clean any gaps. Avoid any products that have ammonia or alcohol like Windex, 409 or Fantastik. These products can damage the finish leaving black or white spots. Never use an abrasive product like Softscrub, Comet, Ajax or Bon Ami.

For deep polishing we recommend Bruno's Wax for all finishings.

Tuscan Brass is a living finish and has no warranty. It will lighten with use. To extend the life of the finish, apply Bruno's Wax by patting it on, letting it dry and patting it off. Never rub or buff this finish.

WARNING: the use of cleaning products not recommended might irreparably harm the surfaces of the faucets which in such case are not covered by our warranty.

Limescale

The faucet is fitted with an aeration device in the Hot/Cold water outlet.

This may need occasional cleaning especially in hard water areas.

This is accomplished by unscrewing the outlet in a counter clockwise direction, dismantling and leaving the inner screen mesh immersed over night in vinegar or lemon juice.

Do not use chemical descaling liquids for this purpose.