



Pressure Balance Trim Without Diverter

ROHL Country Bath Collection

A1400LM (Metal Lever)

A1400XM (Cross Handle)

A1400LP (Porcelain Lever)

A1400LH (Hex Metal Lever)

A1400LC (Swarovski® Crystal Lever)

A1400XC (Swarovski®Crystal Cross Handle)

FEATURES

- Single handle control
- Coverplate, dome, and handle made from solid brass
- Trim for concealed pressure balance shower or bath valve
- Must order RMV-1 rough to complete package

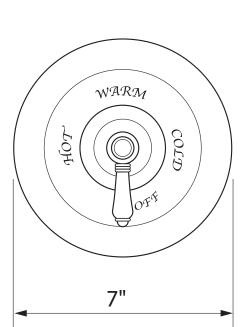
COLORS/FINISHES

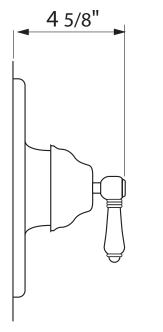
- Polished Chrome
- Polished Nickel
- Satin Nickel
- Tuscan Brass
- Inca Brass
- Old Iron*

WARRANTY

- Limited Lifetime*
- * No Warranty on Tuscan Brass Finish (TCB)

*Old Iron finish only available for A1400LM and A1400XM







A1400XM



A1400LH



A1400XC



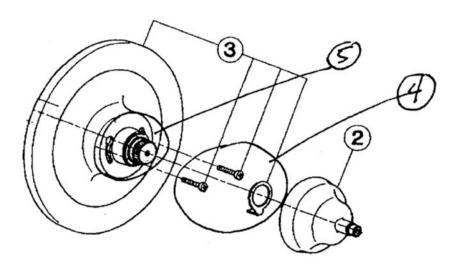
A1400LC

A1400LM & A1400LP

Consult your local ROHL showroom for additional information and specifications. For complete warranty details and a list of showrooms, go to www.rohlhome.com.



A1400 Spare Parts



MOUNTING SCREWS IN KIT 2303-1210

THERE ARE 2 PLASTIC PARTS
FOR THE TRIM AND ROUGH:
DRIVER 3103-1232
ATTACHED TO THE STEM ON THE ROUGH
INTERMEDIATE HANDLE ASSEMBLY 2303-0347
ASSEMBLED ON THE OUTSIDE OF THE TRIM PLATE

Parts List

2	Cover with spindle	ZZ931640
3	Escutcheon	ZZ931630
4	Hot Limit Stop	2103-1210
5	Intermidiate Handle Assembly	2303-0347

Lever Options

