

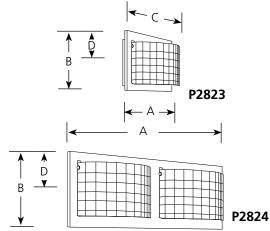
Incandescent Cliché Bath & Vanity

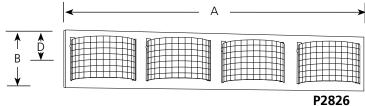
Type	
	-15WB
P2823	
P2824	
P2825	
P2826	П

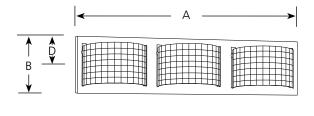
P2825

	n		

Catalog No.	Polished Chrome		Dimensions (Inches)				
		Lamping	<u>A</u>	<u>B</u>	<u>C</u>	<u>D</u>	
P2823	-15WB	1 Halogen (G9, 120V) 35w (included)	7-1/2	5-1/2	4-1/2	2-3/4	
P2824	-15WB	2 Halogen (G9, 120V) 35w (included)	14-7/8	5-1/2	4-1/2	2-3/4	
P2825	-15WB	3 Halogen (G9, 120V) 35w (included)	22-1/4	5-1/2	4-1/2	2-3/4	
P2826	-15WB	4 Halogen (G9, 120V) 35w (included)	29-3/4	5-1/2	4-1/2	2-3/4	
P2826	-15WB	4 Halogen (G9, 120V) 35w	29-3/4	5-1/2	4-1/2	2-3/4	







Specifications:

General

- Clear textured glass with etched diffuser panels
- Polished Chrome -15 plated finish
- Steel construction
- Companion Bath and Vanity, fixtures are available

Mounting

- Wall mount
- Back plate covers a standard 4" hexagonal recessed outlet box
- Mounting strap for outlet box included

Electrical

- Wedge base sockets (G9)
- Pre-wired

Labeling

• cCSAus Damp location listed

Progress Lighting 701 Millennium Blvd. Greenville, South Carolina 29607

www.progresslighting.com 03/13