

Compact Fluorescent Trim

8" Pro-Optic™ Alzak Open Wall Washer

2 Horizontal Lamps

Non-IC

Туре _____

-21A -22A

Recessed

P8113 🗆 🗆

F	in	is	h	

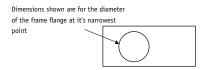
			Dimensions (Inches)				
Catalog No.	Clear Alzak	Gold Alzak	<u>A</u>	<u>B</u>	<u>C</u>		
P8113	-21A	-22A	9	7-3/4	7-1/8		

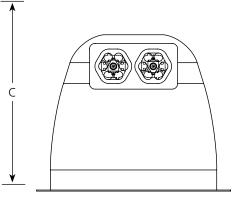
Maximum Ceiling Thickness: 1-1/4"

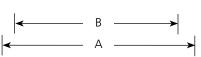
Ceiling Opening: 8-1/4" (see guide for retrofit)

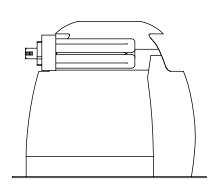
P182H

HOUSING COMPATIBILITY GUIDE					
ORDERING		8 INCH OPENING RANGE			
GUIDELINES		MIN	MAX		
REQUIRES SD HOUSING OPTION		7-15/16	8-1/8		
ALL STANDARD HOUSINGS		8-1/8	8-3/4		
ONLY P8130 SERIES TRIMS		8-3/4	9-1/8		









Lamp Wattage

Housing

New Construction	Retrofit	IC	Non-IC
P8232-EB	P182H-EB	N/A	2-32 or 42w Triple tube

Specifications:

<u>Flange</u>

- White painted metal flange Reflector
 - All aluminum construction
 - One piece construction with integral white painted flange
 - No light leaks around trim flange
 - Socket box mounts to trim for optimum performance and consistent lamp position
 - Reflector retention accomplished by spring clips located in aperture of housing
 - Anodized Alzak finish

<u>Kicker</u>

- Clear diffuse anodized finish
- Mounted in a regressed frame
- Minimal high angle brightness <u>Labeling</u>
 - cCSAus listed for damp locations
 - Non-IC rated

Progress Lighting 701 Millennium Blvd. Greenville, South Carolina 29607

www.progresslighting.com Rev.8/10



P8232-EB/P8113-21A

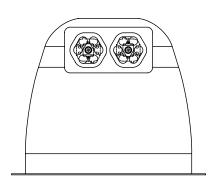
8" Pro-Optic Alzak Wall Washer

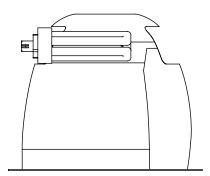
Report No. 847A-PR

No. Lamps: 2 Type: 2-CF32DT/E/IN/827-SLYVAN Lumens: 4800

Fixture Efficiency: 58.8%

S/MH Ratio: 1.0 (0°) 1.7 (90°)





INITIAL FOOTCANDLE READINGS

Two Feet from Wall							
Dist from	Tv	vo Foot Cente	ers	Three Foot Centers			
Ceiling	Fixture	Mid Point	Fixture	Fixture	Mid Point	Fixture	
1	93.9	90.6	93.9	74.0	48.7	74.0	
2	96.5	99.7	96.5	61.4	69.5	61.4	
3	82.5	82.4	82.5	54.5	56.6	54.5	
4	67.9	67.3	67.9	46.0	46.3	46.0	
5	54.2	53.1	54.2	36.9	36.2	36.9	
6	42.2	41.7	42.2	29.6	29.6	29.6	
7	32.7	32.4	32.7	23.7	23.6	23.7	
8	25.7	25.1	25.7	19.5	19.4	19.5	
9	20.6	20.2	20.6	16.0	15.9	16.0	

Three Feet from Wall							
Dist from	Three Foot Centers			Four Foot Centers			
Ceiling	Fixture	Mid Point	Fixture	Fixture	Mid Point	Fixture	
1	28.6	25.5	28.6	25.1	15.4	25.1	
2	45.0	46.0	45.0	35.7	32.2	35.7	
3	43.0	45.9	43.0	29.9	36.9	29.9	
4	40.0	39.7	40.0	28.8	31.4	28.8	
5	35.5	35.3	35.5	26.8	26.8	26.8	
6	31.1	31.0	31.1	23.5	23.6	23.5	
7	27.0	26.6	27.0	20.4	20.4	20.4	
8	23.1	22.7	23.1	17.7	17.7	17.7	
9	19.6	19.4	19.6	15.2	15.3	15.2	