

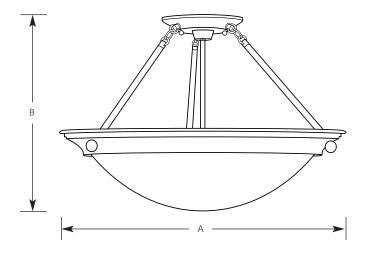
# Compact Fluorescent

# **Eclipse Collection**Standard Ballast

## Close-to-Ceiling

Туре			
	-10	-13	
P3570			

	Finish					
	Polished	Brushed			Dimensions (Inches)	
Catalog No.	Brass	Steel	Lamping	Socket	Α	В
P3570	-10	-13	3-13w Twin CF	GX23	19-3/8	13-1/4



## Specifications:

## <u>General</u>

- Semi-flush mount design
- Steel construction with Polished Brass (-10) or Brushed Steel (-13) finish
- Satin white glass
- Ideal for 9-foot ceilings or higher
- Companion foyer, flush mount and wall sconce

## Mounting

- Ceiling mount
- Covers outlet box
- Mounting strap for outlet box included
- Canopy 5-1/2" dia.

#### Electrical

- 120V, HPF ballasts
- Pre-wired

## Labeling

• UL-CUL listed

Progress Lighting 701 Millennium Blvd. Greenville, South Carolina 29607



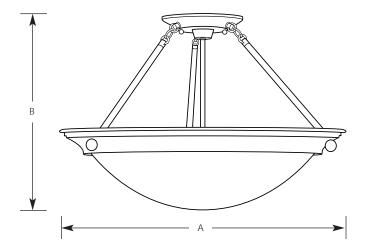
# Compact Fluorescent

# **Eclipse Collection**Energy Star

## Close-to-Ceiling

Туре			
	-10STR	-13STR	
P3570			

	Finish				
	Polished	Brushed		Dimensions (Inches)	
Catalog No.	Brass	Steel	Lamping	Α	В
P3570	-10STR	-13STR	3-13w Quad CFL	19-3/8	13-1/4
			(4 Pin)		



## Specifications:

## <u>General</u>

- Satin white glass
- · Semi-flush design
- Polished Brass (-10) or Brushed Steel (-13) plated finishes
- Units comply with Energy Star requirements
- Ideal for 9-foot ceilings or higher
- Steel construction
- Companion foyer, flush mount and wall sconce

#### Mounting

- · Ceiling mount
- 5-1/2" dia. canopy covers a standard 4" octagonal recessed outlet box
- Mounting strap for outlet box included

#### **Electrical**

- Pre-wired
- 120v NPF electronic ballast
- G24q-1 sockets

## Labeling

• UL-CUL listed



Progress Lighting
Post Office Box 5704
Spartanburg, South Carolina
29304-5704



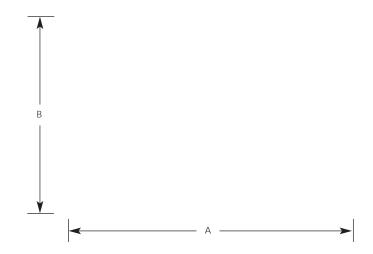
# Compact Fluorescent

# **Eclipse Collection**Electronic Ballast

## Close-to-Ceiling

Туре			
-10EB	-11EB	-13EB	
P3562 🗌			

		Finish					
	Polished Antique Brush					Dimensions (Inches)	
Catalog No.	Brass	Brass	Steel	Lamping	Socket	Α	В
P3570	-10EB	-11EB	-13EB	3-13w Quad CF (4 pin)	GX24q-1	19-3/8	13-1/4



## Specifications:

## <u>General</u>

- Semi-flush mount design
- Steel construction with Polished Brass (-10) or Brushed Steel (-13) finish
- Satin white glass
- Ideal for 9-foot ceilings or higher
- Companion foyer, flush mount and wall sconce

## Mounting

- · Ceiling mount
- Covers outlet box
- · Mounting strap for outlet box included
- Canopy 5-1/2" dia.

#### Electrical

- 120/277V, HPF electronic ballast
- Pre-wired

#### Labeling

• UL-CUL listed

Progress Lighting
Post Office Box 5704
Spartanburg, South Carolina
29304-5704