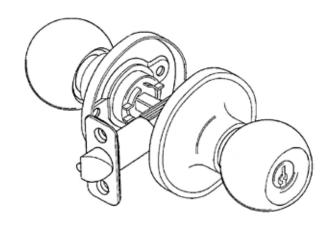


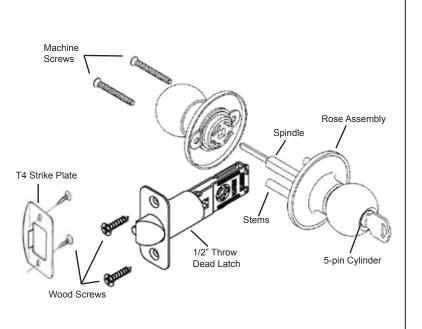
Specifications		
Door Prep.	Cross Bore: 2-1/8", Edge: 1"	
Latch Backset	Exterior: 2-3/8" round corner deadlatch standard on all exterior function knobs. Interior: 2-3/8" round corner plainlatch standard on all interior function knobs.	
Door Thickness	1-3/8" to 1-3/4" standard.	
Cylinder	5-pin "KW" keyway solid brass cylinder.	
Faceplate	1x2-1/4" round corner standard.	
Strike Plate	2-1/4x1-3/4" full lip round corner standard.	
Handing	Non-Handed.	
Bolt	1/2" throw for all function	
ANS/BHMA	A 156.2 Grade 3	

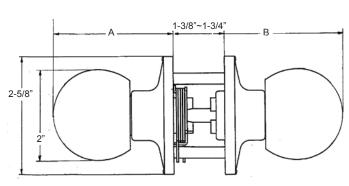
Function	Description	
Entry	Both Knobs locked or unlocked by key outside or turnpiece inside.	
Privacy	Both knobs locked or unlocked by turnpiece inside. Outside knob unlocked by coin or screwdriver.	
Bathroom-Split Finish	Same function as privacy above. Inside knob polished chrome.	
Passage/Hall & Closet	Both knobs always free	
Half Dummy Trim, Surface Mounted	For doors where only pull is required.	
Storeroom	Outside locked only while key is turned. Inside always free. Cylindrical lock only.	

^{*}Finish Availability - US 3, 5, 10B, 15, 15A, 26, 32D, L03

Saturn Series







*Above Line Drawing Is Passage Function Knobset

www.pamexinc.com

Function	Length (A)	Length (B)
Entry	2-1/2"	2-5/8"
Privacy	2-1/2"	2-5/8"
Passage	2-11/16"	2-11/16"