# OmniaIndustries.com | 973.239.7272

# PRODUCT DATA

## **Knob and Lever Latchsets**

- Will fit 21/8" bore.
- For residential and commercial use. Consult with OMNIA for commercial applications.
- 2<sup>3</sup>/<sub>8</sub>" and 2<sup>3</sup>/<sub>4</sub>" backsets available.
- Supplied for 2\%" backset and 1\%" door thickness unless otherwise specified.
- All lever latchsets are ADA approved.

### **Concealed Screw Roses:**

25/8" dia. x 3/8" proj.
25/4" dia. x 3/4" proj.
25/8" sq. x 7/16" proj.
25/8" dia. x 7/16" proj.
25/8" dia. x 1/2" proj.
25/8" dia. x 1/2" proj.
25/4" dia. x 1/2" proj.

Roses have been specifically designed for use with the knobs and levers with which they are shown in this catalog. Each set consists of solid brass knobs or levers, concealed screw finished roses, metal thru-bolting rose cassette, latch, strike, dust box, faceplate, spindle, all necessary mounting screws, installation template and instructions.

### **About our Tubular Latch**

- All dimensions are standard to fit existing bores for replacement installations.
- Tough, non-rusting materials used throughout. Face covers and strikes are solid brass. No. 013 "T" strike supplied as a standard or No. 014 "Full Lip" strike as an option. Specify when ordering.
- Critical interior parts are made of solid brass.
- For over five decades OMNIA's latches have been opening and closing millions of doors all around the world.
- 28° rotation to retract latch.

Knob Latches (7 mm hub)

105KPA38: 23/8" backset, passage

knob latch

105KPA34: 2<sup>3</sup>/<sub>4</sub>" backset, passage

knob latch

106KPR38: 23/8" backset, privacy

knob latch

106KPR34: 2<sup>3</sup>/<sub>4</sub>" backset, privacy

knob latch

Lever Latches (7 mm hub)

105LPA38: 2¾" backset, passage

lever latch

105LPA34: 2<sup>3</sup>/<sub>4</sub>" backset, passage

lever latch

106LPR38: 23/8" backset, privacy

lever latch

106LPR34: 2<sup>3</sup>/<sub>4</sub>" backset, privacy

lever latch

NO. 019

The above part numbers should be used when ordering latch only.

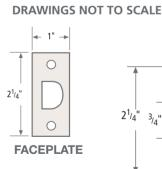


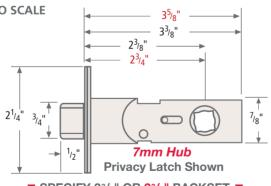






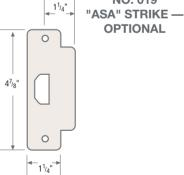
All OMNIA lever latchsets meet ADA accessibility requirements.



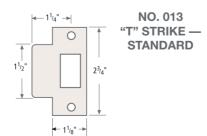


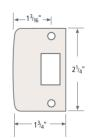
■ SPECIFY 23/8" OR 23/4" BACKSET. ■











NO. 014 "FULL LIP" STRIKE — **OPTIONAL** 

# **OMNIA**

# PRODUCT DATA

# **Sub-Rose Cassette Features**

Metal sub-roses feature self-aligning thru-bolts. Spring-assisted outside and inside. Three spring tensions are available: Knob Strength, Lever Strength and Heavy Duty Lever Strength.


#982/K Sub-Rose Cassette: Knob Strength Spring

#982 Sub-Rose Cassette: Lever Strength Spring

#982/HD Sub-Rose Cassette: Heavy Duty Lever

Strength Spring

#982/PD Sub-Rose Cassette: Pair Dummy



Component parts Ea & Eb as shown below.

Applies to: **OMNIA MODERN OMNIA** TRADITIONS

The CLASSICO Collection


# **Latchset** — **Exploded To Show Detail**

- A) Door Knob/Lever (2)
- B) Set Screw (2)
- C) Nylon Threaded Washer (2)
- D) Finished Rose (2)
- Ea) Metal Spring Assist Sub-Rose
- Eb) Metal Spring Assist Sub-Rose
- F) Spindle (Teardrop groove positioned towards set screw)

- I) Privacy Locking Block

- K) Tubular Latch Faceplate
- **Tubular Latch Strike Plate**
- M) Tubular Latch Dust Box
- N) Thru-Bolt Machine Screws
- O) Washer Installation Tool





# PRODUCT DATA



## **Functions**

**Passage:** Latch operates by lever (or knob) from either side of door. Uses 7mm solid spindle.

**Privacy:** Latch operates by lever from either side of door. Push button on interior rose engages privacy; emergency release hole is on exterior rose. Turning inside lever will release privacy and retract latchbolt. For bathroom or bedroom. Uses 7mm split spindle.

**Pair Dummy:** Trim on both sides of door. Lever with thru-bolted, concealed screw rose set.

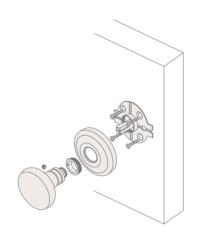
**Single Dummy:** Lever trim on one side of the door only. Available for surface mounting or thru-bolting.

Dummy applications not recommended for commercial use.

# Single or Pair Dummy Roses Single Dummy Rose

1. Surface Mounted Concealed Screws

No screws are exposed. Shipped unassembled.

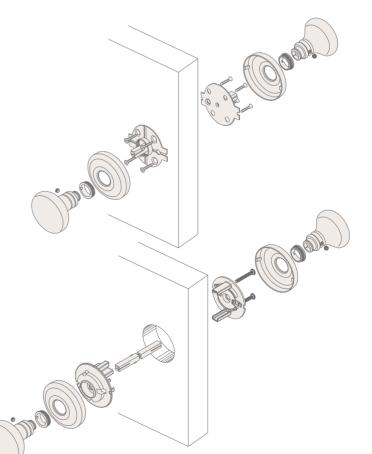


# **Pair Dummy Rose Options**

1. Surface Mounted Concealed Screws

No screws are exposed. Shipped unassembled.

2. Dummy for 2 1/8" bore.



Applies to:

MNIA MODERN

MNIA TRADITIONS

CLASSICO Collection

For Prodigy & MNIA Stainless Steel see applicable catalogs

