

Features

- Solid brass construction
- Two-post design
- Complements Bevelle product series

Codes / Standards Compliance Meets or exceeds the following at date of manufacture: • All applicable US Federal and State material regulations

BEVELLE

29-36

Also 29-37, 29-38, 29-40

Grab Bar

Colors / Finishes

- 15: Polished Nickel
- 15S: Satin Nickel
- 26: Polished Chrome
- 10B: Oil Rubbed Bronze

• Other: Refer to the Newport Brass catalog for additional color/finish options.

Specified Model

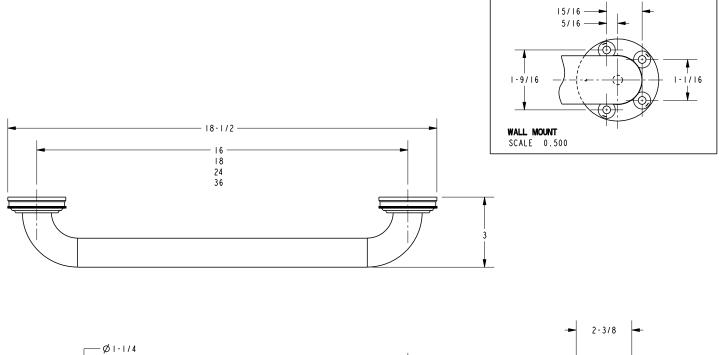
Model	Description	Colors Finishes
29-36	16" Grab Bar	□ 15 □ 155 □ 26 □ 10B □ Other
29-37	18" Grab Bar	□ 15 □ 155 □ 26 □ 10B □ Other
29-38	24" Grab Bar	□ 15 □ 155 □ 26 □ 10B □ Other
29-40	36" Grab Bar	□ 15 □ 155 □ 26 □ 10B □ Other

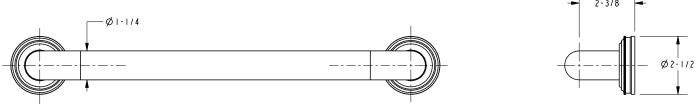
Product Specification: Add "Length Indicator and Color / Finish" suffix to Model number, below.

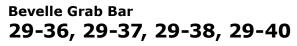
The Grab Bar shall be made of solid brass construction. Grab Bar shall complement Newport Brass Bevelle product series. Grab Bar shall be Newport Brass Model 29-____/____.

29-36, 29-37, 29-38, 29-40

Product Dimensions (units are in inches)









page 2 of 2 spec_29-36, 29-37, 29-38, 29-40

t: 949.417.5207 | www.newportbrass.com ©2010 Brasstech, Inc.