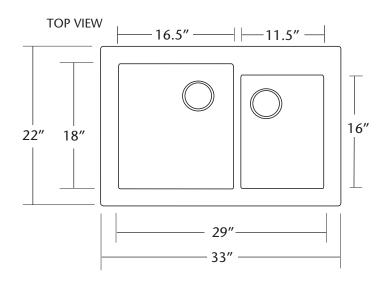
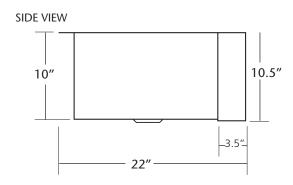


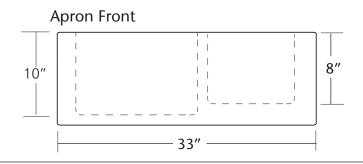
Tel: 800.786.0862 Fax: 805.546.8248 www.nativetrails.net

SPECIFICATIONS FOR

FARMHOUSE DUET









CPS276- Antique CPS576- Brushed Nickel

PRODUCT DETAILS

* 33" x 22" x 10.5" OD

* Lg Basin: 16.5" x 18" x 10" ID * Sm Basin: 11.5" x 16" x 8" ID

- * Hand hammered 16 gauge recycled copper
- * Apron extends 3.5" on sides
- * 3.5" drain opening
- * Dimensions are not exact and may vary $\pm \frac{1}{2}$ "

INSTALLATION

* Undermount

COORDINATING PRODUCTS

* Drains: DR320 or DR340

* Bottom Grid: GR976 & GR975

* Rinsing Basket: GR878

STANDARDS COMPLIANCE

* IAPMO Listed / cUPC

IMPORTANT

Due to the handcrafted nature of this product, it will vary in finish, texture, hammering, andother details. Dimensions may vary up to 1/2". We strongly recommend that youwait for the actual product before makingany installation cuts.