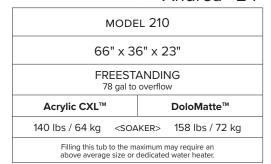
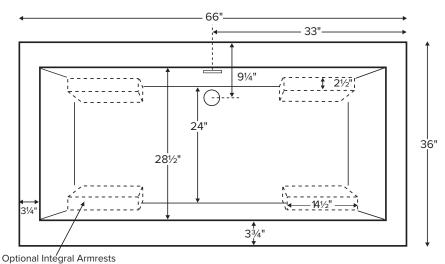


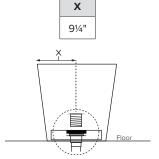
Features an integrated overflow

Andrea® 24



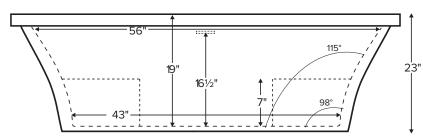


Drain Rough-In Measurement



Requires use of a wall-mounted or freestanding tub filler.

Shown as Soaker.



ELECTRICAL COMPONENTS & SPECIFICATIONS

Hydrotherapy Package	Components Included	110V GFCI
Air Massage	heated blower	1-15 amp
Air Massage Elite	heated blower, chromatherapy	1-15 amp

- Electrical requirements may change with the addition of optional therapy components. See specific option details or installation information.
- CSA Certified C/US; ANSI Z124.1 and ANSI 112.19.7

IMPORTANT ORDERING & INSTALLATION INFORMATION:

- · Before ordering or installing, please consider future access to equipment.
- No access panel. Tub features slotted integrated overflow with toe tap drain.
- Air baths require job site preparations for remote mounting the blower and required check valve. Check valve must be installed higher than the rim of the tub.
- Hydrotherapy equipment may ship loose for remote installation depending on tub model. See package content on the following page for details.
- Radiance placed on floor locations will affect placement of air jets.
- Faucet valves cannot be installed on this tub model.
- All tubs are in accordance with CSA B45.5/IAPMO Z124 standard and compliant with ASTM C 1028-07 coefficient of friction. Dolomatte meets ANSI A137.1/A326.3 coefficient of friction and AS HB198:2014 pendulum slip resistance testing.

- Before discarding tub crate, check for accessories that may be packaged inside.
 All product measurements are +1/2".
 Specifications and configurations are subject to change without notice.
 Measurements herein supersede all others published prior to publication date below.

See the Installation & Operation Manual for more details. MTI's Customer Service: Monday-Friday 8am-6pm EST 800-783-8827 or service@mtibaths.com



Andrea® 24 MODEL 210 66" x 36" x 23"

Hydrotherapy	Package Contents	Acrylic CXL™		DoloMatte™	
Packages	rackage Contents	Part #	MSRP	Part #	MSRP
Soaker	Soaking bath - no jets; includes a pre-leveled foam base. Integrated slotted overflow with toe-tap drain in chrome.	S210	\$6,020	S210DM	\$6,820
Air Massage	20 air jets, heated air blower, pre-leveled foam base. Blower and control boxes must be remote located. Integrated slotted overflow with toe-tap drain in chrome.	AST210	\$9,380	AST210DM	\$10,180
Air Massage Elite	30 air jets, heated air blower, Chromatherapy LED lighting, Spa Mode, pre-leveled foam base. Blower and control boxes must be remote located. Integrated slotted overflow with toe-tap drain in chrome.	AE210	\$11,270	AE210DM	\$12,070

RECOMMENDED SENSORY THERAPIES

Chromatherapy

(LE) **\$730** underwater lighting 2 LED lights included

Audiotherapy

(STEREOBT) **\$1,260** 2 transducers with bluetooth and amplifier (BTREMOTE) **\$515** bluetooth remote

(STEREOH202) **\$1,525** 4 transducers amplifier not included

Thermaltherapy

(RAD100) **\$1,470** Radiance® 2 heated zones included

Options

Must be ordered at time of purchase.

Standard Colors White (CWH) DoloMatte available in matte white only.

Biscuit (CBS) Not available for DoloMatte.

Please call for availability of special colors.

Quick Ship reduces lead time (QSPRI) \$400

Please call for availability

Textured, Slip-Resistant Bottom (TXTBTM) \$105

Integral Armrests - 2 pair (INTARM2) \$275

Accessories

Pillows from \$150

Teak Bath Mat (TKMAT3018) \$740

Custom sizes also available. Contact MTI for details and pricing.

Teak Tub Tray

Slatted (TK-TRAY1) \$455 Solid (TK-TRAY2) \$520

Teak Seat (TK-REMSEAT) \$620

For use with armrests only.

Floor-Mounted High-Flow Tub Filler two designs available

Contemporary

Chrome (FILLC) \$1,480

Brushed Nickel (FILLBN) \$1,710

Traditional

Chrome (FILLTC) \$1,505

Brushed Nickel (FILLTBN) \$1,745

Faucet Stand SculptureStone® Standard

Small 3-hole capacity **14**1/4" **w x 21**3/4" **h**

Matte (STAND) \$670

Large 5-hole capacity 22" w x 213/4" h

Matte (STANDL) \$790

+\$400 gloss finish upcharge (SSGLOSSSNK)

Drains & Overflow Kits *Must be ordered at time of purchase*

Integrated Overflow with Toe Tap Slotted Overflow

PVC drain - Chrome (SLOTIOC) included

Finish Upcharge

White (SLOTIOWHU) \$65

Brushed Nickel (SLOTIOBNU) \$65

Polished Nickel (SLOTIOPNU) \$105

Round Overflow

Chrome (RIOC) may substitute slotted overflow

Finish Upcharge

White (RIOWH) \$120

Brushed Nickel (RIOBN) \$120

Polished Nickel (RIOPN) \$120

Brass Tailpiece (WIOBS) \$70

May be ordered separately