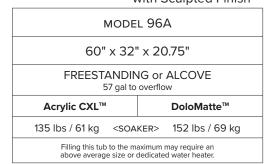
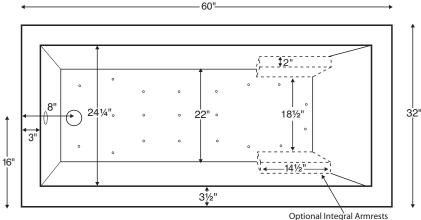


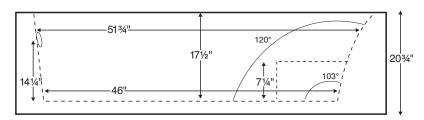
Available as a freestanding model or finished on 1, 2 or 3 sides for various installation applications.

Andrea® 6 with Sculpted Finish®





The Sculpted Finish process does not allow enough space for mounting fixtures on the tub deck. Shown as Air Bath



ELECTRICAL COMPONENTS & SPECIFICATIONS GFCI/110V Hydrotherapy Package Components Included Microbubbles Microbubbles pump 1-15 amp Air Massage heated blower 1-15 amp Microbubbles with Air Microbubbles pump, heated 1-20 amp blower Air Massage Elite heated blower, chromatherapy 1-15 amp Microbubbles with Microbubbles pump, heated 2-15 amp Air Elite blower, chromatherapy

Electrical requirements may change with the addition of optional therapy components. For more information go to mtibaths.com.

CSA Certified C/US; ANSI Z124.1 CSA Certified C/US; ANSI 112.19.7

See the Installation & Operation Manual for more details. MTI's Customer Service: Monday-Friday 8am-6pm EST 800-783-8827 or service@mtibaths.com

- · Options and accessories may be packaged inside the tub crate. Always check

- Specifications and configurations are subject to change without notice Measurements herein supersede all others published prior to publication date below.

CSA # MTDS-96A CSA # MTDS-96D

- packaging before discarding.

 All product measurements are ±1/2".

IMPORTANT ORDERING & INSTALLATION INFORMATION

- Before ordering or installing, please consider future access to equipment.
- Unless ordering Sculpted Finish on 4 sides, please include a diagram specifying which sides will need to be finished, along with location of optional tile flange(s).
- · Overflow is factory installed for provided toe tap drain.
- · When ordering an air bath, the air blower must be remote mounted.
- \bullet Microbubbles system components must be installed on a non-Sculpted Finish side. Components will extend beyond the perimeter of the tub. Call MTI for specific details regarding the desired installation before placing the order.
- Radiance placed on floor locations will affect placement of air jets.
- Hydrotherapy equipment may ship loose for remote installation. See package content on the following page for details.
- · Faucet valves cannot be installed on this tub model.



Andrea® 6 with Sculpted Finish® MODEL 96A 60" x 32" x 20.75"

Hydrotherapy Packages	Package Contents	Sculpted Finish Sides	Acrylic CXL [™]		DoloMatte™	
			Part #	MSRP	Part #	MSRP
Soaker	Soaking bath - no jets, pre-leveled foam base, factory installed rectangular overflow with toe tap drain	4-sides sculpted	S96A4	\$9,385	S96D4	\$10,135
		3-sides sculpted	S96A3	\$8,670	S96D3	\$9,420
		2-sides sculpted	S96A2	\$6,965	S96D2	\$7,715
		1-side sculpted	S96A1	\$6,545	S96D1	\$7,295
Microbubbles	1 infusion port, microbubbles pump, pre-leveled foam base, factory installed rectangular overflow with toe tap drain	4-sides sculpted	n/a	n/a	n/a	n/a
		3-sides sculpted	M96A3	\$11,990	M96D3	\$12,740
		2-sides sculpted	M96A2	\$10,285	M96D2	\$11,035
		1-side sculpted	M96A1	\$9,865	M96D1	\$10,615
Air Massage	20 air jets, heated air blower, pre-leveled foam base, factory installed rectangular overflow with toe tap drain	4-sides sculpted	AST96A4	\$13,035	AST96D4	\$13,785
		3-sides sculpted	AST96A3	\$12,320	AST96D3	\$13,070
		2-sides sculpted	AST96A2	\$10,615	AST96D2	\$11,365
		1-side sculpted	AST96A1	\$10,195	AST96D1	\$10,945
Air Massage Elite	30 air jets, heated air blower, Chromatherapy LED lighting, Spa Mode, pre-leveled foam base, factory installed rectangular overflow with toe tap drain	4-sides sculpted	AE96A4	\$14,935	AE96D4	\$15,685
		3-sides sculpted	AE96A3	\$14,220	AE96D3	\$14,970
		2-sides sculpted	AE96A2	\$12,515	AE96D2	\$13,265
		1-side sculpted	AE96A1	\$12,095	AE96D1	\$12,845
Microbubbles with Air Massage	1 infusion port, microbubbles pump, 20 air jets, heated air blower, pre-leveled foam base, factory installed rectangular overflow with toe tap drain	4-sides sculpted	n/a	n/a	n/a	n/a
		3-sides sculpted	ASTM96A3	\$15,040	ASTM96D3	\$15,790
		2-sides sculpted	ASTM96A2	\$13,335	ASTM96D2	\$14,085
		1-side sculpted	ASTM96A1	\$12,915	ASTM96D1	\$13,665
Microbubbles with Air Massage Elite	1 infusion port, microbubbles pump, 30 air jets, heated air blower, Chromatherapy LED lighting, Spa Mode, pre-leveled foam base, factory installed rectangular overflow with toe tap drain	4-sides sculpted	n/a	n/a	n/a	n/a
		3-sides sculpted	АЕМ96А3	\$16,840	AEM96D3	\$17,590
		2-sides sculpted	АЕМ96А2	\$15,135	AEM96D2	\$15,885
		1-side sculpted	AEM96A1	\$14,715	AEM96D1	\$15,465

Microbubbles system components must be installed on a non-Sculpted Finish® side.

Components will extend beyond the perimeter of the tub. Call MTI for specific details regarding the desired installation before placing order.

For more customized applications, additional hydrotherapies may possibly be integrated in Sculpted Finish® tubs, depending on the types of therapy and the installation application. Visit **mtibaths.com** or call MTI at 800.783.8827.

RECOMMENDED SENSORY THERAPIES

Chromatherapy

(LE) **\$800** underwater lighting 2 LED lights included

Audiotherapy

(STEREOBT) **\$1,390** 2 transducers with bluetooth and amplifier (BTREMOTE) **\$600** bluetooth remote

(STEREOH202) **\$1,575** 4 transducers amplifier not included

Thermaltherapy

(RAD100) **\$1,595** Radiance® 2 heated zones included



For more information on options and accessories go to Acrylic Tub Options on mtibaths.com

Andrea® 6 with Sculpted Finish® MODEL 96A

Options Must be ordered at time of purchase.

Standard Color White, gloss finish only (CWH)

Textured, Slip-Resistant Bottom (TXTBTM) \$105 Compliant with ASTM C 1028-07 friction coefficient.

Ozonator (OZONE) \$515

Integral Armrests - 1 pair (INTARM) \$140 end drain tub models Integral Armrests - 2 pair (INTARM2) \$295 center drain tub models

Installation Options Must be ordered at time of purchase.

Tile Flange

Factory Installed rigid ABS 1 Side (TFK1) **\$175**

2 Sides (TFK2) \$185 3 Sides (TFK3) **\$200**

Field Install Kit (TFKNI) \$185 Includes rigid ABS & adhesive **IMPORTANT**: Must specify flange location(s) on order of Factory-Installed

Accessories

Pillows from \$180

Teak Bath Mat (TKMAT3018) \$815

Custom sizes also available. Contact MTI for details and pricing.

Teak Tub Tray

Slatted (TK-TRAY1) \$500 Solid (TK-TRAY2) \$570

Teak Seat (TK-REMSEAT) \$660

For use with armrests only.

Floor-Mounted High-Flow Tub Filler two designs available

Contemporary

Chrome (FILLC) \$1,480 Brushed Nickel (FILLBN) \$1,710 Traditional

Chrome (FILLTC) \$1,505 Brushed Nickel (FILLTBN) \$1,745

Drains & Overflow Kits Must be ordered at time of purchase

Toe Tap with Rectangular Overflow - PVC Drain Kit

Overflow is factory installed

Chrome (WOTRC) included

Brushed Nickel (WOTRBNU) substitute free of charge

White (WOTRWU) \$55 finish upcharge

Brass Body for Rectangular Overflow with Toe Tap

(WOTRSBU) \$480 upcharge

Slim-Line Overflow with Toe Tap Drain Must be ordered at time of purchase

- · May upgrade rectangular overflow to Slim-Line Overflow
- · Low profile overflow is factory installed
- Overflow measures 4.5" x 1"
- · Provides a deeper soak
- Not available for commercial applications

Slim-Line Overflow with Toe Tap Drain

PVC Drain

Chrome (SLOTC) \$500

Brushed Nickel (SLOTBN) \$530

Polished Nickel (SLOTPN) \$555 White (SLOTW) \$430

Slim-Line Overflow with Toe Tap Drain

Solid Brass Drain

Chrome (SLOTSBC) \$930

Brushed Nickel (SLOTSBBN) \$935

Polished Nickel (SLOTSBPN) \$935

White (SLOTSBW) \$965



Rectangular overflow included



Optional Slim-Line overflow