



Melinda 6

MODEL #: 182

71.25" x 35.5" x 23.5"

Optional pedestal: 56" x 35.25" x 3"

GENERAL SPECIFICATIONS

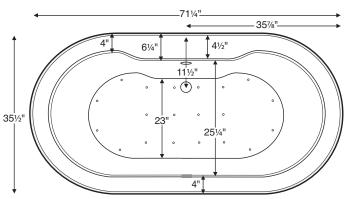
Material - Acrylic

Installation - Freestanding

Soaker Weight - 121 lbs / 55 kg

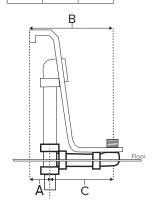
Maximum Fill - 90 gal to overflow NOTE: Filling this tub to the maximum may require an

above average size or dedicated water heater.

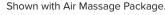


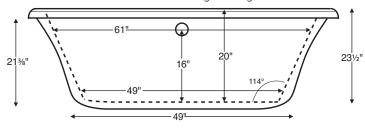
Drain Rough-In Measurements


Α	В	С
5½"	111/2"	6"



The Melinda 6 features a 4.5"-wide flat deck on the drain side for mounting faucetry.









ELECTRICAL COMPONENTS & SPECIFICATIONS

Required Electrical Service - 110 Volt

·			
Hydrotherapy Package	Components Included	GFCI	
Air Massage	heated blower	1-15 amp	
Air Massage Elite	heated blower, chromatherapy	1-15 amp	

Electrical requirements may change with the addition of optional therapy components.

See specific option details or installation information. CSA Certified C/US; ANSI Z124.1 and ANSI 112.19.7

See the Installation & Operation Manual for more details. MTI's Customer Service: Monday-Friday 8am-6pm EST

800-783-8827 or service@mtibaths.com

- Before discarding tub crate, check for accessories that may be packaged inside.
 All product measurements are +1/2".
 Specifications and configurations are subject to change without notice.
 Measurements herein supersede all others published prior to publication date below.

IMPORTANT ORDERING & INSTALLATION INFORMATION:

- Before ordering or installing, please consider future access to equipment.
- This tub comes equipped with an access panel to facilitate installation of valves and the waste and overflow.
- Optional pedestal ring does not increase the height of the tub.
- Air baths require job site preparations for remote mounting the blower.
- Hydrotherapy equipment may ship loose for remote installation depending on tub model. See package content on the following page for details.
- MTI will eliminate the access panel upon request. Installation will be more difficult.
- Radiance placed on floor locations will affect placement of air jets.



Designer Collection Tubs

Melinda 6

MODEL #: 182 71.25" x 35.5" x 23.5"

Hydrotherapy Packages	Package Contents	Part #	MSRP
Soaker	Soaking bath - no jets; includes a pre-leveled foam base.	S182	\$4,600
		With Pedestal - S182 + BASE182	\$5,600
Air Massage	20 air jets, heated air blower, pre-leveled foam base. Blower and control boxes must be remote located.	AST182	\$7,500
		With Pedestal - AST182 + BASE182	\$8,500
Air Massage Elite	30 air jets, heated air blower, Chromatherapy LED lighting,	AE182	\$9,275
	Spa Mode, pre-leveled foam base. Blower and control boxes must be remote located.	With Pedestal - AE182 + BASE182	\$10,275

RECOMMENDED SENSORY THERAPIES

Chromatherapy

(LE) \$640 underwater lighting 2 LED lights included

Audiotherapy

(STEREOBT) \$1,175 2 transducers with bluetooth and amplifier (BTREMOTE) \$490 bluetooth remote

(STEREOH202) \$1,135 4 transducers amplifier not included

Thermaltherapy

(RAD100) \$1,190 Radiance® 2 heated zones included

Options

Must be ordered at time of purchase.

Standard Colors White (CWH) Biscuit (CBS)

Please call for availability of special colors.

Quick Ship reduces lead time (QSPRI) \$380

Please call for availability

Textured, Slip-Resistant Bottom (TXTBTM) \$100

Compliant with ASTM C 1028-07 friction coefficient.

Virtual Spout high-flow integrated tub filler (FPMJ) \$350

Grab Bars from \$300 (1 set of 2)

Grab bars are factory installed to the left and right of the overflow. Go to Acrylic Tub Options on mtibaths.com for details before ordering.

Color and finish selections vary

Decorative Towel Bar

Chrome (CHTOWEL) \$520, Brushed Nickel (BNTOWEL) \$520

Accessories

Pillows from \$145

Teak Bath Mat (TKMAT3018) \$390

Custom sizes also available. Contact MTI for details and pricing.

Concealed Blower Box

Oak (BBOAK) \$920, Cherry (BBCH) \$920, Maple (BBMAP) \$920

Drains & Overflow Kits

Cable Driven

Drain Finishes - PVC Drain Kit White/Biscuit (WOCDW) \$345 Chrome (WOCD) \$325 Brushed Nickel (WOCDBN) \$395 Polished Nickel (WOCDPN) \$515 Oil-Rubbed Bronze[†] (WOCDOR) \$525 Polished Brass (WOCDBR) \$505 Special Finishes* (WOCDSF) \$835

Toe Tap Round Overflow - PVC Drain Kit

Brushed Nickel (WOTTBN) \$325 Polished Nickel (WOTTPN) \$340 Special Finishes* (WOTTSF) \$970 Round Overflow - Solid Brass Drain Chrome (WOTTSBC) \$755 Brushed Nickel (WOTTSBBN) \$755 Polished Nickel (WOTTSBPN) \$755

Toe Tap Rectangular Overflow must be ordered at time of purchase Toe Tap

Rectangular Overflow - PVC Drain Kit Chrome (WOTRC) \$315

Brushed Nickel (WOTRBN) \$325 White (WOTRW) \$350

Lift & Turn

Drain Finishes - PVC Drain Kit Chrome (WOC) \$130 White (WOW) **\$190** Brushed Nickel (WOBN) \$235

Slim-Line Overflow with Toe Tap Drain Must be ordered at time of purchase.

Low profile overflow is factory installed

MTI does not offer a brass body cable drain kit.

- Overflow measures 4.5" x 1"
- Provides a deeper soak
- · Not available for commercial applications

Slim-Line Overflow with Toe Tap Drain **PVC** Drain

Chrome (WOTTC) \$300

Chrome (SLOTC) \$390 Brushed Nickel (SLOTBN) \$400 Polished Nickel (SLOTPN) \$410 White (SLOTW) \$400

Slim-Line Overflow with Toe Tap Drain

Solid Brass Drain

Chrome (SLOTSBC) \$825 Brushed Nickel (SLOTSBBN) \$825 Polished Nickel (SLOTSBPN) \$825

White (SLOTSBW) \$825

[†] MTI has selected an oil-rubbed bronze finish that is compatible with Delta and many other manufacturers. To ensure best match, order as a Special Finish and submit a sample. * Allow 2-4 weeks lead time for Special Finishes. Send sample for best match







