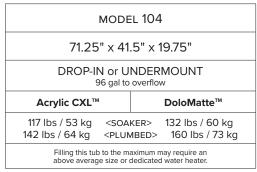
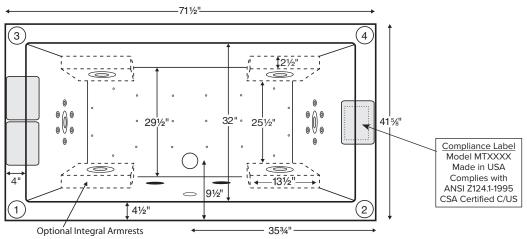
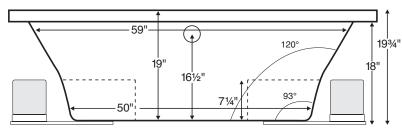
Designer Collection Tubs

Andrea[®] 14





Numbered areas on tub deck represent possible locations to install cleaning systems, faucets and other fixtures. Shown with Air Massage and Ultra Whirlpool Package.



IMPORTANT: Air baths and tubs with a pre-leveled foam base or frame system add 2-3" to overall tub height.

IMPORTANT ORDERING & INSTALLATION INFORMATION

- Before ordering or installing, please consider future access to equipment.
- · Add proper bedding compound to fully level and support bottom of tub.
- When equipped with an air bath package, pre-leveled foam base or frame system, overall tub height is increased by approx. 2-3" and is designed to install on a flat, level subfloor.
- · Radiance placed on airbath floor will affect placement of air jets.
- System components may extend beyond the perimeter of deck.
 - · Please measure tub on-site before building tub decking.
 - · Advise MTI when planning to use a glass enclosure. Relocation of controls may be necessary.
 - · Suction and control locations may vary.

Hydrotherapy Package	Components Included	GFCI / 110V			
Standard Whirlpool	2-bhp pump	1-15 amp			
Stream Bath	1/2-bhp, ozone 1-20 a				
Microbubbles	Microbubbles pump	1-15 amp			
Ultra Whirlpool	2-bhp pump x 2, inline heater, ozone	2-20 amp			
Air Massage	heated blower	1-15 amp			
Air Massage Elite	heated blower, chromatherapy	1-15 amp			
Air Massage w/ Stream Bath	½-bhp pump, heated blower, ozone	1-20 amp			
Air Massage Elite w/ Stream Bath	1/2-bhp pump, heated blower, chromatherapy, ozone	1-20 amp			
Electrical requirements may chang See specific option details or insta CSA Certified C/US; ANSI Z124.1 and		nts.			

ELECTRICAL COMPONENTS & SPECIFICATIONS

Hydrotherapy Package	Components Included	GFCI / 110V
Microbubbles with Air	Microbubbles pump, heated blower	1-20 amp
Microbubbles with Air Elite	Microbubbles pump, heated blower, chromatherapy	2-15 amp
Air with Whirlpool	2-bhp pump, heated blower	2-15 amp
Air with Ultra Whirlpool	2-bhp pump x 2, inline heater, heated blower, ozone	2-20 amp
Air Elite with Whirlpool	2-bhp pump, heated blower, chromatherapy	2-15 amp
Air Elite with Ultra Whirlpool	2-bhp pump x 2, inline heater, heated blower, chromatherapy, ozone	2-20 amp

See the Installation & Operation Manual for more details MTI's Customer Service Monday-Friday 8am-6pm EST 800-783-8827 or service@mtibaths.com

Before discarding tub crate, check for accessories that may be packaged inside.
 All product measurements are ±1/2".
 Specifications and configurations are subject to change without notice.
 Measurements herein supersede all others published prior to publication date below.

Aromatherapy is eliminated for undermount applications

• Air Baths, Pre-Leveled Foam Base or Frame Systems

increase overall height by 2-3".

Andrea® 14 MODEL 104 71.25" x 41.5" x 19.75"

Hydrotherapy	Package Contents	Acrylic C	×L™	DoloMat	te™
Packages	Package Contents	Part #	MSRP	Part #	MSRP
		S104-DI	* 2.005	S104DM-DI	\$3,685
Soaker	Soaking bath - no jets	S104-UM	\$3,085	S104DM-UM	
Churchen Dath		SM104-DI	#E 600	SM104DM-DI	\$6,230
Stream Bath	6 side vents, 2 end vents, 1/2 bhp pump, Ozone	SM104-UM	\$5,630	SM104DM-UM	
Microbubbles	1 microhubbles infusion port and pump	M104-DI	104-DI \$6,405		\$7.005
Microbubbles	1 microbubbles infusion port and pump	M104-UM	\$0,405	M104DM-UM	\$7,005
Air Massaga	20 air jets, heated air blower, Aromatherapy, pre-leveled foam base	AST104-DI	4-DI \$6,735		¢7.005
Air Massage	20 an jets, heated an blower, Aromatherapy, pre-leveled toam base	AST104-UM	\$0,755	AST104DM-UM	\$7,335
Air Massage Elite	30 air jets, heated air blower, Aromatherapy, Chromatherapy LED	AE104-DI	\$8,635	AE104DM-DI	\$9,235
All Massage Elite	lighting, Spa Mode, pre-leveled foam base	AE104-UM	\$8,035	AE104DM-UM	
Stream Bath with	6 side vents, 2 end vents, 1/2 bhp pump, Ozone, 20 air jets, heated	ASTSM104-DI	\$8,780	ASTSM104DM-DI	\$9,380
Air Massage	air blower, Aromatherapy, pre-leveled foam base	ASTSM104-UM	\$0,700	ASTSM104DM-UM	\$ 9,380
Stream Bath with	6 side vents, 2 end vents, 1/2 bhp pump, Ozone, 30 air jets, heated	AESM104-DI	\$10.880	AESM104DM-DI	\$11,480
Air Massage Elite	air blower, Aromatherapy, Chromatherapy LED lighting, Spa Mode, pre-leveled foam base	AESM104-UM	\$10,880	AESM104DM-UM	
Microbubbles with	1 microbubbles infusion port and pump, 20 air jets, heated air	ASTM104-DI	\$9,455	ASTM104DM-DI	\$10,055
Air Massage	blower, Aromatherapy, pre-leveled foam base	ASTM104-UM		ASTM104DM-UM	
Microbubbles with	1 microbubbles infusion port and pump, 30 air jets, heated air blower,	AEM104-DI	¢44.055	AEM104DM-DI	¢44.055
Air Massage Elite	Aromatherapy, Chromatherapy LED lighting, Spa Mode, pre-leveled foam base	AEM104-UM	\$11,255	AEM104DM-UM	\$11,855
		P104-DI	#E 450	P104DM-DI	* C 050
Standard Whirlpool	6 point-massage jets, 2-bhp pump	P104-UM	\$5,450	P104DM-UM	\$6,050
	6 point-massage jets, 12 micro-jets with Tsubo massage, 2 2-bhp	P104U-DI	\$7.4AF	P104UDM-DI	\$8,045
Ultra Whirlpool	pumps, inline heater, Ozone	P104U-UM	\$7,445	P104UDM-UM	
Air Massage with	6 point-massage jets, 2-bhp pump, 20 air jets, heated air blower,	AW104-DI	AW104DM-DI	#0.700	
	Aromatherapy, pre-leveled foam base	AW104-UM	\$9,100	AW104DM-UM	\$9,700
Air Massage with	6 point-massage jets, 12 micro-jets with Tsubo massage, 2 2-bhp	AU104-DI	<i>***</i> • • • =	AU104DM-DI	\$11,695
Ultra Whirlpool	pumps, inline heater, 20 air jets, heated air blower, Aromatherapy, Ozone, pre-leveled foam base	AU104-UM	\$11,095	AU104DM-UM	
Air Massage Elite with Standard Whirlpool	6 point-massage jets, 2-bhp pump, 30 air jets, heated air blower, Aromatherapy,Chromatherapy LED lighting, Spa Mode, pre-leveled foam base	AEAP104-DI		AEAP104DM-DI	\$11,600
		AEAP104-UM	\$11,000	AEAP104DM-UM	
	6 point-massage jets, 12 micro-jets with Tsubo massage, 2 2-bhp pumps, inline heater, 30 air jets, heated air blower, Aromatherapy, Ozone, Chromatherapy LED lighting, Spa Mode, pre-leveled foam base	AEAP104U-DI	\$12,095	AEAP104UDM-DI	\$12,695
Air Massage Elite with Ultra Whirlpool					
		AEAP104U-UM		AEAP104UDM-UM	

RECOMMENDED SENSORY THERAPIES

Audiotherapy

(LE) **\$800** underwater lighting *2 LED lights included*

(STEREOBT) **\$1,390** 2 transducers with bluetooth and amplifier (BTREMOTE) **\$600** bluetooth remote

(STEREOH202) **\$1,575** 4 transducers *amplifier not included*

Thermaltherapy

(RAD100) **\$1,595** Radiance® 2 heated zones included (HTISOAK) **\$825**



Chromatherapy

For more information on options and accessories go to Acrylic Tub Options at mtibaths.com

Andrea® 14 MODEL 104

to Acrylic Tub Options at intibaths.com			MODEL 10	
Options <i>Must be ordered at time of purchas</i>	e.		py Equipment & Cleaning Systems and at time of purchase.	
Standard Colors White (CWH)		Must be ordere	a at time of purchase.	
Biscuit (CBS)		Inline Heater m	naintains water temperature	
Nease call for availability of special colors.			s or Stream Bath (HTI) \$570	
Quick Ship reduces lead time (QSPRI) \$430		Uses existin	ng pump d with Microbubbles.	
Please call for availability				
Inline Heater maintains water temperature For Soaker or Air Baths (HTISOAK) \$825		Whirlpool Clea		
Includes a recirculating pump		Fill-Flush (FF	(FFE) \$1,020	
Cannot be combined with Microbubbles.		· ·	It location on order. See page 1 for location options.	
Virtual Spout high-flow integrated tub filler (FF	PMJ) \$450	Whirlpool lets	Pump upgrade may be advisable for optimal performance	
Must specify stub-out location on order. See page 1 for location	n options.	when adding jet		
Grab Bars from \$330		Point-Mass		
Selections vary. Personalization available.		Extra Po	int-Massage Jet (EJ) \$315	
Textured, Slip-Resistant Bottom (TXTBTM) \$	105	Micro-Jet fr		
Compliant with ASTM C 1028-07 friction coeffic	cient.	Jet styles and packages vary. Personalization available. Pump Upgrade - 3-bhp (PUMP3) \$315		
Low-Profile Rim - reduces rim height to 1" (LPF	R) \$265		- כאור (רטויר <i>ס) פו פר</i>	
ntegral Armrests - 1 pair (INTARM) \$140 end o	drain tub models	Jet Trim Kits	Whirlpool	
ntegral Armrests - 2 pair (INTARM2) \$295 center drain tub models		For Standard Whirlpool Chrome (TRC) \$270 , Brushed Nickel (TRBN) \$725		
A		For Ultra Whir		
Accessories			RCU) \$370 , Brushed Nickel (TRBNU) \$960	
Pillows from \$180		Other finishes availe	ible.	
Feak Bath Mat (TKMAT3018) \$815		Ozonator (OZO	ONE) \$515	
Custom sizes also available. Contact MTI for details and pricin	g.	Cannot be added to	soakers or airbaths without combination hydrotherapy package or HTISOA	
Teak Tub Tray Slatted (TK-TRAY1) \$500 Solid (TK-TRAY2	2) \$570			
Teak Seat (TK-REMSEAT) \$660				
For use with armrests only.				
nstallation Options Must be ordered a	t time of purchase.			
Pre-Leveled Foam Base (PLFOAM) \$295		Tile Flange		
All airbaths include a pre-leveled foam base.	_	-	led on 3 sides - rigid ABS (TFK3) \$200	
Pre-Leveled Frame and Foam Base (PLF) \$74			t - includes rigid ABS & adhesive (TFKNI) \$185	
Pre-Leveled Frame and Foam Base with Skirt For pricing and details go to mtibaths.com	ing (Acrylic CAL lubs only)		pecify flange location(s) on order of Factory-Installed Flange. ptional Low-Profile Rim.	
Drains & Overflow Kits		T T (
		Toe Tap F	Rectangular Overflow must be ordered at time of purcho	
Cable Driven Drain Finishes – PVC Drain Kit	Toe Tap Round Overflow – PV	'C Drain Kit	Toe Tap Rectangular Overflow – PVC Drain Kit	
White/Biscuit (WOCDW) \$440	Chrome (WOTTC) \$3		Chrome (WOTRC) \$470	
Chrome (WOCD) \$410	Brushed Nickel (WOTTBN) \$385		Brushed Nickel (WOTRBN) \$430	
Brushed Nickel (WOCDBN) \$490	Polished Nickel (WOTTPN) \$385		White (WOTRW) \$525	
Polished Nickel (WOCDPN) \$540	Special Finishes* (WOTTSF) \$1,145		Lift & Turn	
Oil-Rubbed Bronze ⁺ (WOCDOR) \$550	Round Overflow – Solid Brass Drain		Drain Finishes – PVC Drain Kit	
Polished Brass (WOCDBR) \$690	Chrome (WOTTSBC) \$810		Chrome (WOC) \$185	
Special Finishes* (WOCDSF) \$1,135	Brushed Nickel (WO	TTSBBN) \$810	White (WOW) \$245	
MTI does not offer a brass body cable drain kit.	Polished Nickel (WO	TTSBPN) \$810	Brushed Nickel (WOBN) \$305	
Slim-Line Overflow with Toe Tap Drain Must be	ordered at time of purchase.			
Low profile overflow is factory installed	Slim-Line Overflow with To	e Tap Drain	Slim-Line Overflow with Toe Tap Drain	
Overflow measures 4.5" x 1"	PVC Drain		Solid Brass Drain	

- Overflow measures 4.5" x 1"
- Provides a deeper soak
- · Not available for commercial applications

im-Line Overflow with Toe Tap Drain PVC Drain Chrome (SLOTC) **\$500** Brushed Nickel (SLOTBN) **\$530** Polished Nickel (SLOTPN) **\$555** White (SLOTW) **\$430**

im-Line Overflow with Toe Tap Drain
Solid Brass Drain
Chrome (SLOTSBC) \$930
Brushed Nickel (SLOTSBBN) \$935
Polished Nickel (SLOTSBPN) \$935
White (SLOTSBW) \$965

* Allow 2-4 weeks lead time for Special Finishes. Send sample for best match. Rev. 01 20 2022

⁺ MTI has selected an oil-rubbed bronze finish that is compatible with Delta and many other manufacturers. To ensure best match, order as a Special Finish and submit a sample.