

**Specifications** 

There is more than 1 version of this model. Page down to identify the version you have.

Model Number	Faucet Holes	Depth- Inches	Drain Placement	Includes	Model Specified
KG2045522	2	5.5	Center-2"	Drain & Drain Basket	
TG2045522	2	5.5	Center-2"	Faucet, Drain & Drain Basket	

#### **SINK DESCRIPTION**

- 2000 series single bowl drop-in sink
- · 20 gauge stainless steel, Brushed finish
- · Center drain, 1 to 4 faucet holes as indicated
- U-Channel mounting system, hardware included
- SoundSHIELD sound absorbing system
- · Sealite integrated drain assembly included
- Faucet sku #4904 included where indicated

#### **CUT OUT DIMENSIONS (For sinks manufactured after 9/1/2016)**

 16-1/8" x 16-13/16" with 3/8" corner radius, a tolerance of plus or minus 1/16" is acceptable

#### **STANDARDS**

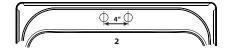
 Third party certified by IAPMO to meet ASME A112.19.3/CSA B45.4 and all applicable specifications referenced

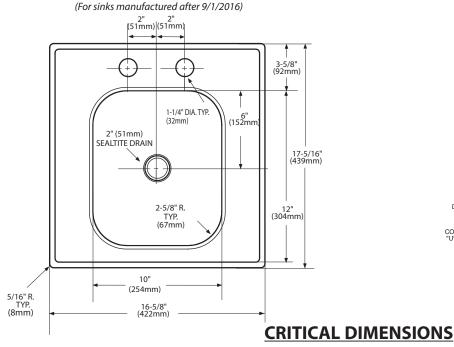
#### WARRANTY

 Limited lifetime warranty against material or manufacturing defects to the original consumer purchaser

## **Faucet Hole Configurations**

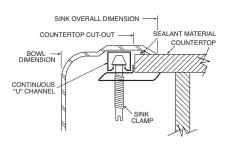
1-1/2" (38mm) diameter faucet holes 4" (102mm) Center







### **Installation Detail**



(DO NOT SCALE)

FOR MORE INFORMATION CALL: 1-800-BUY-MOEN



# **Specifications**

Model Number	Faucet Holes	Depth- Inches	Drain Placement	Includes	Model Specified
KG2045522	2	5.5	Center-2"	Drain & Drain Basket	
TG2045522	2	5.5	Center-2"	Faucet, Drain & Drain Basket	



#### SINK DESCRIPTION

- · 2000 series single bowl drop-in sink
- 20 gauge stainless steel, Brushed finish
- · Center drain, 1 to 4 faucet holes as indicated
- · U-Channel mounting system, hardware included
- SoundSHIELD sound absorbing system
- · Sealite integrated drain assembly included
- Faucet sku #4904 included where indicated

#### **CUT OUT DIMENSIONS (For sinks manufactured before 9/1/2016)**

 12-1/2" x 16-5/8" with 3/8" corner radius, a tolerance of plus or minus 1/16" is acceptable

#### **STANDARDS**

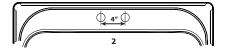
 Third party certified by IAPMO to meet ASME A112.19.3/CSA B45.4 and all applicable specifications referenced

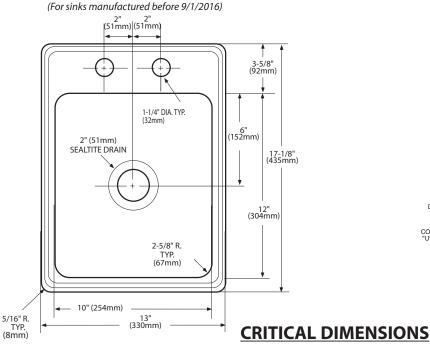
#### WARRANTY

 Limited lifetime warranty against material or manufacturing defects to the original consumer purchaser

# **Faucet Hole Configurations**

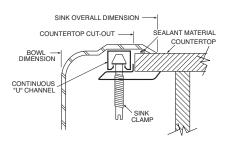
1-1/2" (38mm) diameter faucet holes 4" (102mm) Center







#### **Installation Detail**



(DO NOT SCALE)

FOR MORE INFORMATION CALL: 1-800-BUY-MOEN