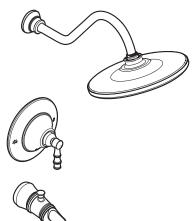


Specifications



BAMBOO™ POSI-TEMP® Single-Handle Tub/Shower (Trim Only)

Models: TS8810 series-valve trim only TS8812 series-shower trim only TS8814 series-tub/shower trim

Valve: 2500 series 62300 series



STANDARDS

1222 cartridge design

Shut off in clockwise direction

temperature to $\pm 3.6^{\circ}$ F ($\pm 2^{\circ}$ C)

Third party certified to CSA B125.1, ASME A112.18.1, ANSI A117.1, ASSE 1016, and all applicable requirements referenced therein

Metal construction with various finishes identified by suffix

Handle operates counterclockwise through a 270° arc with off at 6 o'clock and maximum hot at the 9 o'clock position

Pressure balancing mechanism maintains selected discharge

Adjustable temperature limit stop to control maximum hot water

Includes 10" rainfall showerhead, arm and flange

Showerhead is limited to 2.5 gpm max. (9.5 L/min)

Nonmetallic/nonferrous and stainless steel materials

Accommodates back to back installations

ADA for lever handle

WARRANTY

CARTRIDGE

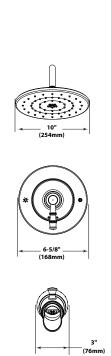
DESCRIPTION

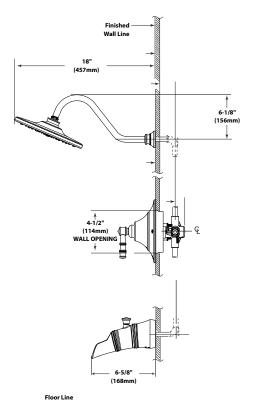
OPERATION

temperature

FLOW

- Lifetime limited warranty against leaks, drips and finish defects to the original consumer purchaser
- 5 year warranty if used in commercial installations





CRITICAL DIMENSIONS

(DO NOT SCALE)

FOR MORE INFORMATION CALL: 1-800-BUY-MOEN www.moen.com