Buy it for looks. Buy it for life.®

Specifications

SINK DESCRIPTION

- Manufactured of 18 gauge stainless steel
- The two bowls of equal size are 14" x 16" x 8"
- The sink ledge has three fixture mounting holes, 1-1/2" in diameter and 4" on center
- Has one 3-1/2" diameter recessed drain opening in each bowl
- Soundshield undercoating maximizes sound deadening and inhibits condensation
- Made in U.S.A.
- Includes all necessary mounting hardware

CUT OUT DIMENSIÓNS

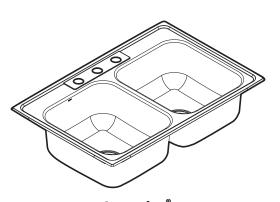
- Cut out dimensions are 32-3/8" x 21-3/8", with a 3/8" corner radius
- A tolerance of plus or minus 1/16" is acceptable

STANDARDS

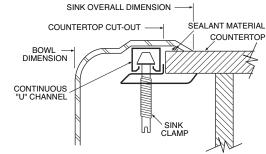
 Third party certified to ASME A112.19.3/CSA B45.4 and all applicable requirements referenced therein

WARRANTY

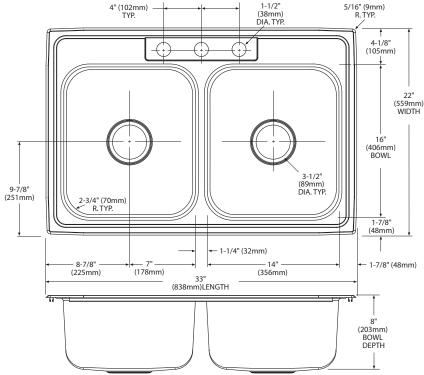
 Lifetime limited warranty against material or manufacturing defects



Lancelot[®] Double Bowl Drop-In Sink Model: S22315 (LDE- 33" x 22"- 3)



Installation Detail



CRITICAL DIMENSIONS

(DO NOT SCALE)