

SINK DESCRIPTION

- Manufactured of 20 gauge, type 301 nickel-bearing stainless steel
- Large bowl is 14" x 16" x 7", smaller bowl is 7-1/2" x 16" x 5"
- Has two 3-1/2" diameter recessed drain openings
- Is fully undercoated with a sound and temperature insulating material
- The exposed surfaces are polished to a lustrous satin tone finish
- Includes all necessary mounting hardware **CUT OUT DIMENSIONS**

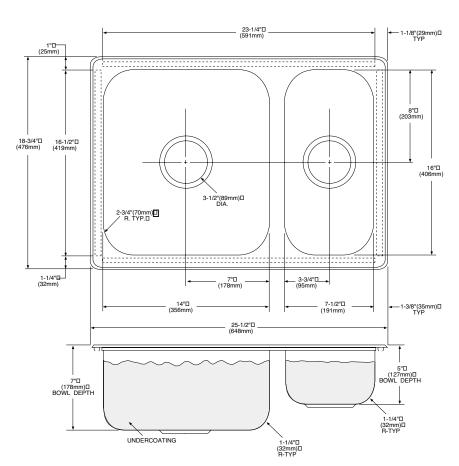
• Cut out dimensions are 24-3/4" x 17-7/8", with a 3/4" corner radius. A tolerance of plus or minus 1/16" is acceptable

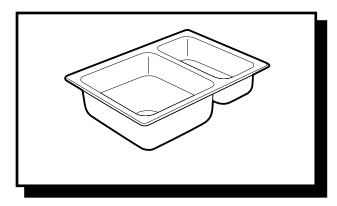
STANDARDS

 Third party certified to CSA B45 and ASME A112.19.3 and all applicable specifications referenced therein.

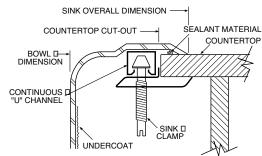
WARRANTY

· Warranted for ten years against material or manufacturing defects





Camelot® **Double Bowl Bar Sink** Model: 22234 (KSR-2518-0)



Installation Detail

CRITICAL DIMENSIONS

(DO NOT SCALE)