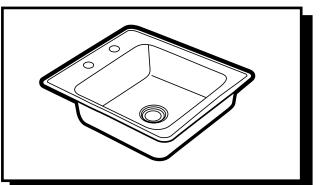
MOEN®

Specifications

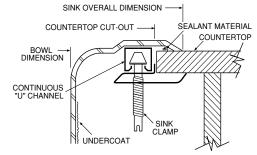
SINK DESCRIPTION

- Manufactured of 22 gauge, type 301 nickel-bearing stainless steel Bowl is 12" x 10" x 5"
- The sink ledge has two fixture mounting holes, 1-1/4" in diameter and 4" on center
- Has one 3-1/2" diameter recessed drain opening
- Is fully undercoated with a sound and temperature insulating material
- The exposed surfaces are polished to a lustrous satin tone finish
- Includes all necessary mounting hardware **CUT OUT DIMENSIONS**
- Cut out dimensions are 14-3/8" x 14-3/8", with a 3/8" corner radius. A tolerance of plus or minus 1/16" is acceptable WARRANTY

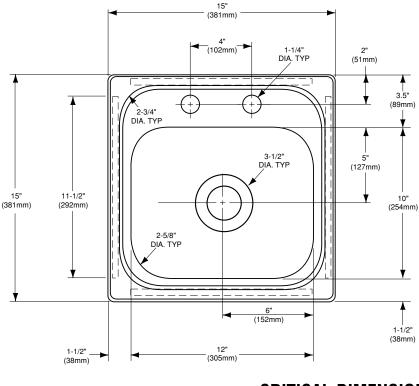
• Warranted for five years against material or manufacturing defects

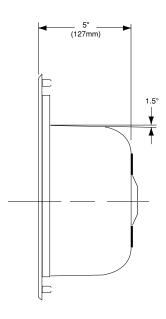


Excalibur[®] **Single Bowl Bar Sink** Model: 22856 (E-1515-2-3-1/2")



Installation Detail





CRITICAL DIMENSIONS

(DO NOT SCALE)