

Specifications

SINK DESCRIPTION

- Manufactured of 20 gauge stainless steel
- Single bowl is 14" x 16" x 7"
- The sink ledge has three fixture mounting holes, 1-1/2" in diameter located 4" on center
- · Has one 3-1/2" diameter recessed drain opening
- Soundshield undercoating maximizes sound deadening and inhibits condensation
- Made in USA
- Includes all necessary mounting hardware

CUT OUT DIMENSIÓNS

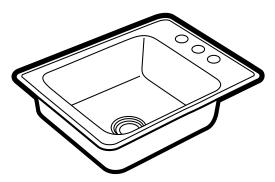
Cut out dimensions are 16-1/2" x 21-1/2", with a 3/4" corner radius.
A tolerance of plus or minus 1/16" is acceptable

STANDARDS

 Third party certified to ASME A112.19.3M/CSA B45.4 and all applicable specifications referenced therein

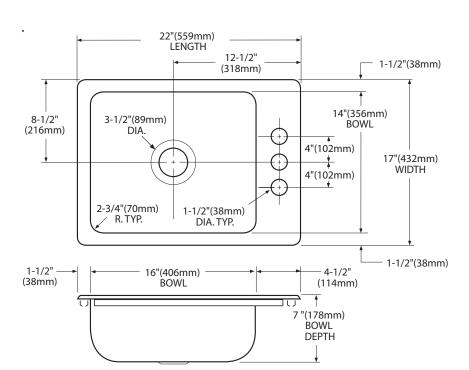
WARRANTY

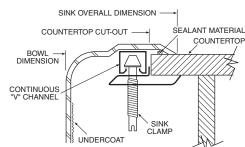
· Warranted for five years against material or manufacturing defects



Single Bowl Kitchen Sink Model: 22127 (C-1722-3-7)







Installation Detail

CRITICAL DIMENSIONS

(DO NOT SCALE)