

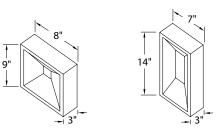




Fixture Type:	
Catalog Number	

Project:

Location:



## **PRODUCT DESCRIPTION**

Greet guests with distinctive design sophistication and a warm welcome. Turn your home into a sanctuary of relaxation by transitioning this design into the foyer as a fabulous interior sconce. Vue provides LED ambient lighting and functional down lighting with a concave, sandblasted glass geometric element that seamlessly blends into refined architecture.

### FEATURES

- · Interior light and down light
- Low profile design
- Replaceable LED module
- 120° beam angle
- 50,000 hour potential life
- Color Temp: 3000K
- CRI: 85

#### **FIXTURE PERFORMANCE**

			LED	Photometric
Model	Watt	# of LEDs	Lumens	Lumens
WS-W1308	17W	36	939	285
WS-W1314	27W	60	1563	335

# **REPLACEMENT GLASS**

Model	Fixture	Description
RPL-GLA-1308-01	WS-W1308	Main Body
RPL-GLA-1308-02	WS-W1308	Bottom
RPL-GLA-1314-01	WS-W1314	Main Body
RPL-GLA-1314-02	VV-5-VV1314	Bottom

Modern Forms – A WAC Lighting Company www.modernforms.com Phone (800) 526.2588 • Fax (800) 526.2585

Headquarters/Eastern Distribution Center 44 Harbor Park Drive • Port Washington, NY 11050 Phone (516) 515.5000 • Fax (516) 515.5050

Western Distribution Center 1750 Archibald Avenue • Ontario, CA 91760

	 MODERN FORM A WAC LIGHTING COMPA
Fixture Type:	

SPECIFICATIONS Construction: Aluminum with pressed etched glass. Power: Integral transformer in luminaire. 120V input. Light Source: High output LED. Dimming: Dims to 10% with an electronic low voltage (ELV) dimmer. Mounting: Mounts directly to junction box.

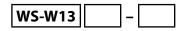
Finish: Brushed Aluminum (AL), Black (BK).

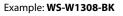
Standards: Wet location listed. ADA compliant.

Installation: Requires Transformer to be recessed within the junction box.

## **ORDER NUMBER**

Model	Heig			Finish	
WS-W13	08	9"	AL	Brushed Aluminum	
	14	14"	BK	Black	







AL



