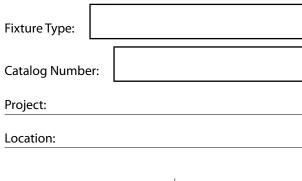
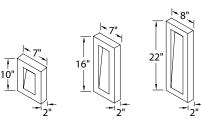
URBAN – model: WS-W11

LED Outdoor Sconce Luminiare









PRODUCT DESCRIPTION

Like urban renewal, the Urban sconce gives new life to the conventional step baffle. Form follows function in this simplified indirect wall sconce. Clean styling and robust LED performance are combined in this modern dark sky luminaire.

FEATURES

- · Interior light and down light
- · Low profile design
- Replaceable LED module
- 50,000 hour potential life
- · Color Temp: 3000K
- CRI: 85

FIXTURE PERFORMANCE

			LED	Photometric
Model	Watt	# of LEDs	Lumens	Lumens
WS-W1110	12W	3	720	325
WS-W1116	16W	4	960	330
WS-W1122	20W	5	1200	360

REPLACEMENT GLASS

Model	Fixture	Description
RPL-GLA-1110-01	WS-W1110	Top Lens
RPL-GLA-1110-02	W3-W1110	Bottom Lens
RPL-GLA-1116-01	WS-W1116	Top Lens
RPL-GLA-1116-02	VV3-VV1110	Bottom Lens
RPL-GLA-1122-01	- WS-W1122	Top Lens
RPL-GLA-1122-02	VV3-VV1122	Bottom Lens

SPECIFICATIONS

Construction: Aluminum.

Power: Line Voltage, 120V input direct wire.

Light Source: High output LED.

Dimming: Dims to 10% with an electronic low voltage (ELV) dimmer.

Mounting: Mounts directly to junction box.


Finish: Black (BK), Bronze (BZ), Graphite (GH), White (WT).

Standards: Wet location listed. ADA compliant. Dark Sky friendly.

Installation: Requires Transformer to be recessed within the junction box.

ORDER NUMBER

Model	Height	Finish
WS-W11	10 10" 16 16" 22 22"	BK Black BZ Bronze GH Graphite WT White













Example: WS-W1116-GH

Modern Forms – A WAC Lighting Company www.modernforms.com Phone (800) 526.2588 • Fax (800) 526.2585

Headquarters/Eastern Distribution Center 44 Harbor Park Drive • Port Washington, NY 11050 Phone (516) 515.5000 • Fax (516) 515.5050

Western Distribution Center 1750 Archibald Avenue • Ontario, CA 91760 Phone (800) 526.2588 • Fax (800) 526.2585