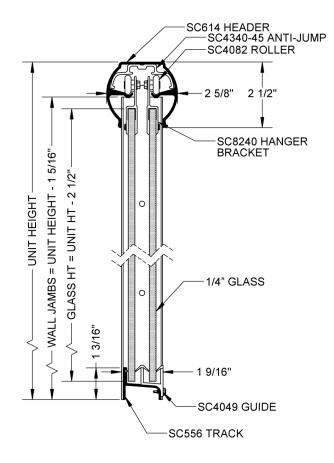
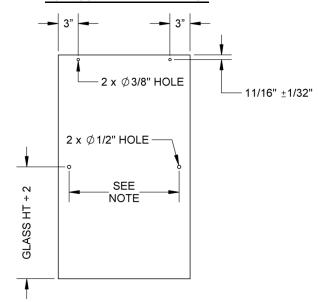
VERTICAL CROSS SECTION

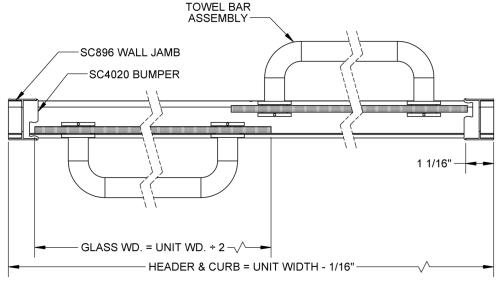


GLASS DETAIL DRAWING



NOTES:

- 1. Towel bar assemblies are available in 13", 15", 16 1/2", 19", 21", 22", and 24"
- 2. Towel bar sizes are measured from center to center of the mounting holes
- 3. Miseno will automatically choose the appropriate towel bar on complete units
- 4. For KD units, leave a minimum of 1.5" between hole centers and edges of glass
- 5. Anti-jump SC4340-45 included



HORIZONTAL CROSS SECTION

NOTE: GLAZING MATERIAL FOR ALL KD UNITS AND GLAZED UNITS MUST CONFORM TO ANSI Z97.1 AND CPSC STANDARD 16 CFC 1201 CATEGORY 1 & 2

Frameless 1/4" Bypass Slider

