

I COLORI is available nationwide. To locate your nearest Distributor call American Marazzi Tile Customer Service or visit www.marazzitile.com

DISTRIBUTED BY:

American Marazzi Tile, Inc. Headquarters & Manufacturing Plant Telephone 972.226.0110

ax

972.226.5629

359 Clay Road Sunnyvale, Texas 75182 www.marazzitile.com contact@marazzitile.com

Color and other aesthetic features shown are as close as the limitation of the printing process will allow. We have tried to make this brochure as comprehensive and factual as possible. We reserve the right, however, to make changes at any time, without notice, in colors, materials, packaging, specifications and availability. Since some information may have been updated since time of printing, please check with American Marazzi Tile Customer Service for details.



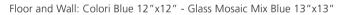


I Colori



Color your world with rich, vibrant tones to instantly draw attention, spotlight architectural elements, and create a sense of excitement upon entering any room.

The colors are here; wield the paintbrush as the imagination leads.












Floor: Colori White 12"x12" - Crayons Red Luster 12"x12"






Floor: Colori Brown 12"x12" Wall: Colori Yellow 12"x12"





Floor: Colori Yellow 12"x12" - Colori Green 12"x12" Wall: Colori Green 12"x12"





UD3B Colori White 12"x12"



UD3C Colori Yellow



 ${\bf UQ00}~{\it Crayons}~{\it Red}~{\it Luster} \Sigma$

Trims



UD3H Colori White Sanitary Cove Base 6"x8"



UD3Q Colori White Sanitary Cove Base In Angle 1"x6"



UD3X Colori White Sanitary Cove Base Out Angle 1"x6"



UD3J Colori Yellow Sanitary Cove Base 6"x8"



UD3R Colori Yellow Sanitary Cove Base In Angle 1"x6"



UD3Y Colori Yellow Sanitary Cove Base Out Angle



UD3K Crayons Red Luster Sanitary Cove Base 6"x8"



UD3S Crayons Red Luster Sanitary Cove Base In Angle 1"x6"



UD3Z Crayons Red Luster Sanitary Cove Base Out Angle 1"x6"


ASTM Test Results

Technical Characteristics	ASTM Standards	ASTM Test Results	ASTM Test Methods
Water Absorption	3% - 7%	3% - 5%	C373
Frost Resistance	As Reported	Resistant	C1026
Scratch Resistance	MOHS 1-10	7	MOHS Scale
Breaking Strength	≥ 250 lbf.	≥ 350 lbf.	C648
Facial Dimension	+/-3.0% from nominal	Within Standard	C499
Thickness	≤ 0.04 in (1.02 mm max)	Within Standard	C499
Wedging (squareness)	+/- 0.50% or +/- 2.0mm**	Within Standard	C502
Warpage (flatness)	+/- 0.75% or +/- 2.0mm**	Within Standard	C485
Abrasion Resistance	Class 0 - Class V	Class IV*	C1027
Dry Coefficient of Friction	As Reported	0.70 ≤ C.O.F. < 0.80	C1028
Wet Coefficient of Friction	As Reported	0.60 ≤ C.O.F. < 0.70	C1028
Chemical Resistance	Class A - Class E	Class B	C650
Stain Resistance	Class A - Class E	Class A	C1378

* Abrasion Resistance / Suggested Applications
Class IV: The in this class may withstand heavier amounts of traffic with greater amounts of dirt and/or other abrasives present, including commercial kitchens, and areas with regular traffic from the outside. See Coefficient of Friction and Frost Resistance for installation-specific details.
** Whichever is less









0.7 C.O.F. (Dry)


















UD39 Colori Brown 12"x12"



UD3A Colori Green 12"x12"



UD38 Colori Blue 12"x12"



UD37 Colori Black 12"x12"



UD3F Colori Brown Sanitary Cove Base 6"x8"



UD3N Colori Brown Sanitary Cove Base In Angle 1"x6"



UD3V Colori Brown Sanitary Cove Base Out Angle 1"x6"



UD3G Colori Green Sanitary Cove Base 6"x8"



UD3P Colori Green Sanitary Cove Base In Angle 1"x6"



UD3W Colori Green Sanitary Cove Base Out Angle 1"x6"



UD3E Colori Blue Sanitary Cove Base 6"x8"



UD3M Colori Blue Sanitary Cove Base In Angle 1"x6"



UD3U Colori Blue Sanitary Cove Base Out Angle 1"x6"



UD3D Colori Black Sanitary Cove Base 6"x8"



UD3L Colori Black Sanitary Cove Base In Angle 1"x6"



UD3T Colori Black Sanitary Cove Base Out Angle 1"x6"

MALAZIB	Sizes	Pcs	Sq.Ft.	Weight (lbs.)	Thickness
Field Tile	12"x12"	15	14.53	53	0.326
Sanitary Cove Base	6"x8"	24		26	Compatible
Sanitary Cove Base In Angle	1"x6"	6		2	Compatible
Sanitary Cove Base Out Angle	1"x6"	6		2	Compatible

WAZER		Ctn	Sq. Ft.	Weight (lbs.)
Field Tile	12"x12"	48	507.44	2544

