## PRODUCT SPECIFICATIONS CDVR33(7) Direct Vent Systems



## **GLASS VIEWING AREA**

26-15/16"W x 17-15/16"H (484 Square Inches)

## TECHNICAL INFORMATION

Max. Btu Input: 18,000 BTU/HR

Ignition System: Signature Command System

Gas Type: Natural or LP Flue Type: 4" x 7" T-Lock\*

**Termination:** Rear or Top Vent models

Clearance to Flue for Interior: 3" Top, 1" Bottom and Sides\*\*

Clearance to Flue for Outside Wall: 1" Clearance to Fireplace: Zero Clearance

**CSA Design Certified** 

## FIELD INSTALLED ACCESSORIES

Louvers: Polished Brass, Pewter Curved Trim: Brass, Pewter, Black Medium Trim Kit: Brass, Pewter, Black

Variable Thermostat Controlled Forced Air Blower (135 cfm) – BLOT

Tavern Brown firebrick (FBCD33TB)
Natural Gas Conversion Kit (CDV33CKN)
LP Gas Conversion Kit (CDV33CKP)

Ambient Technologies<sup>™</sup> Remote Controls and Thermostats

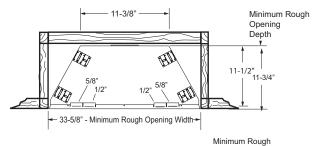
Wood Cabinet Surrounds

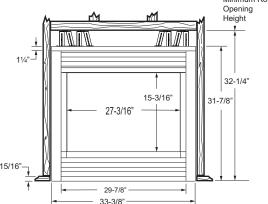
**Designer Facings** 

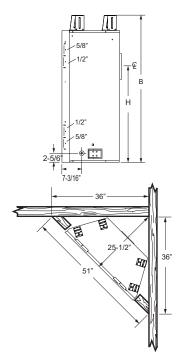
Current 300DVB trim and facing accessories will fit this unit.

<sup>\*\*</sup> If vertical rise is 7-1/2 feet or higher when in top vent configuration only (CDVT), the vent clearance to combustibles is 1" on all sides of the horizontal run.





















A Brand of Monessen Hearth Systems Co. 149 Cleveland Drive, Paris, Kentucky 40361 www.majesticproducts.com

