Inline CP

Constant Water Pressure System



Technical Information:

Flow range: Up to 35 gpm (135 lpm)

Product power rating: 1.2 hp (0.9 kW)

Minimum incoming pressure: 3 – 5 psi (0.2 – 0.3 bar)

Minimum incoming flow and cisterns: flooded suction without water vortexing

Maximum incremental pressure boost: 60 psi (4.1 bar)

Maximum ambient operating temp: Continuous Operation: 104 °F (40 °C)

Maximum fluid operating temp: 104 °F (40 °C)

Incoming voltage: 190 – 260 vac*

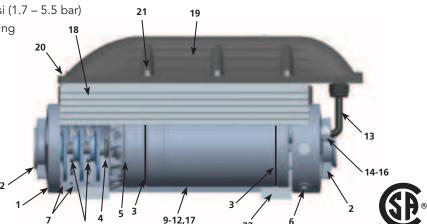
Frequency: 50/60 Hz


Operating frequency range: 20 – 63 Hz Current (maximum): 12 Amps (rms)

Pressure setting from factory: 50 psi (3.4 bar)

Pressure adjustment range: 25 - 80 psi (1.7 - 5.5 bar) Relative humidity: 0 - 100%, Condensing

Shipping weight: 50 lbs (22.7 kg) *Drive will operate at reduced power level at 190 vac.

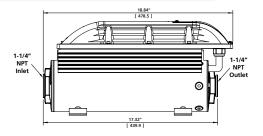


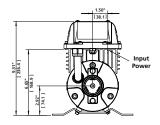


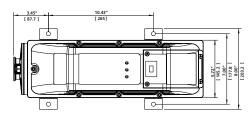




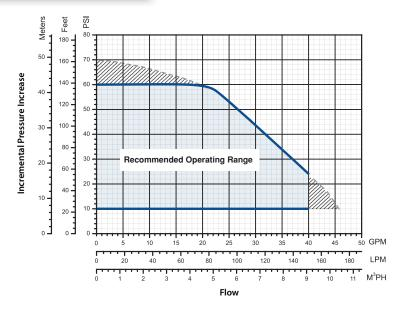
Dimensions







Performance Curve



NOTE: Running outside of 'Recommended Operating Range' for short periods of time is permissible.

Ordering Information

| Model Description | Order No. | Input Voltage | Input Phase |
|--|-----------|---------------|-------------|
| 25LGIL1100N4 ¹ | 90411101 | 230 | Single |
| Drive Assembly | 305707907 | 230 | Single |
| Pump Motor Assembly | 305707902 | 230 | Single |
| Mounting Feet | 305707903 | N/A | N/A |
| Pressure Switch | 305707906 | N/A | N/A |
| Pressure Tank (2-gallon) | 14942302 | N/A | N/A |
| Fastener Kit | 305707904 | N/A | N/A |
| Pressure Switch Cable | 305707905 | N/A | N/A |
| Overpressure Switch ² | 305707909 | N/A | N/A |
| Overpressure Switch Cable ² | 305707908 | N/A | N/A |
| Overpressure Switch & Cable Combo ² | 305707912 | N/A | N/A |

¹ Includes pump, motor, drive, pressure switch, and all cables.

 $^{^{\}rm 2}$ Overpressure switch is sold as an accessory and is not required for normal operation.



400 East Spring Street, Bluffton, Indiana 46714 Tel: 260.824.2900 • Fax: 260.824.2909

www.franklin-electric.com

