Eliminator Series Sump/Effluent Pump

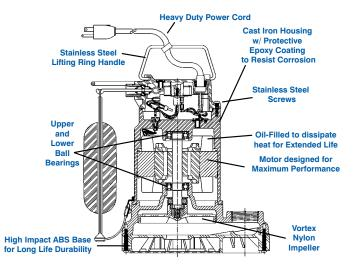
Little GIANT.

10E-CIA-SFS SERIES



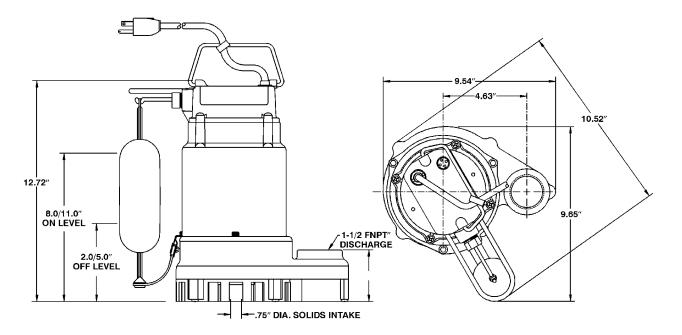
Features

- Handles liquids and solid waste materials up to 3/4" diameter
- Cast iron pump housing with protective epoxy coating for corrosion resistance
- Oil-filled motor housing for lifetime lubrication and rapid heat dissipation
- Stainless steel handle, fasteners and switch guard
- Mechanical seals (stainless steel spring, nitrile parts, carbon and ceramic faces)
- Thermal overload protection
- Automatic operation has 8" to 11" "On" level range and 2" to 5" "Off" level range
- PSC type motor with upper and lower ball bearings
- UL/CSA listed



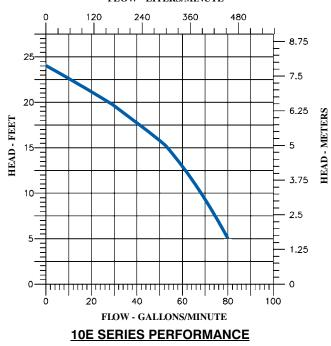
The Model 10E-CIA-SFS Dewatering and Effluent Pump is designed for residential and light to medium commercial use. The 10E-CIA-SFS features a 1-1/2" discharge with a maximum lift of 24'.

10E-CIA-SFS SERIES



Specifications

Model	Item				Solids Size	Running	Performance (GPM @ Head			Shut Off		Pwr. Cord Weight		Dimensions
No.	No.	Listings	HP	Volts	(Dia. in.)	Amps/Watts	5'	10'	15'	Feet	PSI	(ft.)	(lbs.)	(H x L x W in.)
10E-CIA-SFS	511350	UL/CSA	1/2	115	3/4	8.2/958	80	68	53	24	10.4	10	38	12.72 x 10.52 x 9.65
10E-CIA-SFS	511355	UL/CSA	1/2	115	3/4	8.2/958	80	68	53	24	10.4	25	39	12.72 x 10.52 x 9.65



FLOW - LITERS/MINUTE

Construction

Cover	Polycarbonate					
Motor Housing	Epoxy coated cast iron					
Impeller Material	Nylon					
Impeller Type	Vortex					
Volute	Epoxy coated cast iron					
Power Cord	SJTW-A					
Mechanical Shaft Seal	Nitrile with carbon and ceramic faces					
Fasteners	Stainless steel					
Shaft	Steel					
Bearings	Upper & lower ball bearings					





Phone: 800.701.7894 • Fax: 800.701.8046 E-mail: customerservice@littlegiant.com