

K-72778

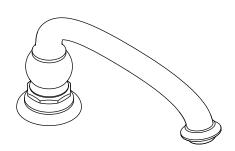
#### **Features**

- Brass construction
- Finished deck-mount installation only
- 9" (229 mm) spout reach
- 2-7/8" (73 mm) high non-diverter spout
- Two-handle ceramic side valves
- Variety of handle style options (purchased separately)

### **Codes/Standards Applicable**

Specified model meets or exceeds the following:

ASME A112.18.1/CSA B125.1



FINISHED DECK-MOUNT SPOUT

#### Colors/Finishes

- CP: Polished Chrome
- Other: Refer to Price Book for additional colors/finishes

## **Specified Model**

Model	Description	Colors/Finishes					
K-72778	Finished deck-mount spout			□ CP		☐ Other	
Required Accessories		ADA		ADA		ADA	
K-T98071-3M	Deck-mount handles - 6-prong (pair) <b>OR</b>	□ CP	□ Other				
K-T98071-4	Deck-mount handles - basic lever (pair) <b>OR</b>			□ CP	☐ Other		
K-T98071-9M	Deck-mount handles - vertical lever (pair)					□ CP	□ Other

## **Product Specification**

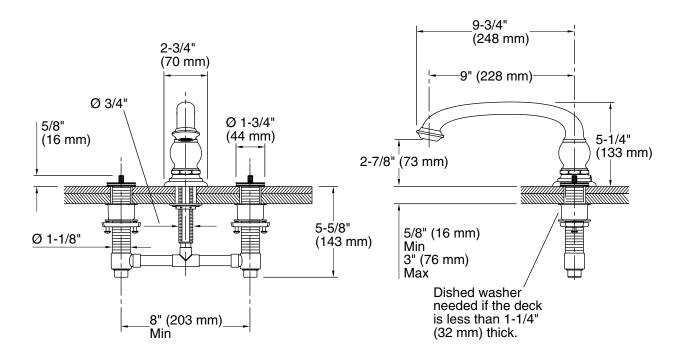
The finished deck-mount spout shall be of brass construction and shall be installed only on finished deck material. Spout shall be a 2-7/8" (73 mm) high non-diverter spout with a 9" (229 mm) spout reach and two-handle ceramic side valves. Handles (purchased separately) shall be available in a variety of style options. Spout shall be Kohler Model K-72778-\_\_\_\_\_.

#### **Installation Notes**

IMPORTANT! Artifacts deck-mount handles are only compatible with the valve included with the Artifacts deck-mount faucets. Do not install to a K-300 bath valve. IMPORTANT! For K-T98071-9M models, the handle swings up and toward the user. Ensure that the handle will not interfere with the bath fixture during operation.

Install this product according to the installation guide.

For a finished bath deck less than 5/8" (16 mm) thick, install wood reinforcing material to the underside of the deck. The combined thickness of the reinforcing material and the deck must not exceed 3" (76 mm).



## **Product Diagram**





#### **Features**

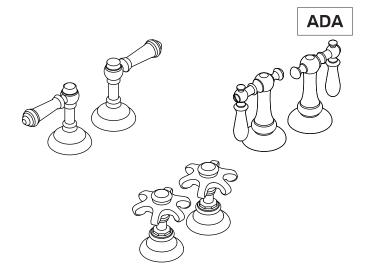
- Metal construction
- Bath- or deck-mount
- Variety of handle style options

## **Codes/Standards Applicable**

Specified model meets or exceeds the following:

- ADA
- ASME A112.18.1/CSA B125.1

# BATH- OR DECK-MOUNT HANDLES K-T98071



#### Colors/Finishes

- CP: Polished Chrome
- Other: Refer to Price Book for additional colors/finishes

## **Specified Model**

Model	Description		ADA		ADA		ADA
K-T98071-3M	Bath- or deck-mount handles - 6-prong (pair)	□ CP	☐ Other				
K-T98071-4	Bath- or deck-mount handles - basic lever (pair)			□ CP	□ Other		
K-T98071-9M	Bath- or deck-mount handles - vertical lever (pair)					□ CP	☐ Other

## **Product Specification**

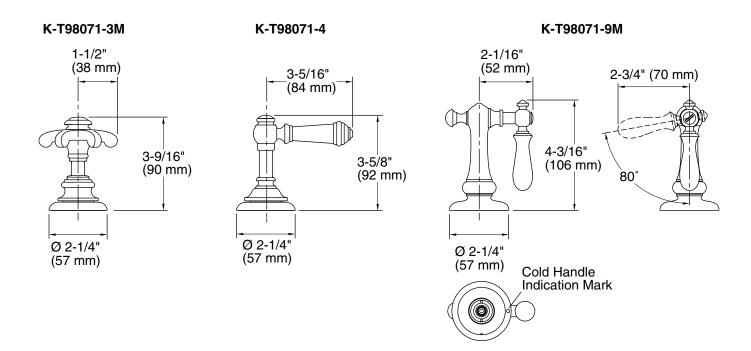
Two-handle bath- or deck-mount handles shall be of metal construction. Handles shall be available in a variety of style options. Handles shall be Kohler Model K-98071-\_\_\_\_\_-\_\_\_.

#### **Installation Notes**

IMPORTANT! Artifacts deck-mount handles are only compatible with the valve included with the Artifacts deck-mount faucets. Do not install to a K-300 bath valve. IMPORTANT! For K-T98071-9M models, the handle swings up and toward the user. Ensure that the handle will not interfere with the bath fixture during operation.

For K-T98071-9M models, the setscrews face the back of the faucet when properly installed. A circular mark on the bottom of the handle indicates the cold handle.

Install this product according to the installation guide.



## **Product Diagram**

