

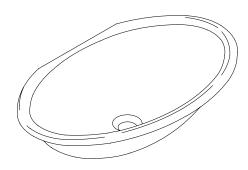
# **VINTAGE™**

## **UNDERCOUNTER LAVATORY**

K-2240

### **FEATURES**

- 21-1/4" x 12-1/4"
- Vitreous china
- Undercounter
- With overflow
- With sealant



#### CODES/STANDARDS APPLICABLE

Specified model meets or exceeds the following:

- ASME/ANSI A112.19.2M
- IAPMO/UPC
- Canadian Standards Association (CSA)
- State of Massachusetts

#### **COLORS/FINISHES**

- 0 White
- Other Refer to Fixtures Price Book for additional colors

#### **Accessories:**

- CP Polished Chrome
- Other Refer to Faucets Price Book for additional finishes

#### **SPECIFIED MODEL:**

Model	Description	Colors/Finishes			
K-2240	Undercounter lavatory	□0 White	□Other		
Recommended Accessories					
K-8998	Trap	□СР	□Other		

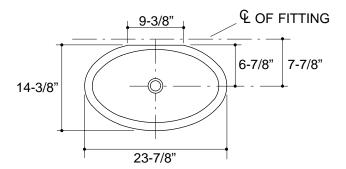
### PRODUCT SPECIFICATION:

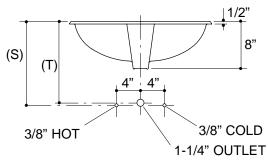
The undercounter lavatory shall be 21-1/4" in length, and 12-1/4" in width. Lavatory shall be made of vitreous china. Lavatory shall have overflow. Lavatory shall include sealant. Lavatory shall be Kohler Model K-2240-\_\_\_\_\_.

# **VINTAGE** TM

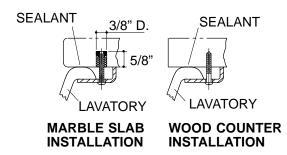
#### PRODUCT INFORMATION

Fixture*:		basin area	water depth		
Lavatory		21" x 12"	4-7/8"		
Outlet	1-3/4" D.				
* Approximate measurements for comparison only.					
Included Components:					
Basin clamp assembly			52047		
Adjustable linkage			40372		
Adhesive sealant			63034		
Cutout template	112603-7				





1.15>116



NOTE: WATERPROOF UNPROTECTED OVERHANG AREA ON THE UNDERSIDE OF WOOD COUNTER.

#### **Roughing-In Notes**

- (T) Pop-up drain 13-5/8".
- (S) 14" (Based on 12" riser which may require cutting).

Supplied basin clamp assemblies require 1" minimum countertop thickness. Installer must supply anchors for thinner countertops.

## **PRODUCT DIAGRAM**

