

GREENWICH TM

WALL-MOUNT LAVATORY

K-12643

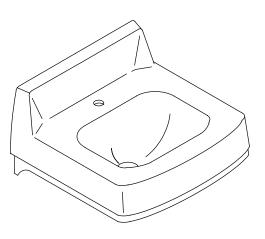
FEATURES

- 20-3/4" x 18-1/4"
- Vitreous china
- Wall-mount
- Drilled center hole
- With overflow
- With hanger
- Drilled for concealed arm carrier and fixture-supported knee control fitting

CODES/STANDARDS APPLICABLE

Specified model meets or exceeds the following:

- ASME/ANSI A112.19.2M
- IAPMO/UPC
- Canadian Standards Association (CSA)
- State of Massachusetts



COLORS/FINISHES

• 0 White

Accessories:

CP Polished ChromeNA None Applicable

SPECIFIED MODEL:

Model	Description	Colors/Finishes				
K-12643	Single-hole lavatory	□0 White				
Optional Accessories						
K-1808-P	12" brackets (pair)	□NA				
K-13715	Knee control fitting	□СР				

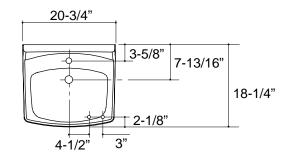
PRODUCT SPECIFICATION:

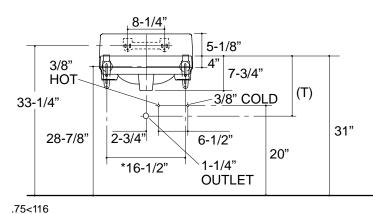
The lavatory with back shall be 20-3/4" in length and 18-1/4" in width. Lavatory shall be made of vitreous china. Lavatory shall be wall-mount with hanger. Lavatory shall have center hole drilling. Lavatory shall have overflow. Lavatory shall be drilled for concealed arm carrier and fixture-supported knee control fitting. Lavatory shall be Kohler Model K-12643-_____.

GREENWICHTM

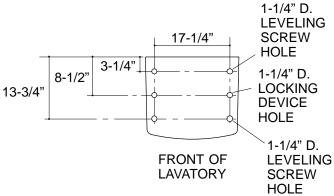
PRODUCT INFORMATION

ADA compliant.							
Fixture*:		basin area		water depth			
Lavatory		15" x 10"		3-1/4"			
Outlet	1-3/4" D.						
*Approximate measurements for comparison only.							
Holes	K-12643						
Spout	1-3/8" D.						
Included Components:							
Hanger					64839		
Supplied hanger not used with concealed arm carrier.							





CONCEALED ARM HOLE LOCATIONS



Roughing-In Notes

*Dimensions from centerline to centerline of brackets.

- (T) Grid drain 12-1/2".
- (S) 14" (Based on 12" riser which may require cutting).

PRODUCT DIAGRAM

