### **TECHNICAL SPECIFICATIONS**

# Luxura® 5 Whirlpool Bath with 3 Tile Flange

LUX6032 WRL 2XX Luxura 5 Whirlpool Bath with 3 Tile Flange Right

Hand (F942)

LUX6032 WLR 2XX Luxura 5 Whirlpool Bath with 3 Tile Flange Left

Hand (F941)

# Luxura® 5 Bath with 3 Tile Flange

LUX6032 BRX XXX Luxura 5 Bath with 3 Tile Flange Right Hand

(H168)

LUX6032 BLX XXX Luxura 5 Bath with 3 Tile Flange Left Hand

(F943)



#### **INSTALLATION NOTES**

Refer to installation instructions included with fixture before beginning installation. Please confirm product availability and specifications before commencing with any installation work.

PRODUCT SPECIFICATIONS AND AVAILABILITY ARE SUBJECT TO CHANGE WITHOUT NOTICE.

### **KEY DIMENSIONS**

#### **DIMENSIONS**

60" L x 32" W x 20-1/4" H

(1524 mm) L x (813 mm) W x (514 mm) H

DRAIN/OVERFLOW

A: 15-1/4" (387 mm) B: 8-1/4" (210 mm)

CUTOUT

Not Applicable

**TOTAL WEIGHT** 

F941, F942: 697 lb (264 kg) / 52 lb/sq. ft. (255 kg/m²) F943, H168: 672 lb (305 kg) / 50 lb/sq. ft. (246 kg/m²)

OPERATING GALLONAGE 44 U.S. Gal. (167 Liters) Max. 50 U.S. Gal. (189 Liters)

PRODUCT WEIGHT F941, F942: 80 lb (36 kg) F943, H168: 55 lb (25 kg) SKIRT MOUNTING

Optional, U-Frame: P/N F954

ELECTRICAL SPECIFICATIONS MODELS F941, F942 ONLY

Requires a dedicated GFCI protected separate circuit.

Motor/Pump: 120 VAC, 15 AMP, 60 Hz. RapidHeat™: 120 VAC, 15 AMP, 60 Hz.

HEATER (OPTIONAL) MODELS F941, F942 ONLY Requires a dedicated GFCI protected separate circuit.

RapidHeat™: P/N S750000

Product Shown: Luxura 5 Whirlpool Bath with 3 Tile Flange Left Hand Model: F941

\* Measurements inside unit represent cutout in floor to allow for drain/overflow.

Minimum Service Access dimensions given.

## FEATURES, UPGRADES & ACCESSORIES

- Right and Left Hand Drain Location
- · Accessories / Hardware:

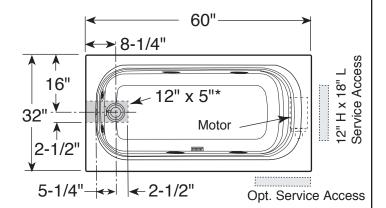
Trip-Lever Drain Kit #X559 Rotary Drain Kit, 26" Cable #8730 TheraPro Jet Trim Kit: #GU44 AccuPro Jet Trim Kit: #GU45

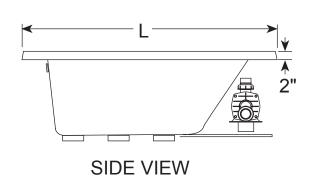
• Trim Kit Finishes Available:

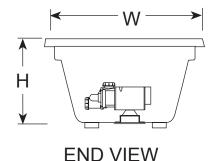
(827) - Chrome

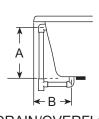
(826) – Brushed Nickel

(845) - Oil Rubbed Bronze









DRAIN/OVERFLOW