Motion Activated **DECORATIVE LIGHTING**

Heath Zenith

SPECIFICATION SHEET

Model # **SL-4191**



Available Colors: Black (SL-4191-BK) and White (SL-4191-WH)

SPECIFICATIONS

Power Supply

• 120VAC, 60 Hz

Wires

• AWG#18 (UL Recognized)

Max Load

• Up to 100 Watts Incandescent, Medium Base

Operating Temperature

• -22° F to +120° F

Sensor Capacity

• Up to 360 Watts (3.0 A) Maximum Incandescent

Range

• Detects motion up to 30 Feet

Operating Modes

• TEST, AUTO/ACCENT, MANUAL

ON-Timer

• TEST. 1. 5 or 10 Minutes

DUALBRITE® Timer

• OFF, 3 hours, 6 hours or dusk-to-dawn



Dimensions

W· 6"

D: 8.5"

H: 17.375"

Features

- · Clear beveled glass
- · Die cast, weather resistant finish
- 180° motion detection angle
- Selectable on-time from 1, 5 or 10 minutes
- · Adjustable sensitivity
- 2 Year Warranty

Applications

Porch

Garage

Breezeway

Operating Modes

TEST: Overrides the photocell to allow the light to be setup during daylight hours.

AUTO/ACCENT: Lights automatically come on when motion is detected and then dim to 50% brightness when DUAL-BRITE® is turned on.

MANUAL: Lights stay on full bright until dawn. Photocell then resets light to AUTO mode.

DUALBRITE® Timer

Dims light to 50% power for accent lighting. There are 3 preset selections for the amount of time the lights stay on: 3 hours after dusk, 6 hours after dusk, or dusk-to-dawn. Can also be turned OFF.

ON-Timer

Turns lights on full bright when motion is detected. There are 4 preset selections for the amount of time the lights stay on: Test (5 seconds), 1, 5 or 10 minutes.

Adjustable Sensitivity

You can adjust the motion sensor's sensitivity to movement of heat.



Meets the ENERGY STAR® guidelines when Dual Brite® function is off.

JOB #			
JOB NAI	ME		
1			

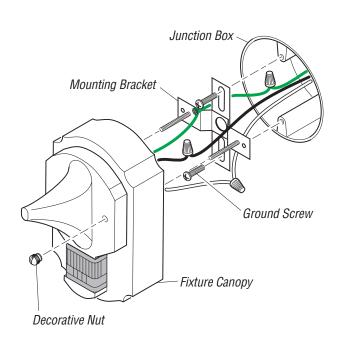


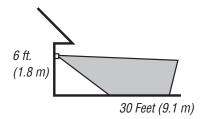
2445 Nashville Road P.O. Box 90045 Bowling Green, KY 42102-9045

Tech Service (800) 858-8501 Sales (270) 846-8400 Fax (270) 846-8501

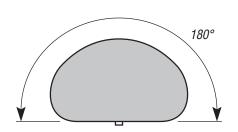
www.heath-zenith.com

USAGE & COVERAGE





MAXIMUM RANGE

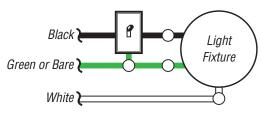


COVERAGE ANGLE (TOP VIEW)

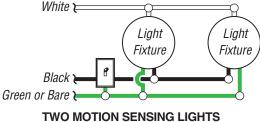
WIRING



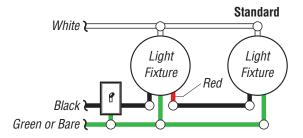
WARNING: Turn power off at the circuit breaker before wiring.



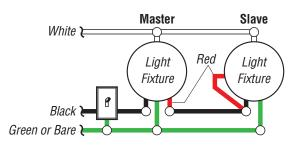
ONE MOTION SENSING LIGHT



TWO MOTION SENSING LIGHTS (WORKING INDEPENDENTLY)



WIRING MOTION SENSING LIGHT TO CONTROL STANDARD FIXTURE



WIRING MOTION SENSING LIGHT TO CONTROL ANOTHER MOTION SENSING LIGHT

www.heath-zenith.com