JT3500DF GE® 30" Built-In Double Wall Oven

Dimensions and Installation Information (in inches)

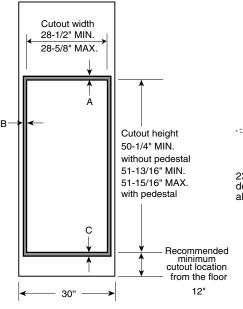
Note: Cabinets installed adjacent to wall ovens must have an adhesion spec of at least a 194°F temperature rating.

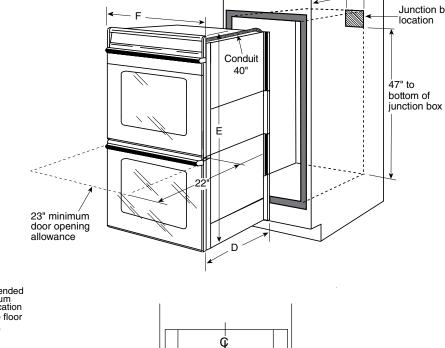
Door handle protrudes 3" from door face. Cabinets and drawers on adjacent 45° and 90° walls should be placed to avoid interference with the handle.

Electric wall ovens are not approved for installation with a plug and receptacle. They must be hard wired in accordance with installation instructions.

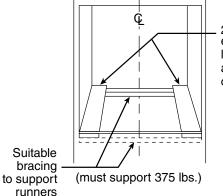
Installation Information: Before installing, consult installation instructions packed with product for current dimensional data.

KW Rating	
240V	8.4
208V	6.3
Breaker Size	
240V	40 Amps
208V	40 Amps





	0.0000
Cabinet	30"
A – Overlap of oven at top of cutout	1"
B – Overlap of oven over side of edges of cutout	3/4"
C – Overlap of oven at bottom of cutout	1-1/4"
Oven	
D – Overall depth with handle	27-3/16"
E – Overall height with trim	52-5/8"
F - Overall width	29-3/4"



2 x 4 or equivalent runners level with bottom of cutout and flush with sides of cutout or solid bottom floor.

9-1/2" MAX.

Cutout depth 23-1/2" MIN Junction box

location







For answers to your Monogram® or GE appliance questions, visit our website at geappliances.com or call GE Answer Center® service, 800.626.2000.

JT3550

JT3500DF GE® 30" Built-In Double Wall Oven

Features and Benefits

- Self-Clean with Steam Clean Option (Both Ovens) Clean your oven the way you want
- Self-Clean Heavy-Duty Oven Racks Conveniently clean your oven and racks together
- Ten-Pass Bake Element Even baking is assured with heat that covers more surface area
- Eight-Pass Broil Element Get full broil coverage and even browning from edge to edge
- Double Oven 10.0 cu. ft. Total Oven Capacity (5.0 cu. ft. Both Ovens)
 Large meals are easy with capacity that fits more at one time
- Black Gloss Oven Interior Enjoy a clean and sleek appearance
- Electronic Touch Controls Confidently operate the oven with one easy touch
- Hidden Bake Make cleanup easy by eliminating hard-toreach areas
- Audible Preheat Signal Know when the oven is ready
- Certified Sabbath Mode Prepare foods by kosher standards
- Model JT3500DFBB Black on black
- Model JT3500DFCC Bisque on bisque
- Model JT3500DFWW White on white

