JK5500SF

GE® 27" Built-In Double Convection Wall Oven

Dimensions and Installation Information (in inches)

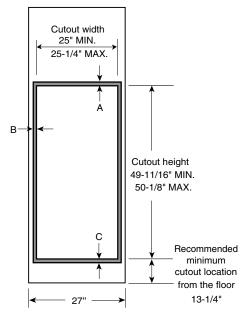
Note: Cabinets installed adjacent to wall ovens must have an adhesion spec of at least a 194°F temperature rating.

Door handle protrudes 3" from door face. Cabinets and drawers on adjacent 45° and 90° walls should be placed to avoid interference with the handle.

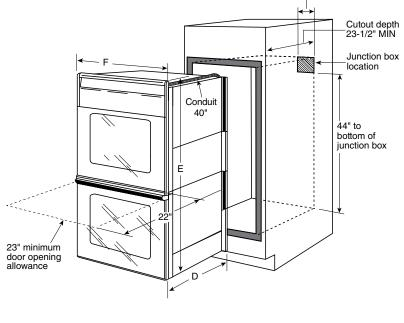
Electric wall ovens are not approved for installation with a plug and receptacle. They must be hard wired in accordance with installation instructions.

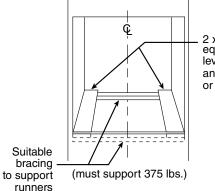
Installation Information: Before installing, consult installation instructions packed with product for current dimensional data.

KW Rating		
240V	7.2	
208V	5.4	
Breaker Size		
240V	30 Amps	
208V	30 Amps	



	JK5500
Cabinet	27"
A – Overlap of oven at top of cutout	1"
B – Overlap of oven over side of edges of cutout	1"
C – Overlap of oven at bottom of cutout	1"
Oven	
D – Overall depth with handle	26-23/32"
E – Overall height with trim	52-1/8"
F - Overall width	26-23/32"



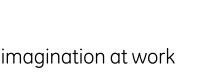


 2 x 4 or equivalent runners level with bottom of cutout and flush with sides of cutout or solid bottom floor.

8-3/4" MAX.







For answers to your Monogram® or GE appliance questions, visit our website at geappliances.com or call GE Answer Center® service, 800.626.2000.

JK5500SF GE® 27" Built-In Double Convection Wall Oven

Features and Benefits

- True European Convection (Upper Oven Only) Achieve delicious results from a third heating element and fan combination
- Self-Clean with Steam Clean Option (Both Ovens) Clean your oven the way you want
- Self-Clean Heavy-Duty Oven Racks Conveniently clean your oven and racks together
- Glass Touch Controls Set temperatures quickly and clean with little effort
- Halogen Interior Oven Lighting Easily see how your food is baking
- Ten-Pass Bake Element Even baking is assured with heat that covers more surface area
- Eight-Pass Broil Element Get full broil coverage and even browning from edge to edge
- Double Oven 8.6 cu. ft. Total Oven Capacity (4.3 cu. ft. Both Ovens) Large meals are easy with capacity that fits more at one time
- Black Gloss Oven Interior Enjoy a clean and sleek appearance
- Hidden Bake Make cleanup easy by eliminating hard-to-reach areas
- Model JK5500SFSS Stainless steel

