




- AWARD WINNING DESIGN makes the Leonardo Classico Series of built in ovens the ultimate in good taste. Having earned Design Journal's 2007 PLATINUM ADEX award for design excellence-recognizing its unique, stunning, three-dimensional design and supreme beauty-this series is a presence in any kitchen.
- TRUE EUROPEAN DUAL CONVECTION OVEN by Fulgor provides the industry's best dual convection system for more exacting cooking performance. These ovens come standard with dual 1,300 Watt true European convection heating elements, for a total of 2,600 Watts that, unlike other systems, can be used simultaneously throughout all convection cooking functions. Fulgor is one of very few manufacturers offering dual convection in North America, leveraging our 60 years of experience as true cooking professionals who understand the technology.
- ELEVEN PRESET COOKING FUNCTIONS on all convection models for more customized cooking to help you cook your meals with speed and precision. Presets include Convection Bake, Convection Broil, Convection Roast, Pizza, Bake, Broil, Dehydrate, Proof, Defrost, Warming, and Clean.
- VARIABLE SELF-CLEAN MODE is the fastest and most versatile self clean mode available. Our variable self clean mode lets users decide how long to run the self cleaning cycle—anywhere from two to four hours—depending on the level of cleaning the oven needs. The first to introduce residential self cleaning European convection ovens into the USA in 1994, Fulgor includes a self cleaning feature on every oven we produce.
- COOL-TOUCH DOORS set Fulgor ovens apart with an innovative fourth pane of door glass. By adding an additional pane of specially tempered glass, the exterior temperature of Fulgor's oven door is reduced by as much as 40°F during the high-heat self-clean cycle. Another innovative safety method to protect users and their families. Fulgor has one of the coolest surface temperatures in the industry.

## STANDARD FEATURES

- > Steady Hinges
- > Super Fast Preheat
- > Delayed Start Time
- > Concealed 8 Pass Bake Element
- > Side Wall Halogen Lighting
- > Child Safety Lockout
- > Oversized Oven Capacity
- > Telescopic Rack in Convection Cavity
- > Porcelain Enameled Racks
- > Extra-Wide 10 Pass Broiler Element
- > Sabbath Mode Function
- > Six Rack Positions
- > Included Meat Probe
- > Included Grill Set
- 2 YEARS WARRANTY for all Fulgor Milano appliances. We offer the industry's best-in-class Warranty for all our appliances. Two years parts and labor.

### Fulgor LLC

44900 Acacia Lane • Suite 106 Sterling, VA 20166 • USA Office Tel 703.466.0465 Toll Free Number 1.800.926.2032



FULGOR

MILANO



NEW 500 SERIES KNOB





500 SERIES AND 700 SERIES ARE AVAILABLE WITH ACCESSORY HANDLES



### **LEONARDO (700 SERIES)**

Offering the most advanced technology available and a unique, award-winning design, this flagship line is an unparalleled masterpiece on the market, adding a designer touch to any kitchen.



#### **500 SERIES**

Leveraging technology developed for calculated performance, this modern workhorse marries style and innovation while offering maximum flexibility and many of our finest features.

SIZESOPSOPSOPSOPCOMPROUNTIONStydeStydeStydeStydeCOMPROUNTIONStydeStydeStydeStydeNam SourceElectricElectricElectricCOMPTON LANKELHUMISTIC - ElectronicHUMISTIC - ElectronicElectricCOMPTON LANKELHUMISTIC - ElectronicBuseHeat (ED)BuseHeat (ED)Over Noordig NamLarges Normany (Electronic)BuseHeat (ED)BuseHeat (ED)Over Noordig NamLarges Normany (Electronic)Fair Prene Heat Releated CleanFair Prene Heat Releated CleanOver Noordig NamLarges Normany (Electronic)Fair Prene Heat Releated CleanFair Prene Heat Releated CleanOver Noordig NamKang Dis / Algostable Steany (Tit)Heagy (Large Scott Tricking)Fair Prene Heat Releated CleanOver Noordig NamStode V/ 1032 WStode V/ 1032 WStode W/ 1032 WBol Eventer MultageStode W/ 1032 WStode W/	MODEL NUMBER //COLORS*			SOVB73031C //SS
CONFINGUATIONSingleSingleSingleSingleOwn Type (ApunSfrightThomalThe European Dat ConnoctionThe European Dat ConnoctionPuis SourceBodrisBodrisBodrisCONTROL MARLBodrisBodrisBodrisCONTROL MARLBodrisBodrisBodrisCONTROL MARLBodrisBodrisBodrisCONTROL MARLBodrisBodrisBodrisCONTROL MARLBodrisBodrisBodrisCONTROL MARLLarge See Through GassLarge See Through GassCarge See Through GassControl SysteFor Paru Mad Robiatiat BassFor Paru Mad Robiatiat BassFor Paru Mad Robiatiat BassControl MarkBodrisStood W / 1020 WStood W / 1020 WControl Paru MarkStood W / 1020 WStood W / 1020 WConcession Parts Base BaberStood W / 1020 WStood W / 1020 WConcession Parts Base BaberStood W / 1020 WStood W / 1020 WStood M AddrisStood W / 1020 WStood W / 1020 WStood M AddrisStood W / 1020 WStood W / 1020 WStood M AddrisStood W / 1020 WStood W / 1020 WStood M AddrisStood W / 1020 WStood W / 1020 WStood M AddrisStood W / 1020 WStood W / 1020 WStadual MadeStood W / 1020 WStood W / 1020 WStadual MadeStood W / 1020 WStood W / 1020 WStadual MadeStood W / 1020 WStood W / 1020 WStadual MadeStood W / 1020 WStood W / 1020 WSt	500 SERIES MODEL NUMBER //COLORS*	SOVB53011CSS	SOVB53021CSS	S0VB53031C//BL,WH,SS
Deen Kpee UppeerSingleThermalInse European Dual ConnectionInse European Dual ConnectionFund SourceBochicEbericBochicCONTROL NAMEL.EbericBitchicControl TypeaMINUSTIC - ElectronicMINUSTIC - ElectronicMINUSTIC - ElectronicDering TypeaBitseffed LEDBitseffed LEDBitseffed LEDCONTROL SourceLarge Sco Through GasaLarge Sco Through GasaLarge Sco Through GasaCONTROL SourceFace Tree Here Here Here Here Here Here Her	SIZE	30"	30"	30"
Fail Surves         Pachte         Pachte         Pachte         Pachte           Control UNNEL               Control Unnet         Bus/Not         B	CONFIGURATION	Single	Single	Single
CONTROL PAREL         CONTROL PAREL           CONTROL PARE         BueRed LED         BueRed LED         BueRed LED           Display Type         BueRed LED         BueRed LED         BueRed LED           OWN DOORS)         Large Sam Throagh Blass         Large Sam Throagh Blass         Large Sam Throagh Blass           Cont Dar Technology         Fair Pane Mail Resident Blass         Fair Pane Meal Resident Blass         Fair Pane Meal Resident Blass           Cont Dar Technology         Fair Pane Meal Resident Blass         Fair Pane Meal Resident Blass         Fair Pane Meal Resident Blass           Cont Part Mark         Many Dudy Adjustable Sondy Till         Many Dudy Adjustable Sondy Till         Many Dudy Adjustable Sondy Till           OWN FACURES         ***         ***         ***         ***           Contextor         Stoll W / 1032 W         Stoll W / 1032 W         Stoll W / 1032 W           Boal Beamerit Wattage         0:00 W         3000 W         3000 W         3000 W           Contextor         Beamerit Muttage         *         *         *           Variable Staf Coan         *         *         *         *           Coll Lock         *         *         *         *           Core Coant Coant         *         *         * <td< td=""><td>Oven Type Upper/Single</td><td>Thermal</td><td>True European Dual Convection</td><td>True European Dual Convection</td></td<>	Oven Type Upper/Single	Thermal	True European Dual Convection	True European Dual Convection
Carinal Typa         HMMCSTC - Elactonic         HMMCSTC - Elactonic         HMMCSTC - Elactonic           Digital Typa         BucRa LED         BucRa LED         BucRa LED           Own Doors         Large See Through Glass         Large See Through Glass         Large See Through Glass           Own Door Hong         Four Pane Hot Restart Glass           Own Hong         Four Pane Hot Restart Glass         Four Pane Hot Restart Glass         Four Pane Hot Restart Glass           OWN HEATURES         Stoll V / 102 W         3500 V / 102 W         3000 W         300	Fuel Source	Electric	Electric	Electric
Carinal Typa         HMMCSTC - Elactonic         HMMCSTC - Elactonic         HMMCSTC - Elactonic           Digital Typa         BucRa LED         BucRa LED         BucRa LED           Own Doors         Large See Through Glass         Large See Through Glass         Large See Through Glass           Own Door Hong         Four Pane Hot Restart Glass           Own Hong         Four Pane Hot Restart Glass         Four Pane Hot Restart Glass         Four Pane Hot Restart Glass           OWN HEATURES         Stoll V / 102 W         3500 V / 102 W         3000 W         300				
Display Type         Blue Red LED         Blue Red LED         Blue Red LED           VEN DOOKING)	CONTROL PANEL			
OVEN DOOR(S)         Eurge See Through Glass         Large See Through Glass         Large See Through Glass           Cool Joor Technology         Four Pane Heat Relatant Glass         Four Pane Heat Relatant Glass         Four Pane Heat Relatant Glass           Cool Joor Tinchnology         Heav Duly Adjutable Steady Tit         Heavy Duly Adjutable Steady Tit         Heavy Duly Adjutable Steady Tit           VENN FEATURES              Dens Beal Element Mattage         3000 W / 1032 W         3000 W / 1032 W         3000 W           Gronesider 8 Pass Base Demont Wattage         3000 W         3000 W         3000 W           Conceller 8 Pass Base Demont Wattage         3000 W         3000 W         3000 W           Conceller 8 Pass Base Demont Wattage         3000 W         3000 W         3000 W           Conceller 8 Pass Base Demont Wattage         .         .         .           Conceller 8 Pass Base Demont Wattage         .         .         .           Statuth Modo         .         .         .         .           Diff Lock         .         .         .         .           Diff Lock         .         .         .         .           Diff Lock         .         .         .         .           Diff L	Control Type	HAWK3TC - Electronic	HAWK3TC - Electronic	HAWK3TC - Electronic
Own Glass WindowLarge See Through GlassLarge See Through GlassFour Pane Hear Resistant GlassDoor HingoHeavy Duty Adjustable Steady TillHeavy Duty Adjustable Steady TillHeavy Duty Adjustable Steady TillHeavy Duty Adjustable Steady TillOVEN FEATURES\$300 W / 1032 W3000 W / 1032 W3000 W / 1032 W3000 W / 1032 WSteade Steade Steade Steade Wittinge000 W3000 W3000 WConcells of Ress Bace Ement Wattinge000 W3000 W3000 WConcells of Ress Bace Ement Wattinge000 W3000 W2×1300 WConcells of Ress Bace Ement Wattinge000 W3000 W2×1300 WConcells of Ress Bace Ement Wattinge000 W3000 W3000 WConcells of Ress Bace Ement Wattinge4.34.34.1Charter of Decoding Modes10113000 WConcel Cosing Modes	Display Type	Blue/Red LED	Blue/Red LED	Blue/Red LED
Cad Daor TechnologyFour Pane Heat Resistant GlassFour Pane Heat Resistant GlassFour Pane Heat Resistant GlassDort HingHenry Duty Adjustable Steady TiltHenry Duty Adjustable Steady TiltHenry Duty Adjustable Steady TiltOVEN FEATURESS600 W / 1032 WS600 W / 1032 WS600 W / 1032 WDaras Biol Enements Wattago3000 W3000 W2000 WConcested 8 Pass. Bake Enement Wattage3000 W3000 W201300 WConcested 8 Pass. Bake Enement Wattage3000 W201300 W21300 WConcested 8 Pass. Bake Enement WattageConcested 8 Pass. Bake Enement WattageStatustin ModeConcested 8 Pass. Bake Enement WattageWattage Set CleanMade Set CleanUif Lio CkWattage Set CleanWattage Set Clean<	OVEN DOOR(S)			
Door Hinge         Heavy Duty Adjustable Steady Tilt         Heavy Duty Adjustable Steady Tilt         Heavy Duty Adjustable Steady Tilt           10 Pase Broal Elements Wattage         3500 W / 1032 W         3500 W / 1032 W         3500 W / 1032 W           Dia Beroal Elements Wattage         3000 W         3000 W         3000 W           Concessed 6 Pase Bake Element Wattage         3000 W         3000 W         3000 W           Concessed 6 Pase Bake Element Wattage         3000 W         2x 1300 W           Variable Self Clean         4         4         4           Concessed 6 Pase Bake Element Wattage         6         6         6           Child Look         6         6         6         6           Child Look         6         6         6         6           Child Look         11         11         11         11           Namber Clocking Modes         14         11         11         11           Ster Vall Durins Marks         6         6         6         6           Concestarks         1         11         11         11         11         11         11         11         11         11         11         11         10         11         11         11         11	Oven Glass Window	Large See Through Glass	Large See Through Glass	Large See Through Glass
OVEN FEATURES           10 Pass Bolis Binnents Wattago         3500 W / 1032 W         3500 W / 1032 W           Brail Element Heat Reflector         •         •           Dronselat & Pass Bake Benentt Wattage         3000 W         3000 W           Convection Element Wattage         3000 W         3000 W           Convection Element Wattage         3000 W         3000 W           Convection Element Wattage         0         •           Variable Sel Celan         •         •           Child Lock         •         •         •           VDE CAMTY - SINGLE / UPPER OF DOUBLE         •         •         •           Calard Ju (JT)         11         11         11         11           Number of Cooking Modes         11         11         11         11           Super fast Prehat Function         •         •         •           Chronned Racks         0         6         6         6           Super fast Prehat Function         •         •         •           Chronned Rau/se	Cool Door Technology	Four Pane Heat Resistant Glass	Four Pane Heat Resistant Glass	Four Pane Heat Resistant Glass
10 Pass Broll Elments Wattage         3500 W / 1032 W         3500 W / 1032 W         3500 W / 1032 W           Broll Elments Heat Pathetor         •         •         •           Conceside Pass Bake Elment Wattage         3000 W         3000 W         2000 W           Conceside Pass Bake Elment Wattage         3000 W         3000 W         2x 1300 W           Variable Self Clean         •         •         •           Sabbath Mode         •         •         •           Child Lock         •         •         •           Timer         •         •         •           OVEN CAVITY - SINGLE / UPPER OF DOUBLE         -         •         •           Quest Pass Park Information         •         •         •         •           OVEN CAVITY - SINGLE / UPPER OF DOUBLE         -         •         •         •           Quest Park Parketon         •         •         •         •         •           Quest Park Parketon         •         <	Door Hinge	Heavy Duty Adjustable Steady Tilt	Heavy Duty Adjustable Steady Tilt	Heavy Duty Adjustable Steady Tilt
Brail Element Heat Reflector         •         •         •           Conceated 8 Pass Bake Element Wattage         3000 W         3000 W         2000 W           Conceated 8 Pass Bake Element Wattage         2500 W         2 x 1300 W           Conceated 8 Pass Bake Element Wattage         -         -           Variable Soft Clean         -         -           Stablah Mode         -         -           Child Lock         -         -           Child Lock         -         -           Child Lock         -         -           OVEN CAVITY - SINGLE / UPPER OF DOUBLE         -         -           Capach / (cut) Th         4.3         4.3         4.1           Number of Cooking Modes         11         11         11           Super Fast Preheat Function         -         -         -           Super	OVEN FEATURES			
Concealed 8 Pass Bake Element Wattage         3000 W         3000 W           Convection Element Wattage         2500 W         2 x 1300 W           Variable SEI Clean         •         •           Subbath Mode         •         •           Child Lock         •         •           ConvexTimer         •         •           Super Fast Preheat Function         •         •           Super Fast Preheat Function         •         •           Reak Positions         6         6         6           ConvexTimer         •         •         •           ConvexTimer         •         •         •	10 Pass Broil Elements Wattage	3500 W / 1032 W	3500 W / 1032 W	3500 W / 1032 W
Convection Element Wattage2500 W2 x 1300 WVariable Self Clean••Sabbath Mode••Sabbath Mode••Child Look••Timer••OVEN CAVITY - SINCLE / UPPER OF DOUBLE•Caracally (or 104.34.3Number of Cooking Modes1111Sapar Fast Preheat Function•Soper Fast Preheat Function•Corrond Racks22Rack Positions66Stere Wall 200W Halogen Lights33Stere Wall 200W Halogen Lights33ACCESSORIESEnameted Grift self (basin + anti splash)••Meta Probe-•Demetadions - Width X helight X Depth29-11/16"x 27-7/8"x 24"29-11/16"x 27-7/8"x 24"Outcut Dimensions - Width X helight X Depth29-11/16"x 27-7/8"x 24"29-11/16"x 27-7/8"x 24"Courcut Dimensions - Width X helight X Depth29-11/16"x 27-7/8"x 24"29-11/16"x 27-7/8"x 24"Courcut Dimensions - Width X helight X Depth29-7/14"x 23-1/4"28-7/16"x 27-1/4"x 23-1/4"Fush Mourt Arialable Ges Instal Manual For Information•••Approximate Ship Weight181181181181POWER / CAUNCA345/3.82349/3.7354/3.84Ampa at 208 / 240 V, 60 HZ345/3.82349/3.7354/3.84Approximate Ship Weight16.7/15.67.1/16.115.7/16.9POUCUT LITERATURE LANGUAGES16	Broil Element Heat Reflector	•	•	•
Variable Self Clean         •         •           Sabbath Mode         •         •           Sabbath Mode         •         •           Child Lock         •         •           Timer         •         •           OVEN CWITY - SINGLE / UPPER OF DOUBLE         •         •           Capacity (cu ft)         4.3         4.3         4.1           Number of Cooking Modes         11         11         11           Super Fast Preheat Function         •         •         •           Corrond Racks         2         2         2           Rack Positions         6         6         6         6           Stde Wall 20W Hadgen Lights         3         3         3         3           ACCESSORIES         -         •         •         •           Entra Telescopic Chrome Rack         Optional         1         1         1           DIMENSIONS / WEGHT (MCHES OR LISS)         -         •         •         •           Currout Dimensions - Width X Height X Depth         29-11/16" x 27-7/8" x 24"         29-11/16" x 27-7/8" x 24"         29-11/16" x 27-7/8" x 24"           Currout Dimensions - Width X Height X Depth         29-11/16" x 27-7/8" x 24"         29-11/16" x 27-	Concealed 8 Pass Bake Element Wattage	3000 W	3000 W	3000 W
Sabbath Mode••Child Lock••Child Lock••Timer••OVE CAVITY - SINGLE / UPPER OF DOUBLECapacity (or th)4.34.34.1Mumber of Cooking Modes1111Super Fast Preheat Function••Super Fast Preheat Function••Sted Wall 20W Halogen Lights333Side Wall 20W Halogen Lights333Sted Wall 20W Halogen Lights••Catcessonies••Catcessonies••Enameled Grift set (basin + anti splash)••Meat Probe••Ever Fast Probe••Ever Fast Probe••Demendions / Weidh X height X Depth29-11/16* x27-7/8* x24*29-11/16* x27-7/8* x24*Cutout Dimensions - Width X Height X Depth28-7/16* x21-1/4* x 23-1/4*28-7/16* x27-1/4* x 23-1/4*Paper Antimes Ship Weight181181181OWER / ANDUSA SUP / 420 V, 60 HZ3.45/3.623.49/3.73.54/3.84Anpois at 208 / 240 V, 60 HZ16.7/15.617.1/16.117.5/16.9PROUCT LITERATURE LANGUAGES•••PROUCT LITERATURE LANGUAGES•••PROUCT LITERATURE LANGUAGES	Convection Element Wattage		2500 W	2 x 1300 W
Child Lock         •         •           Timer         •         •           Timer         •         •           OVER CAVITY - SINGLE / UPPER OF DOUBLE         ·           Canadity (ou ft)         4.3         4.3         4.1           Number of Cooking Modes         11         11         11           Super Fast Preheat Function         •         •           Chromed Racks         2         2           Rack Positions         6         6           Stde Wall 20W Halogen Lights         3         3           Stde Wall 20W Halogen Lights         3         3           Ceccssories         -         -           Fara Telescopic Chrome Rack         Optional         1           Differsions - Width x Height x Depth         29-11/16" x 27-7/8" x 24"         29-11/16" x 27-7/8" x 24"           Cutout Dimensions - Width x Height X Depth         29-11/16" x 27-7/8" x 24"         29-11/16" x 27-7/8" x 24"           Quitout Dimensions - Width x Height X Depth         28-7/16" x 27-1/4" x 23-1/4"         28-7/16" x 27-1/4" x 23-1/4"           Rayrowinate Ship Weight         181         181         181           Approximate Ship Weight         181         181         181           PowEF / RATINES	Variable Self Clean	•	•	•
Immer         •         •           OVEN CAVITY - SINGLE / UPPER OF DOUBLE           Capacity (cu ft)         4.3         4.3         4.1           Number of Cooking Modes         11         11         11           Super Fash Preheat Function         •         •         •           Orromed Racks         2         2         2         2           Rack Positions         6         6         6         6           Side Vall 20W Halogen Lights         3         3         3         3           ACCESSORIES         -         •         •         •           Fara Telescopic Chrome Rack         Optional         1         1         1           DIMESSIONS / WEIGHT (INCHES OR LES)         -         •         •         •           Overall Dimensions - Width x Height x Depth         29-11/16* x27-7/8* x 24*         29-11/16* x 27-7/8* x 24*	Sabbath Mode	•	•	•
OVEN CAVITY - SINGLE / UPPER OF DOUBLE           Capacity (cu ft)         4.3         4.3         4.1           Number of Cooking Modes         11         11         11           Super Fast Preheat Function         •         •         •           Chromed Racks         2         2         2           Rack Positions         6         6         6           Side Wall 20W Halogen Lights         3         3         3           ACCESSORIES         -         •         •           ACCESSORIES         -         •         •           Extra Telescopic Chrome Rack         Optional         1         1           DIMENSIONS / WEIGHT (INCHES OR LBS)         -         •         •           Oreral Dimensions - Width X Height X Depth         29-11/16" x 27-7/8" x 24"         29-11/16" x 27-7/8" x 24"         29-11/16" x 27-7/8" x 24"           Outer all Dimensions - Width X Height X Depth         29-11/16" x 27-7/8" x 24"         29-11/16" x 27-7/8" x 24"         29-11/16" x 27-7/8" x 24"           Cutout Dimensions - Width X Height X Depth         29-11/16" x 27-7/8" x 24"         29-7/16" x 27-1/4" x 23-1/4"         28-7/16" x 27-1/4" x 23-1/4"           Ship Mount Available (See Instal Manual For Information)         •         •         •           Por	Child Lock	•	•	•
Capacity (ou ft)         4.3         4.3         4.1           Number of Cooking Modes         11         11         11           Super Fast Preheat Function         •         •         •           Super Fast Preheat Function         •         •         •           Chromed Racks         2         2         2           Rack Positions         6         6         6           Side Wall 20W Halogen Lights         3         3         3           ACCESSORIES         -         -         -           Enameled Girll set (basin + anti splash)         •         •         -           Meat Probe         -         -         -         -           Extra Telescopic Chrome Rack         Optional         1         1         -           DIMENSIONS / WEIGHT (INCHES OR LBS)         -         -         -         -           Cuitout Dimensions - Width X Height X Depth         29-11/16* x27-7/8* x24*         20-11/16* x27-7/8* x24*         20-11/16* x27-7/8* x24*         20-11/16* x27-7/8* x24*         20-11/16* x27-7/8* x24*         <	Timer	•	•	•
Number of Cooking Modes         11         11         11           Super Fast Preheat Function         •         •         •           Chromed Racks         2         2         2           Rack Positions         6         6         6           Side Wall 20W Halogen Lights         3         3         3           ACCESSORIES         -         -         -           ACCESSORIES         -         •         •           Enameled Grill set (basin + anti splash)         •         •         •           Meat Probe         -         •         •           Extra Telescopic Chrome Rack         Optional         1         1           DIMENSIONS / WellGHT (INCHES OR LBS)         -         •         •           Overall Dimensions - Width x Height x Depth         29-11/16" x 27-7/8" x 24"         29-11/16" x 27-7/8" x 24"         29-11/16" x 27-7/8" x 24"           Clobut Dimensions - Width x Height x Depth         28-7/16" x 27-1/4" x 23-1/4"         28-7/16" x 27-1/4" x 23-1/4"         28-7/16" x 27-1/4" x 23-1/4"           Approximate Ship Weight         181         181         181         181           POWER / RATINGS         X45 / 3.62         3.49 / 3.7         3.54 / 3.84           Ange at 208 / 240 V, 60 HZ	OVEN CAVITY - SINGLE / UPPER OF DOUBLE			
Super Fast Preheat Function         •         •         •           Chromed Racks         2         2         2           Rack Positions         6         6         6           Side Wall 20W Halogen Lights         3         3         3           ACCESSORIES         -         -         -           Fameled Grill set (basin + anti splash)         •         •         •           Meat Probe         -         •         -           Extra Telescopic Chrome Rack         Optional         1         1           DIMENSIONS / WEIGHT (INCHES OR LBS)         -         -         -           Overall Dimensions - Width x Height x Depth         29-11/16" x 27-7/8" x 24"         29-11/16" x 27-7/8" x 24"         29-11/16" x 27-7/8" x 24"           Cubut Dimensions - Width x Height x Depth         29-11/16" x 27-7/8" x 24"         29-11/16" x 27-7/8" x 24"         29-11/16" x 27-1/4" x 23-1/4"           Fush Mount Available (See Instatit Manual For Information)         •         •         •         •           Approximate Ship Weight         181         181         181         181         181           POWER / RATINGS         -         -         •         •         •           RVR Ating at 208 / 240 V, 60 HZ         3.45 / 3.62 </td <td>Capacity (cu ft)</td> <td>4.3</td> <td>4.3</td> <td>4.1</td>	Capacity (cu ft)	4.3	4.3	4.1
Chromed Racks         2         2         2           Rack Positions         6         6         6           Side Wall 20W Halogen Lights         3         3         3           ACCESSORIES         -         -         -           ACCESSORIES         -         -         -           Enameled Grill set (basin + anti splash )         •         •         -           Meat Probe         -         -         -           Extra Telescopic Chrome Rack         Optional         1         1           DIMENSIONS / WEIGHT (INCHES OR LESS)         -         -         -           Querall Dimensions - Width x Height x Depth         29-11/16* x 27-7/8* x 24*         29-11/16* x 27-7/8* x 24*         29-11/16* x 27-7/8* x 24*           Cutout Dimensions - Width x Height x Depth         28-7/16* x 27-1/4* x 23-1/4*         28-7/16* x 27-1/4* x 23-1/4*         28-7/16* x 27-1/4* x 23-1/4*           Flush Mount Available (See Install Manual For Information)         •         •         •           Approximate Ship Weight         181         181         181           POWER / RATINGS         -         •         •           KW Rating at 208 / 240 V, 60 HZ         3.45 / 3.62         3.49 / 3.7         3.54 / 3.84           Apros at 208 /	Number of Cooking Modes	11	11	11
Back Positions         6         6         6           Side Wall 20W Halogen Lights         3         3         3           ACCESSORIES         -         -         -           Accessories         -         -         -           Extra Telescopic Chrome Rack         Optional         1         1           DIMENSIONS / WEIGHT (INCHES OR LBS)         -         -         -           Overall Dimensions - Width x Height x Depth         29-11/16" x 27-7/8" x 24"         29-11/16" x 27-7/8" x 24"         29-11/16" x 27-7/8" x 24"           Quitout Dimensions - Width x Height x Depth         29-11/16" x 27-7/8" x 24"         29-11/16" x 27-7/8" x 24"         29-11/16" x 27-7/8" x 24"           Approximate Ship Weight         181         181         181         181           POWER / RATINGS         -         -         -         -           KW Rating at 208 / 240 V, 60 HZ         3.45 / 3.62         3.49 / 3.7         3.54 / 3.84         -           Approximate LANGUAGES         -         -         -         -         -	Super Fast Preheat Function	•	•	0
Side Wall 20W Halogen Lights         3         3         3           Accessories	Chromed Racks	2	2	2
ACCESSORIESEnameled Grill set (basin + anti splash)••Meat Probe••Extra Telescopic Chrome RackOptional1DIMENSIONS / WEIGHT (INCHES OR LBS)Overall Dimensions - Width x Height x Depth29-11/16" x 27-7/8" x 24"29-11/16" x 27-7/8" x 24"29-11/16" x 27-7/8" x 24"Cutout Dimensions - Width x Height x Depth29-11/16" x 27-7/8" x 24"29-11/16" x 27-7/8" x 24"Cutout Dimensions - Width x Height x Depth28-7/16" x 27-1/4" x 23-1/4"28-7/16" x 27-1/4" x 23-1/4"Cutout Dimensions - Width x Height x Depth28-7/16" x 27-1/4" x 23-1/4"28-7/16" x 27-1/4" x 23-1/4"Cutout Dimensions - Width x Height x Depth28-7/16" x 27-1/4" x 23-1/4"28-7/16" x 27-1/4" x 23-1/4"POWER / RATINGSKW Rating at 208 / 240 V, 60 HZ3.45 / 3.623.49 / 3.73.54 / 3.84Amys at 208 / 240 V, 60 HZ16.7 / 15.617.1 / 16.117.5 / 16.9PRODUCT LITERATURE LANGUAGES	Rack Positions	6	6	6
Enameled Grill set ( basin + anti splash )         •         •         •           Meat Probe         •         •           Extra Telescopic Chrome Rack         Optional         1         1           DIMENSIONS / WEIGHT (INCHES OR LBS)         •         •         •           Overall Dimensions - Width x Height x Depth         29-11/16" x 27-7/8" x 24"         29-11/16" x 27-7/8" x 24"         29-11/16" x 27-7/8" x 24"           Cutout Dimensions - Width x Height x Depth         28-7/16" x 27-1/4" x 23-1/4"         28-7/16" x 27-1/4" x 23-1/4"         28-7/16" x 27-1/4" x 23-1/4"           Flush Mount Available (See Install Manual For Information)         •         •         •           Approximate Ship Weight         181         181         181           POWER / RATINGS         *         *         *           KW Rating at 208 / 240 V, 60 HZ         3.45 / 3.62         3.49 / 3.7         3.54 / 3.84           Amps at 208 / 240 V, 60 HZ         16.7 / 15.6         17.1 / 16.1         17.5 / 16.9           PRODUCT LITERATURE LANGUAGES         *         *         *	Side Wall 20W Halogen Lights	3	3	3
Enameled Grill set ( basin + anti splash )         •         •         •           Meat Probe         •         •           Extra Telescopic Chrome Rack         Optional         1         1           DIMENSIONS / WEIGHT (INCHES OR LBS)         •         •         •           Overall Dimensions - Width x Height x Depth         29-11/16" x 27-7/8" x 24"         29-11/16" x 27-7/8" x 24"         29-11/16" x 27-7/8" x 24"           Cutout Dimensions - Width x Height x Depth         28-7/16" x 27-1/4" x 23-1/4"         28-7/16" x 27-1/4" x 23-1/4"         28-7/16" x 27-1/4" x 23-1/4"           Flush Mount Available (See Instail Manual For Information)         •         •         •           Approximate Ship Weight         181         181         181           POWER / RATINGS         *         *         *           KW Rating at 208 / 240 V, 60 HZ         3.45 / 3.62         3.49 / 3.7         3.54 / 3.84           Amps at 208 / 240 V, 60 HZ         16.7 / 15.6         17.1 / 16.1         17.5 / 16.9           PRODUCT LITERATURE LANGUAGES         *         *         *				
Meat Probe         •           Extra Telescopic Chrome Rack         Optional         1         1           DIMENSIONS / WEIGHT (INCHES OR LBS)         •         •         •           Overall Dimensions - Width x Height x Depth         29-11/16" x 27-7/8" x 24"         29-11/16" x 27-7/8" x 24"         29-11/16" x 27-7/8" x 24"           Cutout Dimensions - Width x Height x Depth         28-7/16" x 27-1/4" x 23-1/4"         28-7/16" x 27-1/4" x 23-1/4"         28-7/16" x 27-1/4" x 23-1/4"           Rush Mount Available (See Install Manual For Information)         •         •         •           Approximate Ship Weight         181         181         181           POWER / RATINGS          X49 / 3.7         3.54 / 3.84           KW Rating at 208 / 240 V, 60 HZ         3.45 / 3.62         3.49 / 3.7         3.54 / 3.84           Amps at 208 / 240 V, 60 HZ         16.7 / 15.6         17.1 / 16.1         17.5 / 16.9	ACCESSORIES			
Extra Telescopic Chrome Rack         Optional         1         1           DIMENSIONS / WEIGHT (INCHES OR LBS)         U         1           Overall Dimensions - Width x Height x Depth         29-11/16" x 27-7/8" x 24"         29-11/16" x 27-7/8" x 24"         29-11/16" x 27-7/8" x 24"           Cutout Dimensions - Width x Height x Depth         28-7/16" x 27-1/4" x 23-1/4"         28-7/16" x 27-1/4" x 23-1/4"         28-7/16" x 27-1/4" x 23-1/4"           Cutout Dimensions - Width x Height x Depth         28-7/16" x 27-1/4" x 23-1/4"         28-7/16" x 27-1/4" x 23-1/4"         28-7/16" x 27-1/4" x 23-1/4"           Fush Mount Available (See Install Manual For Information)         •         •         •           Approximate Ship Weight         181         181         181           POWER / RATINGS           S49 / 3.7         3.54 / 3.84           Amps at 208 / 240 V, 60 HZ         16.7 / 15.6         17.1 / 16.1         17.5 / 16.9           PRODUCT LITERATURE LANGUAGES	Enameled Grill set ( basin + anti splash )	٠	•	•
DIMENSIONS / WEIGHT (INCHES OR LBS)           Overall Dimensions - Width x Height x Depth         29-11/16" x 27-7/8" x 24"         29-11/16" x 27-7/8" x 24"         29-11/16" x 27-7/8" x 24"           Cutout Dimensions - Width x Height x Depth         28-7/16" x 27-1/4" x 23-1/4"         28-7/16" x 27-1/4" x 23-1/4"         28-7/16" x 27-1/4" x 23-1/4"           Cutout Dimensions - Width x Height x Depth         28-7/16" x 27-1/4" x 23-1/4"         28-7/16" x 27-1/4" x 23-1/4"         28-7/16" x 27-1/4" x 23-1/4"           Flush Mount Available (See Install Manual For Information)         •         •         •           Approximate Ship Weight         181         181         181           POWER / RATINGS         *         *         *           KW Rating at 208 / 240 V, 60 HZ         3.45 / 3.62         3.49 / 3.7         3.54 / 3.84           Amps at 208 / 240 V, 60 HZ         16.7 / 15.6         17.1 / 16.1         17.5 / 16.9           PRODUCT LITERATURE LANGUAGES         *         *         *	Meat Probe			0
Overall Dimensions - Width x Height x Depth         29-11/16" x 27-7/8" x 24"         29-11/16" x 27-7/8" x 24"         29-11/16" x 27-7/8" x 24"           Cutout Dimensions - Width x Height x Depth         28-7/16" x 27-1/4" x 23-1/4"         28-7/16" x 27-1/4" x 23-1/4"         28-7/16" x 27-1/4" x 23-1/4"           Flush Mount Available (See Install Manual For Information)         •         •         •           Approximate Ship Weight         181         181         181           POWER / RATINGS         *         *         *           KW Rating at 208 / 240 V, 60 HZ         3.45 / 3.62         3.49 / 3.7         3.54 / 3.84           Amps at 208 / 240 V, 60 HZ         16.7 / 15.6         17.1 / 16.1         17.5 / 16.9	Extra Telescopic Chrome Rack	Optional	1	1
Cutout Dimensions - Width x Height x Depth       28-7/16" x 27-1/4" x 23-1/4"       28-7/16" x 27-1/4" x 23-1/4"       28-7/16" x 27-1/4" x 23-1/4"         Flush Mount Available (See Install Manual For Information)       •       •       •         Approximate Ship Weight       181       181       181         POWER / RATINGS        -       -         KW Rating at 208 / 240 V, 60 HZ       3.45 / 3.62       3.49 / 3.7       3.54 / 3.84         Amps at 208 / 240 V, 60 HZ       16.7 / 15.6       17.1 / 16.1       17.5 / 16.9         PRODUCT LITERATURE LANGUAGES       -       -       -	DIMENSIONS / WEIGHT (INCHES OR LBS)			
Flush Mount Available (See Install Manual For Information) <ul> <li>Moment Available (See Install Manual For Information)</li> <li>Reproximate Ship Weight</li> <li>Reproximate Ship Weight</li></ul>	Overall Dimensions - Width x Height x Depth	29-11/16" x 27-7/8" x 24"	29-11/16" x 27-7/8" x 24"	29-11/16" x 27-7/8" x 24"
Approximate Ship Weight         181         181         181           POWER / RATINGS         KW Rating at 208 / 240 V, 60 HZ         3.45 / 3.62         3.49 / 3.7         3.54 / 3.84           Amps at 208 / 240 V, 60 HZ         16.7 / 15.6         17.1 / 16.1         17.5 / 16.9           PRODUCT LITERATURE LANGUAGES         Vertical State St	Cutout Dimensions - Width x Height x Depth	28-7/16" x 27-1/4" x 23-1/4"	28-7/16" x 27-1/4" x 23-1/4"	28-7/16" x 27-1/4" x 23-1/4"
POWER / RATINGS           KW Rating at 208 / 240 V, 60 HZ         3.45 / 3.62         3.49 / 3.7         3.54 / 3.84           Amps at 208 / 240 V, 60 HZ         16.7 / 15.6         17.1 / 16.1         17.5 / 16.9           PRODUCT LITERATURE LANGUAGES         V         V         V         V	Flush Mount Available (See Install Manual For Information)	•	•	•
KW Rating at 208 / 240 V, 60 HZ       3.45 / 3.62       3.49 / 3.7       3.54 / 3.84         Amps at 208 / 240 V, 60 HZ       16.7 / 15.6       17.1 / 16.1       17.5 / 16.9         PRODUCT LITERATURE LANGUAGES       V       V       V       V	Approximate Ship Weight	181	181	181
Amps at 208 / 240 V, 60 HZ     16.7 / 15.6     17.1 / 16.1     17.5 / 16.9       PRODUCT LITERATURE LANGUAGES	POWER / RATINGS			
PRODUCT LITERATURE LANGUAGES	KW Rating at 208 / 240 V, 60 HZ	3.45 / 3.62	3.49 / 3.7	3.54 / 3.84
	Amps at 208 / 240 V, 60 HZ	16.7 / 15.6	17.1 / 16.1	17.5 / 16.9
Use + Care Installation Manual EN, SP, FR EN, SP, FR EN, SP, FR	PRODUCT LITERATURE LANGUAGES			
	Use + Care Installation Manual	EN, SP, FR	EN, SP, FR	EN, SP, FR

\*BL=Black; WH=White; SS=Stainless Steel (Two digit color code added to end of Model #)



- TRUE EUROPEAN CONVECTION OVEN by Fulgor combines a powerful 2,500 Watt heating element together with a circulating cavity fan to consistently distribute heated air for even cooking without cold spots.
- VARIABLE SELF-CLEAN MODE is the fastest and most versatile self clean mode available. Our variable self clean mode lets users decide how long to run the self cleaning cycle—anywhere from two to four hours—depending on the level of cleaning the oven needs. The first to introduce residential self cleaning European convection ovens into the USA in 1994, Fulgor includes a self cleaning feature on every oven we produce.
- COOL-TOUCH DOORS set Fulgor ovens apart with an innovative fourth pane of door glass. By adding an additional pane of specially tempered glass, the exterior temperature of Fulgor's oven door is reduced by as much as 20°F during the high-heat self clean cycle. Another innovative safety method to protect users and their families. Fulgor has one of the coolest surface temperatures in the industry.
- ENERGY EFFICIENT PERFORMANCE made from 90% recyclable material, Fulgor ovens exceed all European efficiency standards which are higher than those in the USA & Canada. Also, our ovens comply with an European agency called RoHS ensuring that no hazardous materials are used in our ovens.
- ECONOMICAL CAVITY DIMENSIONS built with space-conscious consumers in mind, this oven fits into virtually any kitchen space—yet still cooks a 30 lb turkey with exacting precision. Plus smaller cavity dimensions reduce the energy consumption leading to lower energy bills.

# > STANDARD FEATURES

- > Steady Hinges
- > Fast Preheat
- > Delayed Start Time
- > Concealed 8 Pass Bake Element
- > Halogen Cavity Lighting
- > Child Safety Lockout
- > Chromed Racks
- > Extra-Wide 10 Pass Broiler Element
- > Sabbath Mode Function
- > 8 Cooking Functions (Convection Models Only)



300 SERIES SINGLE OVEN 27"



### **Fulgor LLC**

### **300 SERIES**

Is designed as a standard-setting series with first-class function, this foundation of the Fulgor product line features European style and high-end technology made exclusively for the US and Canadian



300 Series (French Ver) MODEL NUMBER //COL	.0RS* S0VB23024A //SS	SOVB33021A//BL,WH,SS	SOVB33024A//BL,WH,SS
300 SERIES MODEL NUMBER //COLORS*	S0VB33021A //SS	SOVB33021A//BL,WH,SS	S0VB33024A//BL,WH,SS
SIZE	27"	30"	30"
CONFIGURATION	Single	Single	Single
Oven Type Upper/Single	True European Convection	True European Convection	True European Convection
	<b>E</b> 1		
Fuel Source	Electric	Electric	Electric
CONTROL PANEL			
Control Type	HAWK2 - Electronic	HAWK2 - Electronic	HAWK2 - Electronic
Display Type	Green/Red LED or Blue/Red LED	Blue/Red LED	Green/Red LED
OVEN DOOR(S)			
Oven Glass Window	Large See Through Glass	Large See Through Glass	Large See Through Glass
Cool Door Technology	Four Pane Heat Resistant Glass	Four Pane Heat Resistant Glass	Four Pane Heat Resistant Glass
Door Hinge	Heavy Duty Steady Tilt	Heavy Duty Steady Tilt	Heavy Duty Steady Tilt
OVEN FEATURES			
10 Pass Broil Elements Wattage	3500 W Inner / 1032 W Outer	3500 W Inner / 1032 W Outer	3500 W Inner / 1032 W Outer
Broil Element Heat Reflector	٠	٠	٠
Concealed 8 Pass Bake Element Wattage	3000 W	3000 W	3000 W
Convection Element Wattage	2500 W	2500 W	2500 W
Variable Self Clean	•	•	Both Ovens
Sabbath Mode	•	•	0
Child Lock	•	•	•
Timer	0	•	•
OVEN CAVITY - SINGLE / UPPER OF DOUBLE			
Capacity (cu ft)	2.57	2.78	2.78
Number of Cooking Modes	8	8	8
Fast Preheat Function	•	•	•
Porcelain Enameled Racks		3 (SOVB33031A Only)	3 (DOVB33041A Only)
Rack Positions	4	4	4
20W Halogen Lights	2	2	2
ACCESSORIES			
Chromed Racks	2	2	2
Telescopic chromed rack	Optional	Optional	Optional
Enameled Grill set ( basin + anti splash )	Optional	Optional	Optional
DIMENSIONS / WEIGHT (INCHES OR LBS)	optional	optonui	opeone
Overall Dimensions - W x H x D^	29-3/8" x 23-3/16" x 22-1/16"	29-3/8" x 23-3/16" x 22-1/16"	29-3/8" x 23-3/16" x 22-1/16"
Cutout Dimensions - W x H x D	26-3/4" x 23" x 24"	28" x 23" x 24"	28" x 23" x 24"
Flush Mount Available^^	•	•	•
Approximate Ship Weight	139 Lbs	148 Lbs	148 Lbs
POWER / RATINGS			
KW Rating at 208 / 240 V, 60 HZ	3.48 / 3.58	3.53 / 3.62	6.24 / 7.20
Amps at 208 / 240 V, 60 HZ	17.0 / 15.3	17.4 / 15.6	30.7 / 30.9
PRODUCT LITERATURE LANGUAGES	17.07 13.0	17.77 10.0	
Use + Care Installation Manual	EN, SP, FR	EN, SP, FR	EN, SP, FR
	LIN, OF, TH	LN, 01, 111	Liv, U, , i ll

\*BL=Black; WH=White; SS=Stainless Steel (Two digit color code added to end of Model #)

^Excluding Handle ^^See Install Manual For Information

- TRUE EUROPEAN CONVECTION OVEN by Fulgor combines a powerful 2,500 Watt heating element together with a circulating cavity fan to consistently distribute heated air for even cooking without cold spots.
- VARIABLE SELF-CLEAN MODE (available only on the model SOVB32421CSS) is the fastest and most versatile self clean mode available. Our variable self clean mode lets users decide how long to run the self cleaning cycle—anywhere from two to four hours—depending on the level of cleaning the oven needs.
- ENERGY EFFICIENT PERFORMANCE made from 90% recyclable material, Fulgor ovens exceed all European efficiency standards which are higher than those in the USA & Canada. Also, our ovens comply with an European agency called RoHS ensuring that no hazardous materials are used in our ovens.
- ECONOMICAL CAVITY DIMENSIONS built with space-conscious consumers in mind, this oven fits into virtually any kitchen space.

## > STANDARD FEATURES PYROLITIC OVEN

- > Steady Hinges
- > Fast Preheat
- > Child Safety Lockout
- > 12/24 hours clock format
- > °C/°F degree unit
- > Sabbath Mode Function



300 SERIES SINGLE OVEN NON-PYROLITIC

300 SERIES SINGLE OVEN PYROLITIC

2 YEARS WARRANTY for all Fulgor Milano appliances. We offer the industry's best-in-class Warranty for all our appliances. Two years parts and labor.



### **Fulgor LLC**

### **300 SERIES**

Is designed as a standard-setting series with first-class function, this foundation of the Fulgor product line features European style and high-end technology made exclusively for the US and Canadian

300 SERIES 24" MODEL NUMBER //COLORS*	SOVB32409C // SS	S0VB32421C // SS
SIZE	24"	24"
Oven Type	Conveciion	Multifunction (True Euro Conv.)
Pyrolitic Self-Clean		•
Cooking Functions	Thermostat	Electric
CONTROL PANEL		
Control Type	Time Programmer	HAWK2 - Electronic
Clock/Timer Display	Red LED	Blue LED
Temperature Display		Red LED
Commands	2 Knobs / 6 Buttons	2 Knobs / 8 Buttons
Language	English	English
SPECIAL FEATURES		
Child Door Lock		•
Sabbath mode		0
12/24 hours clock format		•
°C/°F degree unit		0
OVEN DOOR(S)		
Oven Glass Window	Large See Through Glass	Large See Through Glass
Door Cooling System	Three Pane Heat Resistant Glass	Four Pane Heat Resistant Glass
Door Hinges	Heavy Duty Steady Tilt	Heavy Duty Steady Tilt
Handle style	Rounded Stainless Steel	Rounded Stainless Steel
OVEN CAVITY		
Net Capacity (cbft)	2.2	2.2
Cavity Enameling Color	Black Enameling	Black Enameling
Rack Positions	4	4
Oven Lights	1x25W Incandescent	1x25W Incandescent
Broil Upper Heating Element	2000 W	3000 W
Upper Auxiliary Element Wattage	1000 W	
Concealed Bake Lower Heating Element	1200 W	2100 W
Convection Element Wattage		2500 W
ACCESSORIES		
Chromed racks	2	3
Enameled Grill set ( basin + anti splash )	1	1
Porcelain Enameled Racks		
Telescopic Chromed Rack		
Meat probe		
DIMENSIONS / WEIGHT (INCHES OR LBS)		
Overall Dimensions - W x H x D^	23-7/16" x 23-3/16" x 23-1/16"	23-7/16" x 23-3/16" x 23-1/16"
Cutout Dimensions - W x H x D	22-1/16" x 23" x 24"	22-1/16" x 23" x 24"
Approximate Ship Weight	41 Kg (90 Lbs)	44 Kg (97 Lbs)
POWER / RATINGS		
KW Rating at 208 / 240 V, 60 HZ	2.3 / 3.05	2.35 / 3.1
Amps at 208 / 240 V, 60 HZ	11 / 12.7	11.3 / 13
Cable + Conduit	•	•
PRODUCT LITERATURE LANGUAGES		
Use + Care Installation Manual	EN, SP, FR	EN, SP, FR

\*BL=Black; WH=White; SS=Stainless Steel (Two digit color code added to end of Model #) ^Excluding Handle ^^See Install Manual For Information



- TRUE EUROPEAN CONVECTION OVEN by Fulgor combines a powerful 2,500 Watt heating element together with a circulating cavity fan to consistently distribute heated air for even cooking without cold spots.
- VARIABLE SELF-CLEAN MODE is the fastest and most versatile self clean mode available. Our variable self clean mode lets users decide how long to run the self cleaning cycle—anywhere from two to four hours—depending on the level of cleaning the oven needs. The first to introduce residential self cleaning European convection ovens into the USA in 1994, Fulgor includes a self cleaning feature on every oven we produce.
- COOL-TOUCH DOORS set Fulgor ovens apart with an innovative fourth pane of door glass. By adding an additional pane of specially tempered glass, the exterior temperature of Fulgor's oven door is reduced by as much as 20°F during the high-heat self clean cycle. Another innovative safety method to protect users and their families. Fulgor has one of the coolest surface temperatures in the industry.
- ENERGY EFFICIENT PERFORMANCE made from 90% recyclable material, Fulgor ovens exceed all European efficiency standards which are higher than those in the USA & Canada. Also, our ovens comply with an European agency called RoHS ensuring that no hazardous materials are used in our ovens.
- ECONOMICAL CAVITY DIMENSIONS built with space-conscious consumers in mind, this oven fits into virtually any kitchen space—yet still cooks a 30 lb turkey with exacting precision. Plus smaller cavity dimensions reduce the energy consumption leading to lower energy bills.

# > STANDARD FEATURES

- > Steady Hinges
- > Fast Preheat
- > Delayed Start Time
- > Concealed 8 Pass Bake Element
- > Halogen Cavity Lighting
- > Child Safety Lockout
- > Chromed Racks
- > Extra-Wide 10 Pass Broiler Element
- > Sabbath Mode Function
- > 8 Cooking Functions (Convection Models Only)



### **Fulgor LLC**

### 200 SERIES

Is designed for ultimate performance you can depend on. Hand crafted in Gallarate, Italy, this oven is designed with a ten pass boiler element, and easy to use controls.



#### 200 Series (French Ver) MODEL NUMBER //COLORS\* SOVB23014A // SS

SOVB33024A // SS

200 SERIES MODEL NUMBER //COLORS*	SOVB23011A //SS	SOVB23021A //SS
SIZE	30"	30"
CONFIGURATION	Single	Single
Oven Type Upper/Single	Thermal	True European Convection
Oven Type Lower		Thermal
Fuel Source	Electric	Electric
CONTROL PANEL		
Control Type	HAWK2 - Electronic	HAWK2 - Electronic
Display Type	Green/Red LED	Green/Red LED
OVEN DOOR(S)		
Oven Glass Window	Large See Through Glass	Large See Through Glass
Cool Door Technology	Four Pane Heat Resistant Glass	Four Pane Heat Resistant Glass
Door Hinge	Heavy Duty Steady Tilt	Heavy Duty Steady Tilt
OVEN FEATURES		
10 Pass Broil Elements Wattage	3500 W Inner / 1032 W Outer	3500 W Inner / 1032 W Outer
Broil Element Heat Reflector	0	0
Concealed 8 Pass Bake Element Wattage	3000 W	3000 W
Convection Element Wattage		2500 W
Variable Self Clean	•	0
Sabbath Mode	•	0
Child Lock	•	0
Timer	•	0
OVEN CAVITY - SINGLE / UPPER OF DOUBLE		
Capacity (cu ft)	2.96	2.78
Fast Preheat Function	•	0
Porcelain Enameled Racks		
Rack Positions	4	4
20W Halogen Lights	2	2
ACCESSORIES		
Chromed Racks	2	2
Enameled Grill Set (basin + anti splash)	1	1
Telescopic Chrome Rack	Optional	Optional
DIMENSIONS / WEIGHT (INCHES OR LBS)		
Overall Dimensions - W x H x D^	29-3/8" x 23-3/16" x 22-1/16"	29-3/8" x 23-3/16" x 22-1/16"
Cutout Dimensions - W x H x D	28" x 23" x 24"	28" x 23" x 24"
Flush Mount Available^^	٠	0
Approximate Ship Weight	148 Lbs	148
POWER / RATINGS		
KW Rating at 208 / 240 V, 60 HZ	3.48 / 3.58	3.53 / 3.62
Amps at 208 / 240 V, 60 HZ	17.0 / 15.3	17.4 / 15.6
PRODUCT LITERATURE LANGUAGES		
Use + Care Installation Manual	EN, SP, FR	EN, SP, FR

\*BL=Black; WH=White; SS=Stainless Steel (Two digit color code added to end of Model #)

^Excluding Handle
^See Install Manual For Information



- TRUE EUROPEAN CONVECTION OVEN by Fulgor combines a powerful 2,500 Watt heating element together with a circulating cavity fan to consistently distribute heated air for even cooking without cold spots.
- ENERGY EFFICIENT PERFORMANCE made from 90% recyclable material, Fulgor ovens exceed all European efficiency standards which are higher than those in the USA & Canada. Also, our ovens comply with an European agency called RoHS ensuring that no hazardous materials are used in our ovens.
- ECONOMICAL CAVITY DIMENSIONS built with space-conscious consumers in mind, this oven fits into virtually any kitchen space.
- NEW DESIGN 2011

# > STANDARD FEATURES

- > Steady Hinges
- > Power Rating 208v / 240v
- > Easy Cooking Function

EURO STYLE 100 SERIES SINGLE 24"



2 YEARS WARRANTY for all Fulgor Milano appliances. We offer the industry's best-in-class Warranty for all our appliances. Two years parts and labor.

### **Fulgor LLC**

### "EURO STYLE" 100 SERIES 24"

Is designed for ultimate performance you can depend on. Hand crafted in Gallarate, Italy, this oven is designed with a ten pass boiler element, and easy to use controls.



SIZE	NORMAL
	0.48
CONFIGURATION	24"
	Single
Oven Type Upper/Single	Convection
Color	SS
Temperature Regulation	Thermostat
CONTROL PANEL	
Control Type	Time Programmer
Display Type	Red LED
Commands	2 Knobs / 6 Buttons
Knobs Type	MGH Plastic Type "A" steel colour
OVEN DOOR(S)	
Oven Glass Window	Large See Through Glass
Cool Door Technology	Three Pane Heat Resistant Glass
Door Hinge	Heavy Duty Steady Tilt
Handle Style	"Euro Style"
OVEN FEATURES	
Broil Element Heat Reflector	•
Convection Bake (without ring element)	•
Bake	•
Broil	•
Maxi Broil	•
Thaw (Defrost)	•
Oven Lights	•
Convection Broil	•
OVEN CAVITY	
Capacity (cu ft)	2.2
Cavity Enameling Colour	Black
Rack Positions	4
Broil Upper Heating Element	2000 W
Upper Auxiliary Element Wattage	1000 W
Concealed Bake Lower Heating Element	1200 W
20W Halogen Lights	1
ACCESSORIES	
Chromed Racks	2
Enameled Grill Set (basin + anti splash)	1
Telescopic Chrome Rack	
DIMENSIONS / WEIGHT (INCHES OR LBS)	
Overall Dimensions - W x H x D^	23-7/16" x 23-3/16" x 22-1/16"
Cutout Dimensions - W x H x D	22-1/16" x 23" x 24"
Approximate Ship Weight	90 Lbs (41 kg)
POWER / RATINGS	
KW Rating at 208 / 240 V, 60 HZ	3/2.3
	12.7 / 9.5
	•
PRODUCT LITERATURE LANGUAGES	
Use + Care Installation Manual	EN, SP, FR

\*BL=Black; WH=White; SS=Stainless Steel (Two digit color code added to end of Model #) ^Excluding Handle

^^See Install Manual For Information



- TRUE EUROPEAN CONVECTION OVEN by Fulgor combines a powerful 2,500 Watt heating element together with a circulating cavity fan to consistently distribute heated air for even cooking without cold spots.
- VARIABLE SELF-CLEAN MODE is the fastest and most versatile self clean mode available. Our variable self clean mode lets users decide how long to run the self cleaning cycle—anywhere from two to four hours—depending on the level of cleaning the oven needs. The first to introduce residential self cleaning European convection ovens into the USA in 1994, Fulgor includes a self cleaning feature on every oven we produce.
- COOL-TOUCH DOORS set Fulgor ovens apart with an innovative fourth pane of door glass. By adding an additional pane of specially tempered glass, the exterior temperature of Fulgor's oven door is reduced by as much as 20°F during the high-heat self clean cycle. Another innovative safety method to protect users and their families. Fulgor has one of the coolest surface temperatures in the industry.
- ENERGY EFFICIENT PERFORMANCE made from 90% recyclable material, Fulgor ovens exceed all European efficiency standards which are higher than those in the USA & Canada. Also, our ovens comply with an European agency called RoHS ensuring that no hazardous materials are used in our ovens.
- ECONOMICAL CAVITY DIMENSIONS built with space-conscious consumers in mind, this oven fits into virtually any kitchen space—yet still cooks a 30 lb turkey with exacting precision. Plus smaller cavity dimensions reduce the energy consumption leading to lower energy bills.

# > STANDARD FEATURES

- > Steady Hinges
- > Fast Preheat
- > Delayed Start Time
- > Concealed 8 Pass Bake Element
- > Halogen Cavity Lighting
- > Child Safety Lockout
- > Chromed Racks
- > Extra-Wide 10 Pass Broiler Element
- > Sabbath Mode Function
- > 8 Cooking Functions (Convection Models Only)



100 SERIES SINGLE PYRO OVEN 30"



### **Fulgor LLC**

#### "EURO STYLE" 100 SERIES 30" x 24"

Is designed for ultimate performance you can depend on. Hand crafted in Gallarate, Italy, this oven is designed with a ten pass boiler element, and easy to use controls.

100 SERIES MODEL NUMBER //COLORS*	SOVB13009D // SS	S0VB13021D // SS
TYPE	NORMAL	PYRO
SIZE	30"	30"
CONFIGURATION	Single	Single
Oven Type Upper/Single	Convection	Multifunction (True Euro Conv.)
Color	SS	SS
Temperature Regulation	Thermostat	Electronic
CONTROL PANEL		
Control Type	Time Programmer	HAWK2 - Electronic
Display Type	Red LED	Red LED / Blue LED
Commands	2 Knobs / 6 Buttons	2 Knobs / 6 Buttons
Knobs Type	MGH Plastic Type "A" steel colour	MGH Plastic Type "A" steel colour
OVEN DOOR(S)		
Oven Glass Window	Large See Through Glass	Large See Through Glass
Cool Door Technology	Three Pane Heat Resistant Glass	Four Pane Heat Resistant Glass
Door Hinge	Heavy Duty Steady Tilt	Heavy Duty Steady Tilt
Handle Style	"Euro Style"	"Euro Style"
OVEN FEATURES		
Broil Element Heat Reflector	٠	
Convection Bake (without ring element)	•	
Bake	•	•
Broil	0	•
Maxi Broil	•	
Thaw (Defrost)	٠	
Oven Lights	٠	
Convection Broil	٠	0
Pyrolitic Self-Clean with automatic door latch		0
True European Convection Bake		0
Convection Roast		0
Fast Preheat		0
Dehydrate		0
OVEN CAVITY		
Capacity (cu ft)	2.78	2.78
Cavity Enameling Colour	Black	Black
Rack Positions	4	4
Broil Upper Heating Element	3500 W	3500 W
Upper Auxiliary Element Wattage	1032 W	1032 W
Concealed Bake Lower Heating Element	2100 W	3000 W
Convection Element Wattage		2500 W
20W Halogen Lights	1	
SPECIAL FEATURES		
Manual Fast Preheat		0
Child Door Lock		0
Sabbath mode		0
12/24 hours clock format		0
°C/°F degree unit		0
ACCESSORIES		
Chromed Racks	2	2
Enameled Grill Set (basin + anti splash)	1	1
Telescopic Chrome Rack		
DIMENSIONS / WEIGHT (INCHES OR LBS)		
Overall Dimensions - W x H x D^	29 3/8" x 23 3/16" x 22 1/16"	29 3/8" x 23 3/16" x 22 1/16"
Cutout Dimensions - W x H x D	28" x 23" x 24"	28" x 23" x 24"
Approximate Ship Weight	67 Lbs (148 kg)	67 Lbs (148 kg)
POWER / RATINGS		
KW Rating at 208 / 240 V, 60 HZ	2.7 / 3.6	3.5 / 3.6
Amps at 208 / 240 V, 60 HZ	11.4 / 15.6	15.6 / 9.5
Cable + Conduit	•	•
PRODUCT LITERATURE LANGUAGES	•	·
Use + Care Installation Manual	EN, SP, FR	EN, SP, FR
SSS F Ouro moundulori munual	Liv, 01, 111	Enjoy

\*BL=Black; WH=White; SS=Stainless Steel (Two digit color code added to end of Model #) ^Excluding Handle ^See Install Manual For Information

- AWARD WINNING DESIGN makes the Leonardo Classico Series of built in ovens the ultimate in good taste. Having earned Design Journal's 2007 PLATINUM ADEX award for design excellence—recognizing its unique, stunning, three-dimensional design and supreme beauty—this series is a presence in any kitchen.
- TRUE EUROPEAN DUAL CONVECTION OVEN by Fulgor provides the industry's best dual convection system for more exacting cooking performance. These ovens come standard with dual 1,300 Watt true European convection heating elements, for a total of 2,600 Watts that, unlike other systems, can be used simultaneously throughout all convection cooking functions. Fulgor is one of very few manufacturers offering dual convection in North America, leveraging our 60 years of experience as true cooking professionals who understand the technology.
- ELEVEN PRESET COOKING FUNCTIONS on all convection models for more customized cooking to help you cook your meals with speed and precision. Presets include Convection Bake, Convection Broil, Convection Roast, Pizza, Bake, Broil, Dehydrate, Proof, Defrost, Warming, and Clean.
- VARIABLE SELF-CLEAN MODE is the fastest and most versatile self clean mode available. Our variable self clean mode lets users decide how long to run the self cleaning cycle—anywhere from two to four hours—depending on the level of cleaning the oven needs. The first to introduce residential self cleaning European convection ovens into the USA in 1994, Fulgor includes a self cleaning feature on every oven we produce.
- COOL-TOUCH DOORS set Fulgor ovens apart with an innovative fourth pane of door glass. By adding an additional pane of specially tempered glass, the exterior temperature of Fulgor's oven door is reduced by as much as 40°F during the high-heat self-clean cycle. Another innovative safety method to protect users and their families. Fulgor has one of the coolest surface temperatures in the industry.

## STANDARD FEATURES

- > Steady Hinges
- > Super Fast Preheat
- > Delayed Start Time
- > Concealed 8 Pass Bake Element
- > Side Wall Halogen Lighting
- > Child Safety Lockout
- > Oversized Oven Capacity
- > Telescopic Rack in Convection Cavity
- > Porcelain Enameled Racks
- > Extra-Wide 10 Pass Broiler Element
- > Sabbath Mode Function
- > Six Rack Positions
- > Included Meat Probe
- > Included Grill Set
- 2 YEARS WARRANTY for all Fulgor Milano appliances. We offer the industry's best-in-class Warranty for all our appliances. Two years parts and labor.

### **Fulgor LLC**

44900 Acacia Lane • Suite 106 Sterling, VA 20166 • USA Office Tel 703.466.0465 Toll Free Number 1.800.926.2032



FULGOR

MILANO





### **LEONARDO (700 SERIES)**

Offering the most advanced technology available and a unique, award-winning design, this flagship line is an unparalleled masterpiece on the market, adding a designer touch to any kitchen.



#### **500 SERIES**

Leveraging technology developed for calculated performance, this modern workhorse marries style and innovation while offering maximum flexibility and many of our finest features.

MODEL NUMBER //COLORS*		DOVB73071CSS
500 SERIES MODEL NUMBER //COLORS*	DOVB53051CSS	D0VB53071C//BL,WH,SS
SIZE	30"	30"
CONFIGURATION	Single	Double
Oven Type Upper/Single	True European Dual Convection	True European Dual Convection
Oven Type Lower	Thermal	True European Dual Convection
Fuel Source	Electric	Electric
CONTROL PANEL		
Control Type	HAWK3TC - Electronic	HAWK3TC - Electronic
Display Type	Blue/Red LED	Blue/Red LED
OVEN DOOR(S)		
Oven Glass Window	Large See Through Glass	Large See Through Glass
Cool Door Technology	Four Pane Heat Resistant Glass	Four Pane Heat Resistant Glass
Door Hinge	Heavy Duty Adjustable Steady Tilt	Heavy Duty Adjustable Steady Tilt
OVEN FEATURES		
10 Pass Broil Elements Wattage	3500 W Inner / 1032 W Outer	3500 W Inner / 1032 W Outer
Broil Element Heat Reflector	•	0
Concealed 8 Pass Bake Element Wattage	3000 W	3000 W
Convection Element Wattage	2 x 1300 W	2 x 1300 W
Variable Self Clean	•	0
Sabbath Mode	•	0
Child Lock	•	0
Timer	•	0
OVEN CAVITY - SINGLE / UPPER OF DOUBLE		
Capacity (cu ft)	4.1	4.1
Number of Cooking Modes	11	11
Super Fast Preheat Function	0	0
Porcelain Enameled Racks	5	5
Telescopic Racks	1	1
Rack Positions	6	6
Side Wall 20W Halogen Lights	3	3
ACCESSORIES		
Two Piece Porcelain Enameled Broiler Pan	•	•
Meat Probe (One Included)	•	0
Extra Telescopic Chrome Rack	Optional	Optional
DIMENSIONS / WEIGHT (INCHES OR LBS)		
Overall Dimensions - Width x Height x Depth	29-11/16" x 27-7/8" x 24"	29-11/16" x 50-13/16" x 24"
Cutout Dimensions - Width x Height x Depth	28-7/16" x 49-3/4" x 23-1/4"	28-7/16" x 49-3/4" x 23-1/4"
Flush Mount Available (See Install Manual For Information)	•	•
Approximate Ship Weight	326	326
POWER / RATINGS		
KW Rating at 208 / 240 V, 60 HZ	6.39 / 7.46	6.48 / 7.68
Amps at 208 / 240 V, 60 HZ	31.6 / 32.5	31.6 / 32.5
PRODUCT LITERATURE LANGUAGES		
Use + Care Installation Manual	EN, SP, FR	EN, SP, FR

\*BL=Black; WH=White; SS=Stainless Steel (Two digit color code added to end of Model #)

- TRUE EUROPEAN CONVECTION OVEN by Fulgor combines a powerful 2,500 Watt heating element together with a circulating cavity fan to consistently distribute heated air for even cooking without cold spots.
- VARIABLE SELF-CLEAN MODE is the fastest and most versatile self clean mode available. Our variable self clean mode lets users decide how long to run the self cleaning cycle—anywhere from two to four hours—depending on the level of cleaning the oven needs. The first to introduce residential self cleaning European convection ovens into the USA in 1994, Fulgor includes a self cleaning feature on every oven we produce.
- COOL-TOUCH DOORS set Fulgor ovens apart with an innovative fourth pane of door glass. By adding an additional pane of specially tempered glass, the exterior temperature of Fulgor's oven door is reduced by as much as 20°F during the high-heat self clean cycle. Another innovative safety method to protect users and their families. Fulgor has one of the coolest surface temperatures in the industry.
- ENERGY EFFICIENT PERFORMANCE made from 90% recyclable material, Fulgor ovens exceed all European efficiency standards which are higher than those in the USA & Canada. Also, our ovens comply with an European agency called RoHS ensuring that no hazardous materials are used in our ovens.
- ECONOMICAL CAVITY DIMENSIONS built with space-conscious consumers in mind, this oven fits into virtually any kitchen space—yet still cooks a 30 lb turkey with exacting precision. Plus smaller cavity dimensions reduce the energy consumption leading to lower energy bills.

# > STANDARD FEATURES

- > Steady Hinges
- > Fast Preheat
- > Delayed Start Time
- > Concealed 8 Pass Bake Element
- > Halogen Cavity Lighting
- > Child Safety Lockout
- > Chromed Racks
- > Extra-Wide 10 Pass Broiler Element
- > Sabbath Mode Function
- > 8 Cooking Functions (Convection Models Only)



### **Fulgor LLC**

#### **300 SERIES**

Is designed as a standard-setting series with first-class function, this foundation of the Fulgor product line features European style and high-end technology made exclusively for the US and Canadian



#### **200 SERIES**

Is designed for ultimate performance you can depend on. Hand crafted in Gallarate, Italy, this oven is designed with a ten pass boiler element, and easy to use controls.

300 SERIES MODEL NUMBER //COLORS*		DOVB33041A//BL,WH,SS		DOVB33044A//BL,WH,SS
200 SERIES MODEL NUMBER //COLORS*	DOVB23041ASS		DOVB23044ASS	
SIZE	30"	30"	30"	30"
CONFIGURATION	Double	Double	Double	Double
Oven Type Upper/Single	True European Convection	True European Convection	True European Convection	True European Convection
Fuel Source	Electric	Electric	Electric	Electric
CONTROL PANEL				
Control Type	HAWK2 - Electronic	HAWK2 - Electronic	HAWK2 - Electronic	HAWK2 - Electronic
Display Type	Green/Red LED or Blue/Red LED	Blue/Red LED	Green/Red LED	Green/Red LED
OVEN DOOR(S)				
Oven Glass Window	Large See Through Glass			
Cool Door Technology	Four Pane Heat Resistant Glass			
Door Hinge	Heavy Duty Steady Tilt			
OVEN FEATURES				
10 Pass Broil Elements Wattage	3500 W Inner / 1032 W Outer			
Broil Element Heat Reflector	٠	٠	٠	
Concealed 8 Pass Bake Element Wattage	3000 W	3000 W	3000 W	3000 W
Convection Element Wattage	2500 W	2500 W	2500 W	2500 W
Variable Self Clean	•	•	٠	٠
Sabbath Mode	•	•	٠	•
Child Lock	•	•	٠	•
Timer	0	•	•	٠
OVEN CAVITY - SINGLE / UPPER OF DOUBLE				
Capacity (cu ft)	2.78	2.78	2.78	2.78
Number of Cooking Modes	8	8	8	8
Fast Preheat Function	0	•	•	٠
Porcelain Enameled Racks				
Rack Positions	4	4	4	4
20W Halogen Lights	2	2	2	2
ACCESSORIES				
Chromed Racks	2	2	2	2
Telescopic chromed rack	Optional	Optional	Optional	Optional
Enameled Grill set ( basin + anti splash )	1	1	1	1
DIMENSIONS / WEIGHT (INCHES OR LBS)				
Overall Dimensions - W x H x D^	29-3/8" x 48" x 22-1/16"			
Cutout Dimensions - W x H x D	28" x 4-13/16"" x 24"			
Flush Mount Available^^	٠	•	•	•
Approximate Ship Weight	286 Lbs	286 Lbs	286 Lbs	286 Lbs
POWER / RATINGS				
KW Rating at 208 / 240 V, 60 HZ	7.0 / 7.2	7.0 / 7.2	7.0 / 7.2	7.0 / 7.2
Amps at 208 / 240 V, 60 HZ	34.4 / 31.0	34.4 / 31.0	34.4 / 31.0	34.4 / 31.0
PRODUCT LITERATURE LANGUAGES				
Use + Care Installation Manual	EN, SP, FR	EN, SP, FR	EN, SP, FR	EN, SP, FR

\*BL=Black; WH=White; SS=Stainless Steel (Two digit color code added to end of Model #)

^Excluding Handle

^^See Install Manual For Information



- Induction is a new, evolving category in cook-tops. There is an increased demand from the final consumer. It is an opportunity to cook in an environmentally friendly way. Induction heating and cooking is the most efficient way available for cooking. The heat is produced with an electromagnetic field created directly on the bottom of the pot or pan being used.
- The surface remains cold and heats only when it is in direct contact with the cooking container. When you are finished cooking, the surface is cold to the touch.
- This is the most efficient cooking device due to the fact that it does not waste energy for the dispersion of heat as gas burners do. They are 30-50% faster than normal levels with HGL technology allowing a 25% energy savings.
- If there is overflow from the cooking container, it does not stick to the surface of the induction cook top because it is cold.
- Elegant and technologically advanced, make this Fulgor Milano product a great proposition for the market and a wonderful addition to the vast Fulgor Milan built-in line.
- This product is in the process of certification and will be confirmed in the next few weeks. We will notify you for the launch date to market.

# > STANDARD FEATURES

- > Low Profile Housing
- > Residual Heat Indicators
- > Child Lock
- > Schott Ceran® Ceramic Glass
- > Stainless Steel Frame Available
- > Peacock Touch Control
- 2 YEARS WARRANTY for all Fulgor Milano appliances. We offer the industry's best-in-class Warranty for all our appliances. Two years parts and labor.



INDUCTION COOKTOP 30"

INDUCTION COOKTOP 36"



### **Fulgor LLC**

### LEONARDO INDUCTION SERIES

Offering the most advanced technology available and a unique is an unparalleled masterpiece on the market, adding a designer touch to any kitchen.

#### MODEL NUMBER //COLORS\*

300 SERIES MODEL # USA/CAN //COLORS*	TCCI730E1C//SS	TCCI736E1C//SS
SIZE	30"	36"
Cooktop Type	Induction	Induction
Glass Type	Glass Ceramic	Glass Ceramic
Stainless Steel Frame	•	•
Control type	Touch Control Peacock High	Touch Control Peacock High
SPECIAL FEATURES		
Pan Detection System	٠	0
Special Big Double zone	•	0
Cooling fan system	•	•
CONTROL FEATURES		
Slide touch control for power setting	٠	0
"Peacock Tail" Bar for power indication	٠	•
Digital display for power level indication	4	5
Low power scale for delicate cooking	٠	•
Command Lock	٠	•
Booster/Fast boil function	٠	•
Hot Surface indication	٠	0
Residual heat indication	٠	0
Timer functions (it doesn't stop heaters)	٠	0
Timer display	•	0
Acoustic buzzer	0	0
Failure Codes indication	•	0
DIMENSIONS / WEIGHT (INCHES OR LBS)		
Overall Dimensions - Width x Height x Depth	30" x 3-9/32" + conduit 15/16" x 21"	30" x 3-9/32" + conduit 15/16" x 21"
Cutout Dimensions - Width (Min to Max)	28-11/16" - 28-15/16"	34-1/16" - 34-5/16"
Cutout Dimensions - Height** (Min)	34-1/16" - 34-5/16"	34-1/16" - 34-5/16"
Cutout Dimensions - Depth (Min to Max)	19-19/64" - 19-5/8"	19-19/64" - 19-5/8"
Approximate Ship Weight	16.2 Kg (36 Lbs)	19.4Kg (43 Lbs)
POWER / RATINGS		
Front Left Element (Size, Power, Booster)	6" (1,200) (1,600)	6" (1,200) (1,600)
Front Right Element (Size, Power, Booster)	6" (1,200) (1,600)	6" (1,200) (1,600)
Rear Left Element (Size, Power, Booster)	8" (2,200) (3,000)	8" (2,200) (3,000)
Rear Right Element (Size, Power, Booster)	7" (1,800) (2,800)	8" (2,200) (3,000)
Center Element (Size, Power, Booster)		11" / 7" (2600W/1800W) (3600W/2800W)
KW Rating at 240 V, 60 HZ	7.2	10.8
Amps at 240 V, 60 HZ	30	45
Cable + Conduit	•	0
PRODUCT LITERATURE LANGUAGES		

\* BL=Black; WH=White; SS=Stainless Steel (Two digit color code added to end of Model #)

- FULGOR'S STUNNING ITALIAN DESIGN control panel was expertly designed with ultimate usability in mind. With more surface area for burners, having multiple large pots cooking at once is no longer a problem!
- THE RADIANT HEATING ELEMENTS provide quick, reliable and evenly distributed heat for more consistent cooking. Ribbon style heating elements are quick to glow and reach maximum temperatures. Special insulation around the heating element controls heat spread for better energy efficiency and consistency.

# > STANDARD FEATURES

- > Slide touch control for power setting
- > Slide touch control for power setting
- > "Peacock Tail" Bar for power indication
- > Digital display for power level indication
- > Low power scale for delicate cooking
- > Command Lock
- > Automatic Fast boil function
- > Hot Surface indication
- > Residual heat indication
- > Timer functions (it doesn't stop heaters)
- > Timer display
- > Acoustic buzzer
- > Failure Codes indication

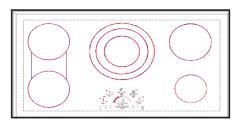
300 SERIES ELECTRIC COOKTOP 36"

500 SERIES ELECTRIC COOKTOP 36"







2 YEARS WARRANTY for all Fulgor Milano appliances. We offer the industry's best-in-class Warranty for all our appliances. Two years parts and labor.



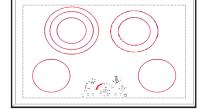
ELECTRIC COOKTOP 36"





### Fulgor LLC

44900 Acacia Lane • Suite 106 Sterling, VA 20166 • USA Office Tel 703.466.0465 Toll Free Number 1.800.926.2032







FULGOR

MILANO

#### **500 SERIES**

Offering the most advanced technology available and a unique design, this flagship line is an unparalleled masterpiece on the market, adding a designer touch to any kitchen.

#### **300 SERIES**

As a standard-setting series with first-class function, this foundation of the Fulgor product line features European style and high-end technology made exclusively for the US and Canadian markets.

MODEL NUMBER //COLORS*				
300 SERIES MODEL # USA/CAN //COLORS*	TCCB330C1C//BL	TCCB336E1C//BL	TCCB530C1C//SS	TCCB536E1C//SS
SIZE	30"	36"	30"	36"
Cooktop Type	Radiant	Radiant	Radiant	Radiant
Glass Type	Glass Ceramic	Glass Ceramic	Glass Ceramic	Glass Ceramic
Stainless Steel Frame			٠	٥
Control type	Touch Control Peacock Low	Touch Control Peacock High	Touch Control Peacock Low	Touch Control Peacock High
CONTROL FEATURES				
"Peacock Tail" Bar for power indication		•	٠	•
Digital display for power level indication	4	5	4	5
Low power scale for delicate cooking		•	•	٥
Command Lock	•	•	٠	٠
Automatic Fast boil function	•	•	٠	•
Hot Surface indication	•	•	•	٠
Residual heat indication	•	0	•	•
Fimer functions (it doesn't stop heaters)	•	٠	٠	•
limer display	•	•	٠	•
Acoustic buzzer	•	٠	٠	•
Failure Codes indication	TBD	٠	•	• •
DIMENSIONS / WEIGHT (INCHES OR LBS)				
Overall Dimensions - Width x Height x Depth	30" x 3 9/32" + conduit x 21"	36" x 3 9/32" + conduit x 21"	30" x 3 9/32" + conduit x 21"	36" x 3 9/32" + conduit x 21"
Cutout Dimensions - Width (Min to Max)	28-11/16" - 28-15/16"	34 1/16" - 34 5/16"	28 11/16" - 28 15/16"	34 1/64" - 34 5/16"
Cutout Dimensions - Height** (Min)	3-1/16" + conduit 15/16"			
Cutout Dimensions - Depth (Min to Max)	19-19/64" - 19-5/8"	19 19/64" - 19 5/8"	19 19/64" - 19 5/8"	19 19/64" - 19 5/8"
Approximate Ship Weight	16.2 Kg (36 Lbs)	19.4Kg (43 Lbs)	16.2 Kg (36 Lbs)	19.4Kg (43 Lbs)
POWER / RATINGS				
Front Left Element	6" (1,200)	6" (1,200)	6" (1,200)	7" (1,800)
Front Right Element	6" (1,200)	6" (1,200)	6" (1,200)	6" (1,200)
Rear Left Element	9"/6" Dual (2,500/1,100)	8"/5" Dual (2,200/800)	9"/7"/5" (2,500/1,600/800)	7" (1,800)
Rear Right Element	8"/5" Dual (2,200/800)	7" (1,800)	8"/5" Dual (2,200/800)	7" (1,800)
Center Element		9"/7"/5" (2,500/1,600/800)		9"/7"/5" (2,500/1,600/800)
KW Rating at 208 / 240 V, 60 HZ	5.3 / 7.1	6.7 / 8.9	5.3 / 7.1	7.4 / 9.9
Amps at 208 / 240 V, 60 HZ	25.6 / 29.6	32.1 / 37.1	25.6 / 29.6	35.8 / 41.3
Cable + Conduit	•	٠	٠	٠
PRODUCT LITERATURE LANGUAGES				

MODEL NUMBER //COLORS\*

\* BL=Black; WH=White; SS=Stainless Steel (Two digit color code added to end of Model #)

- AWARD WINNING DESIGN the winner of the 2007 GOLD ADEX award, Fulgor's stunning Italian Wing Design control panel (30", 36" cooktops) was expertly designed with ultimate usability in mind. With more surface area for burners, having multiple large pots cooking at once is no longer a problem!
- THE RADIANT HEATING ELEMENTS provide quick, reliable and evenly distributed heat for more consistent cooking. Ribbon style heating elements are quick to glow and reach maximum temperatures. Special insulation around the heating element controls heat spread for better energy efficiency and consistency.
- INFINITE MECHANICAL CONTROLS are beautifully designed precision heat controls you can touch. Not regulated by a simple 1-10 setting; adjust the amount of heat to perfectly create your work of art.

## STANDARD FEATURES

- > Residual Heat Indicators
- > Schott Ceran® Ceramic Glass
- > Stainless Steel Frame Available

2 YEARS WARRANTY for all Fulgor Milano appliances. We offer the industry's best-in-class Warranty for all our appliances. Two years parts and labor.

> Dual Cooking Zones



300 SERIES ELECTRIC COOKTOP 24"

300 SERIES ELECTRIC COOKTOP 30'

300 SERIES ELECTRIC COOKTOP 36"

FULGOR

MILANO

ACCESORY KNOB KITS

500 SERIES AND LEONARDO SERIES ARE AVAILABLE WITH ACCESSORY KNOB KITS



### **Fulgor LLC**

### LEONARDO CLASSICO (700 SERIES)

Offering the most advanced technology available and a unique, award-winning design, this flagship line is an unparalleled masterpiece on the market, adding a designer touch to any kitchen.



#### **500 SERIES**

Flexibility, innovation and technology make this series an exciting and contemporary option for your kitchen desires. A stainless steel frame and new knobs provide the consumer with a quality choice.

#### **300 SERIES**

As a standard-setting series with first-class function, this foundation of the Fulgor product line features European style and high-end technology made exclusively for the US and Canadian markets.

#### MODEL NUMBER //COLORS\*

300 SERIES MODEL # USA/CAN //COLORS*	ECCB324H1C//BL	ECCB330H1A//BL, SS	ECCB336H1A//BL, SS
SIZE	24"	30"	36"
Cooktop Type	Radiant	Radiant	Radiant
Glass Type	Glass Ceramic	Glass Ceramic	Glass Ceramic
Stainless Steel Frame		٠	٠
Control type	Knobs	Knobs	Knobs
CONTROL FEATURES			
Knobs for power level setting	4	4	5
Knobs type	Round Plastic (Black)	Round Plastic (Stainless Steel)	Round Plastic (Stainless Steel)
Hot Surface indication	٠	٠	•
Residual heat indication	•	٠	٠
DIMENSIONS / WEIGHT (INCHES OR LBS)			
Overall Dimensions - Width x Height x Depth	24" x 3 9/32" + conduit 15/16" x 21"	30" x 2 3/16" + 21"	36" x 2 3/16" + 21"
Cutout Dimensions - Width (Min to Max)	22 5/8" - 22 13/16"	28 11/16" - 28 15/16	34 1/16"- 34 5/16""
Cutout Dimensions - Height (Min)	3 1/16" + conduit 15/16"	2" + conduit 15/16"	2" + conduit 15/16"
Cutout Dimensions - Depth (Min to Max)	19 1/4" - 19 9/16"	19 1/4" - 19 9/16"	19 1/4" - 19 9/16"
Approximate Ship Weight	13.5 Kg (30Lbs)	13.5 Kg (30Lbs)	17.5 Kg (38.6Lbs)
POWER / RATINGS			
Front Left Element	7 3/4" / 4 3/4" (1,900/800)	9"/6" Dual (2,500/1,100)	9"/6" Dual (2,500/1,100)
Front Right Element	5 1/2" (1,200)	6" (1,200)	6" (1,200)
Rear Left Element	5 1/2" (1,200)	6" (1,200)	6" (1,200)
Rear Right Element	7" (1,800)	7" (1,800)	7" (1,800)
Center Element			11"/4" Dual (2,200/800)
KW Rating at 208 / 240 V, 60 HZ	4.6 / 6.1	5 / 6.7	7.1 / 9.4
Amps at 208 / 240 V, 60 HZ	22 / 25.4	24.2 / 28	34 / 39.2
Cable + Conduit	•	٠	٠
PRODUCT LITERATURE LANGUAGES			
Use + Care Installation Manual	EN, SP, FR	EN, SP, FR	EN, SP, FR

\* BL=Black; WH=White; SS=Stainless Steel (Two digit color code added to end of Model #)



- ITALIAN DESIGN allows for greater surface space and the flexibility to position large pots and pans vertically or horizontally on the cooktop. An aesthetic unique to Fulgor this design is one-of-a-kind.
- DUAL CROWN BURNER (IN ALL MODELS) is based on patented technology. Fulgor uses a dual-flame European style sealed burner to deliver one of the widest ranges of burner output available. Burners power start from 3,500 to 15,000 BTU/H.
- EUROPEAN SEALED BURNERS are designed with only two removable parts (Cap & Flame Spreader), keeping spills from entering the internal workings of the cooktop. Not only does this make the unit simpler to clean, but also more accessible for service. Also, the unit draws oxygen from above the cooktop rather than below, improving the safety of the unit.
- ENVIRONMENTALLY FRIENDLY Complies with RoHS standards. Meets European and Canadian standards higher than those in the US. Made with over 90% recyclable components.
- TOP MOUNT INJECTORS allow easy removal and replacement of fuel injectors and gas flame regulation from above without ejecting the housing from the counter or crawling under the cabinet to access.

# > STANDARD FEATURES

- > Electric Flame Ignition & Re-Ignition
- > Flame-out sensor
- > Simmer Plate
- > Small Pot Insert
- > Wok Ring
- > Heavy-Duty Cast Iron Grates
- 2 YEARS WARRANTY for all Fulgor Milano appliances. We offer the industry's best-in-class Warranty for all our appliances. Two years parts and labor.

LARGO SERIES GAS COOKTOP 42"



LARGO SERIES GAS COOKTOP 36"

LARGO SERIES GAS COOKTOP 36"



LARGO SERIES GAS COOKTOP 25"

LARGO SERIES GAS COOKTOP 24"





### **Fulgor LLC**

44900 Acacia Lane • Suite 106 Sterling, VA 20166 • USA Office Tel 703.466.0465 Toll Free Number 1.800.926.2032

These products are in certification stage and the pictures could be modified slightly in the future.

### LARGO SERIES

Offering the most advanced technology available and a unique, award-winning design, this flagship line is an unparalleled masterpiece on the market, adding a designer touch to any kitchen.

#### MODEL NUMBER //COLORS\*

400 SERIES MODEL # USA/CAN //COLORS*	COGB424I1CSS	COGB430F1CSS	COGB436F1CSS	COGB436G1CSS	COGB442I1CSS
SIZE	24"	30"	36"	36"	42"
Cooktop Type	Dual Fuel (NG or LP)				
Control type	Knobs - Frontal				
Design type	Largo	Largo	Largo	Largo	Largo
CONTROL FEATURES					
Heavy Cast Iron Grates	4	2	5	6	4
Number of Burners	4	5	5	6	4
Simmer Plate	•	•	٠	•	٠
Electric Ignition and Re-ignition	•	•	٠	•	•
Flame Out Sensing	•	•	٠	•	•
Duel Crown Burner	•	•	•	•	۰
Wok Ring	Optional	Optional	Optional	Optional	Optional
DIMENSIONS / WEIGHT (INCHES OR LBS)	TBD	ТВD	TBD	ТВD	TBD
Overall Dimensions - Width x Height x Depth	TBD	TBD	TBD	TBD	TBD
0 1					
Cutout Dimensions - Width (Min to Max)	TBD TBD	TBD	TBD	TBD	TBD
Cutout Dimensions - Height** (Min)		TBD	TBD	TBD	TBD
Cutout Dimensions - Depth (Min to Max)	TBD	TBD	TBD	TBD	TBD
Approximate Ship Weight	TBD	TBD	TBD	TBD	TBD
POWER / RATINGS					
Front Left Element	450 - 18000 BTU/h	450 - 18000 BTU/h	1300 - 6300 BTU/h	450 - 18000 BTU/h	450 - 18000 BTU/h
Front Right Element	1000 - 4000 BTU/h	1300 - 6300 BTU/h	1000 - 4000 BTU/h	1000 - 4000 BTU/h	1700 - 15000 BTU/h
Rear Left Element	1300 - 6300 BTU/h		1300 - 9000 BTU/h	1300 - 9000 BTU/h	
Rear Right Element	1700 - 12000 BTU/h	1300 - 9000 BTU/h	1700 - 15000 BTU/h	1700 - 15000 BTU/h	
Rear Middle Element		1700 - 12000 BTU/h		1000 - 4000 BTU/h	1300 - 9000 BTU/h
Front Middle Element		1000 - 4000 BTU/h	450 - 18000 BTU/h	1300 - 6300 BTU/h	1000 - 4000 BTU/h
Electrical Rating	120V, 60Hz				
Max Power	40300 (BTU/h) - 11800W	49300 (BTU/h) - 14440W	52300 (BTU/h) - 15320W	56300 (BTU/h) - 16500W	46000 (BTU/h) - 13475W
Cable	•	•	•	•	
PRODUCT LITERATURE LANGUAGES					

\* BL=Black; WH=White; SS=Stainless Steel (Two digit color code added to end of Model #)

- ITALIAN WING DESIGN allows for greater surface space and the flexibility to position large pots and pans diagonally on the cooktop. An aesthetic unique to Fulgor this design is one-of-a-kind.
- DUAL CROWN BURNER (36" MODELS ONLY) is based on patented technology. Fulgor uses a dual-flame European style sealed burner to deliver one of the widest ranges of burner output available. From 18,000 BTU/H for searing meat and locking in flavor, down to 450 BTU/H for soft simmering and melting butter or chocolate. Available on all 36" models.
- EUROPEAN SEALED BURNERS are designed with only two removable parts (Cap & Flame Spreader), keeping spills from entering the internal workings of the cooktop. Not only does this make the unit simpler to clean, but also more accessible for service. Also, the unit draws oxygen from above the cooktop rather than below, improving the safety of the unit.
- ENVIRONMENTALLY FRIENDLY Complies with RoHS standards. Meets European and Canadian standards higher than those in the US. Made with over 90% recyclable components.
- TOP MOUNT INJECTORS allow easy removal and replacement of fuel injectors and gas flame regulation from above without removing the housing from the counter or crawling under the cabinet to access.

# > STANDARD FEATURES

- > Electric Flame Ignition & Re-Ignition
- > Flame-out sensor
- > Simmer Plate
- > Small Pot Insert
- > Low Profile Housing
- > Heavy-Duty Cast Iron Grates

300 SERIES GAS COOKTOP 36"

300 SERIES GAS COOKTOP 30"

FULGOR

MILANO





500 SERIES AND LEONARDO SERIES ARE AVAILABLE WITH ACCESSORY KNOBS

2 YEARS WARRANTY for all Fulgor Milano appliances. We offer the industry's best-in-class Warranty for all our appliances. Two years parts and labor.





### **Fulgor LLC**

### LEONARDO (700 SERIES) and 500 SERIES

Flexibility, innovation and technology make this series an exciting and contemporary option for your kitchen desires. The design knobs provide the consumer with a new quality choice.

#### **300 SERIES**

As a standard-setting series with first-class function, this foundation of the Fulgor product line features European style and high-end technology made exclusively for the US and Canadian markets.

300 SERIES MODEL NUMBER //COLORS*	COGB330I1A//BL, WH, SS	COGB336F1A //BL, WH, SS			
SIZE	30"	36"			
Fuel Source	Dual Fuel (NG or LP)	Dual Fuel (NG or LP)			
L.P. Conversion Kit	0	0			
COOKTOP FEATURES					
Heavy-Duty Cast Iron Grate Segments	2	3			
Control Panel Location	Lateral Wing Design	Lateral Wing Design			
Кпор Туре	Leonardo Series//500 Series//300 Series	Leonardo Series//500 Series//300 Series			
Easy Cleaning	0	0			
Top Mount Injectors	•	0			
BURNER FEATURES					
Number of Gas Sealed Burners	4	5			
Safer European Three Piece True Sealed Burners	•	0			
Ignition & Re-Ignition Type	Automatic Electric	Automatic Electric			
Flame-Out Sensor	۹	0			
ACCESSORIES					
Simmer Plate	•	0			
Small Pot Insert	۹	0			
Wok Ring	Optional	Optional			
DIMENSIONS / WEIGHT (INCHES OR LBS)					
Overall Dimensions - Width x Height x Depth	30" x 3-1/8" x 21"	36" x 3-1/8" x 21"			
Cutout Dimensions - Width x Height^ x Depth (Min to Max)	(28-1/2" to 29") x 5-1/4" x (19" to 19-5/8")	(34-1/2" to 35") x 5-1/4" x (19" to 19-5/8")			
Approximate Ship Weight	18.5 Kg (41Lbs)	24.5 Kg (54 Lbs)			
POWER / RATINGS (Low-Hi Range – BTU/HR)					
Front Left Burner	1,700 - 15,000	1,000 - 4,000			
Front Right Burner	1,300 - 6,300	1,300 - 9,000			
Rear Left Burner	1,300 - 9,000	1,700 - 15,000			
Rear Right Burner	1,700 - 12,000	1,300 - 9,000			
Dual-Crown Center Burner		450 - 18,000			
60HZ, Single Phase 120 VAC 3 Wire, 0.1A	15 Amps Plug	•			
PRODUCT LITERATURE LANGUAGES					
Use & Care + Installation Manual	EN, SP, FR	EN, SP, FR			

\*BL=Black; WH=White; SS=Stainless Steel (Two digit color code added to end of Model #) ^Height cutout requirements only apply to installations with a drawer or other obstruction beneath the cooktop. 2-1/2" clearance is required beneath cooktop surface.

# ACCESSORIES FOR OVENS

### **TELESCOPIC RACKS**

#### FMTR327

Telescopic rack kit, "300" Series, 27", Stainless Steel/Chrome



#### FMTR330

Telescopic rack kit, "300" Series, 30", Stainless Steel/Chrome



#### FMTR530

Telescopic rack kit, "500" Series, 30", Stainless Steel/Chrome



### HANDLE KITS

### FMHK1

Handle kit, 80K, "500 Series" model 1, Aluminum, Design model



FMHK2 Handle kit, 80K, "500 Series" model 2, Stainless Steel/Chrome, Tekna model



FMHK3 Handle kit,80k, "500 Series" model 3, Aluminum/Chrome, Classic model



# ACCESSORIES FOR ELECTRIC COOKTOPS

#### KKEC536SS

5 Knob kit, "500" series, for 30" & 36", stainless steel



KKEC736SS 5 Knob kit, "700" series, for 30" & 36", stainless steel



# ACCESSORIES FOR GAS COOKTOPS

#### KKEC536SS

5 Knob kit, "500" series, for 30" & 36", stainless steel



KKEC736SS 5 Knob kit, "700" series, for 30" & 36", stainless steel





SPS330 Simmer plate



**SPI330** Small pot insert



WR736 Wok ring

### FULGOR OVEN AND COOKTOP ACCESSORIES



Accessories	<b>Commercial Code</b>	Technical Code	Bar Code	Size	Series	Color	Description
TELESCOPICK RACK (OVEN)	FMTR327	9FLKIT27GT	8016992200535	27"	300	SS/CHROME	TELESCOPIC RACK
	FMTR330	9FLKIT30GT	8016992200542	30"	300	SS/CHROME	TELESCOPIC RACK
	FMTR530	9FLKIT80GT	8016992200559	30"	500	SS/CHROME	TELESCOPIC RACK
HANDLE KITS (OVEN)	FMHK3	9FLKIT20614MG	8016992200580	80K	500	SS	"CLASSIC" MODEL
	FMHK2	9FLKIT20615MG	8016992200573	80K	500	SS	"TEKNA" MODEL
	FMHK1	9FLKIT20613MG	8016992200566	80K	500	SS	"DESIGN" MODEL
KNOB KIT (ELECTRIC COOKTOP)	KKEC536SS	9FLKIT8437MN	8016992200597	30" & 36"	500	SS	
	KKEC736SS	9FLKIT8019MN	8016992200603	30" & 36"	700	SS	
KNOB KIT (GAS COOKTOP)	KKGC536SS	9FLKIT8438MN	8016992200610	30" & 36"	500	SS	
	KKGC736SS	9FLKIT8018MN	8016992200627	30" & 36"	700		
SIMMER PLATE (GAS)	SPS330						INCLUDED
SMALL POT INSERT (GAS)	SPI330						
WOK RING (GAS)	WR736	9FLKIT10006WR	8016992200634	30" & 36"	ALL	N/A	Fulgor products (Largo not included)
Rear Left Element	5 1/2" (1,200)	6" (1,200)	6" (1,200)				
Rear Right Element	7" (1,800)	7" (1,800)	7" (1,800)				
KW Rating at 208 / 240 V, 60 HZ	4.6 / 6.1	5/6.7	7.1 / 9.4				
Amps at 208 / 240 V, 60 HZ	22 / 25.4	24.2 / 28	34 / 39.2				
Cable + Conduit	٠	٠	٠				
PRODUCT LITERATURE LANGUAGES							
Use + Care Installation Manual	EN, SP, FR	EN, SP, FR	EN, SP, FR				

\* BL=Black; WH=White; SS=Stainless Steel (Two digit color code added to end of Model #)



# Fulgor LLC

44900 Acacia Lane • Suite 106 Sterling, VA 20166 • USA office tel 571.439.5048 toll free number 1.800.926.2032 www.fulgor-milano.com