FRIGIDAIRE

affinity.

Front Load Dryers FASG7074N R/A/W



Optional SpaceWise® Pedestal Drawer Shown

Signature Features



DrySense™ Technology Dries your clothes more precisely, reducing wrinkles.



Ready Steam[™] "Add Steam" option removes wrinkles and refreshes clothes.



Large Dryer Capacity Finish more laundry in less time with our 7.0 Cu.Ft. dryer capacity.



Fastest Full Load Dry¹ Dry a full load in just 25 minutes.



15 Dry Cycles 7.0 Cu. Ft. D.O.E. Gas

Product Dimensions

Height	36″
Width	27″
Depth	30-5/16″

More Easy To Use Features

Energy Saver Option

Use 35% less energy with energy-saver options.²

One-Touch[™] Wrinkle Release

This option features Wrinkle Release Technology that finishes by tumbling without heat, preventing wrinkles, so your clothes look great every time.

Multiple Settings

Features cycles to meet all of your drying needs from Wrinkle Release and Shrink Guard to Line Dry and an Energy Saver Option that saves even more energy.

Specialty Cycles

Features cycles to dry items beyond your clothing like stuffed animals and pet beds.

TimeWise® Technology

With TimeWise® Technology, wash time equals dry time — so you don't wait for clothes to dry.

No-Wash Sanitize Cycle

A convenient option to quickly sanitize or refresh items without washing. Perfect for delicate items or children's plush toys.

Allergen Cycle

Uses high heat to reduce allergens in clothes.

Express-Select[®] Controls

Easily select options and cycles with the touch of a button.

NSF® International Certification



Available in:



¹Based on AHAM standard for 8 lb. load for various load compositions/Quick Cycle selected. ²Based on a 3 lb. delicate AHAM load as compared to not using Energy Saver Option for the same model.

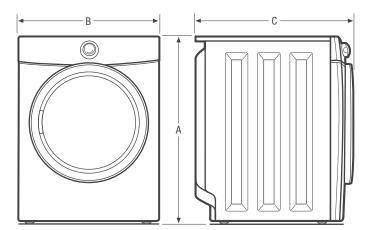
FRIGIDAIRE

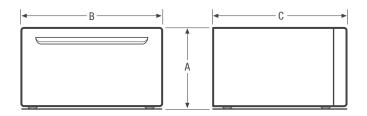
affinity.

Frature	
Features	
Total Capacity D.O.E. (Cu.Ft.)	7.0
Controls	Express-Select®
Dryer Drum Interior	Stainless Steel
Interior Light	Yes
Door Trim	Chrome
Ready Steam™	Option
DrySense™ Technology	Yes
Wrinkle Release Technology	Yes
TimeWise [®] Technology	Yes
Moisture Sensor	Yes
Time Remaining Indicator	Yes
Cycle Status Lights	Yes
Cycle Signal	Chime
Cycle Signal "On/Off"	Yes
Cycle Signal Volume Control	
Control Lock	Yes
Start/Pause/Cancel Buttons	Yes
Energy Saver Option	Yes
Delay Start	1 to 12 Hours
Tumble Speed (RPM)	50
Reversible Door	Yes
Lint Screen	Yes
Sound Package	SilentDesign™
Adjustable Leveling Legs	Yes
Cycles	
Dry Cycles	15
Specialty Cycles	6
Options	
•	5
Temperature Selections	
Dryness Level Selections	5
Timed Dry	30, 60, 75, 90
Optional Accessories	
Dryer Stacking Kit	PN# STACKIT4X
15" Frigidaire Affinity® Pedestal Drawers	
Classic Red (R)	PN# CFPWD15R
Classic Silver (A)	PN#CFPWD15A
Classic White (W)	PN#CFPWD15W
Mobile Home Installation Kit	PN#137067200
LP Gas Conversion Kit	PN# PCK4200
Drying Rack	PN#137067300
Certifications	
NSF* Certified Sanitize	Yes
Specifications	
	6.4
Maximum Exhaust Duct Length ¹ (Ft.)	64
Gas Connection	Left Bottom Rear
Power Cord Location	Right Bottom Rear
Voltage Rating	120V/60Hz/15A
Connected Load (kW Rating)@ 120 Volts ²	
Amps @ 120 Volts	7
Heating Element (BTU/HR)	20,000
Shipping Weight (Approx.)	140 Lbs.

⁷Rigid metal duct preferred, semi-rigid optional and allow deductions for elbows and vents. Refer to Installation Guide on web for additional information. ²For use on adequately wired 120V, dedicated circuit having 2-wire service with a separate ground wire. Appliance must be grounded for safe operation. Front Load Dryers

FASG7074N R/A/W 7.0 Cu. Ft. D.O.E. Gas





NOTE: For planning purposes only. Always consult local and national electric, gas and plumbing codes. Refer to Product Installation Guide on the web at frigidaire.com for detailed instructions.



Product Dimensions	
A-Height (Single)	36″
Height (Stacked)	71-1/2"
B-Width	27"
C-Depth	30-5/16″
Depth with Door Open 90°	51-7/16″
Pedestal Dimensions	
A - Height	15-1/4"
B-Width	27"
C-Depth	26-1/2"
Depth with Drawer Fully Extended	42-1/2"

Accessories information available on the web at **frigidaire.com**

FRIGIDAIRE

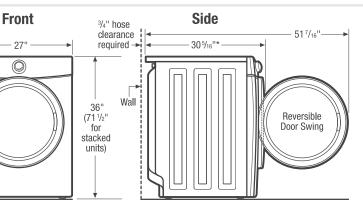
USA • 10200 David Taylor Drive • Charlotte, NC 28262 • 1-800-FRIGIDAIRE • frigidaire.com CANADA • 5855 Terry Fox Way • Mississauga, ON L5V 3E4 • 1-800-265-8352 • frigidaire.ca

FRIGIDAIRE

affinity.

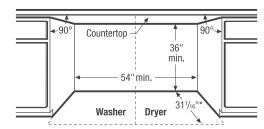
Front Load Dryers

FASG7074N R/A/W 7.0 Cu. Ft. D.O.E. Gas



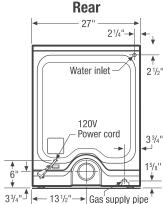
Built-In Installations

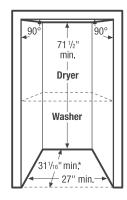
For built-in installations, 3/4" steam hose clearance required at back of dryer, NO minimum clearance required around sides of units. For closet installation, allow 1" clearance between fronts of units and door. Location of plumbing, exhaust and utility hokups MUST be considered in built-in installations. For additional installation details, refer to Product Installation Guides on web,



Side-by-Side Units in Under-Counter Installation Can be installed with standard countertop and/or cabinetry.

* To achieve minimal installation depth dimensions, dryer MUST be vented straight back. For installation with guick-turn 90° elbow, refer to Product Installation Guide on web for approximate clearances incurred with multi-directional exhausting options in freestanding, pedestal-mounted, or stacked installation





Stacked Units in Recessed or Closet Installation For detailed stacked installation, refer to instructions included with Stacking

Kit or on web, Note: Stacked installation requires modified utility hookup locations for dryer. For details, refer to Product Installation Guide on web.

on web. Front Load Dryer Specifications

Product Shipping Weight (approx.) – 140 Lbs.

27

261/2

Overall depth of

Installation

pedestal with drawer fully extended - 421/2

15" Pedestal Drawer

Elevates dryer height to 51 1/4". For detailed pedestal installation,

refer to instructions included with pedestal or on web.

requires modified utility hookup locations. For details, refer to

Note: Pedestal Installation

Product Installation Guide

15"

15 1/4'

- An electrical supply with grounded three-prong receptacle is required. The power supply circuit must be installed in accordance with current edition of National Electrical Code (ANSI/NFPA 70) and local codes & ordinances. (Do not use same circuit as washer.)
- Voltage Rating 120V/60 Hz/15 Amps • Amps @ 120 Volts = 7 Amps
- Connected Load (kW Rating) @ 120 Volts = 0.75 kW
- Equipped with 120V 3-wire power supply cord, approx. 60" long.
- Always consult local and national electric, gas & plumbing codes.
- Can be installed alone, with or without optional 15" Pedestal Drawer, or stacked above matching Frigidaire® Affinity Washer, which requires installation of optional Dryer Stacking Kit. (For installation details, refer to instructions included with optional pedestal or stacking kit or on web.)
- · Can be built in with matching Frigidaire® Affinity Washer in undercounter, recessed or closet installation. (Refer to Built-In Installations on this page for cutout dimensions. For additional installation details, refer to Product Installation Guide on web.)
- Closet installation requires vented door with 2 unobstructed louvered openings, minimum 60 sq.in. each, located 3" from top and bottom of door. Full-length 120 sq.in. opening also acceptable. Allow additional clearance between fronts of units and closed door
- Do NOT install in area exposed to dripping water or outdoor weather conditions; where gasoline or other flammables are kept or stored; or where dryer comes in contact with curtains, drapes or anything that will obstruct flow of combustion and ventilation air.
- For garage installation, dryer MUST be located minimum 18" above floor.
- Floor MUST be solid with 1" maximum slope. Do NOT install on carpeted surface.

- Dryer MUST exhaust to outside of building, NOT into any concealed space
- Exhaust installation requires minimum 4"-diameter rigid or semi-rigid metal duct with approved, unobstructed vent hood having swing-out damper(s). If installing rigid metal duct (preferred), do not exceed MAXIMUM venting run length of 64 ft., allow deductions for elbows and vents. If installing semi-rigid metal duct, do not exceed MAXIMUM venting run length of 8 ft., always allow deductions for elbows and vents (Refer to Product Installation Guide on web for additional information). Do NOT use flexible plastic or metal foil duct and use shortest run possible.
- Gas supply line should be 1/2" pipe and MUST have individual shutoff valve.
- Leveling legs supplied to level dryer properly and reduce excessive noise and vibration.
- Water inlet hose for steam setting connects to cold water supply with "Y" connector and requires 3/4" clearance between back of unit and wall

Note: For planning purposes only. Refer to Product Installation Guide on the web at frigidaire.com for detailed instructions.

Optional Accessories

- Dryer Stacking Kit (PN# STACKIT4X).
- 15" Classic Red Pedestal Drawer (PN# CFPWD15R).
- 15" Classic Silver Pedestal Drawer (PN# CFPWD15A).
- 15" Classic White Pedestal Drawer (PN# CFPWD15W).
- Mobile Home Installation Kit (PN# 137067200).
- LP Gas Conversion Kit (PN # PCK4200).
- Drying Rack (PN# 137067300).



FRIGIDAIRE

USA • 10200 David Taylor Drive • Charlotte, NC 28262 • 1-800-FRIGIDAIRE • frigidaire.com CANADA • 5855 Terry Fox Way • Mississauga, ON L5V 3E4 • 1-800-265-8352 • frigidaire.ca

FASG7074N 09/13

Specifications subject to change